

New recommendations									
Date	Scrip	I-Direct Code	Action	Initiation Range	Target	Stoploss	Duration		
22-Jan-25	Nifty	Nifty	Sell	23340-23375	23310/23251.0	23411.00	Intraday		
22-Jan-25	Reliance Industries	RELIND	Buy	1277-1279	1292	1272.00	Intraday		
22-Jan-25	DLF	DLFLIM	Sell	743-744	736	747.30	Intraday		

Intraday Index recommendations are for current month futures. Remaining all recommendations are in cash segment

Gladiator S	tocks
Scrip Name	Action
Titan	Buy
HAL	Buy
JK Cement	Buy
Duration: 3 Months	

Click here to know more...

January 22, 2025

Copen Recommendations For Instant stock ideas: SUBSCRIBE to mobile notification on ICICIdirect Mobile app...

Research Analysts

Dharmesh Shah dharmesh.shah@icicisecurities.com Pratik Raja pratik.raja@icicisecurities.com Ninad Tamhanekar, CMT ninad.tamhanekar@icicisecurities.com Sachin Sarvade sachin.sarvade@icicisecurities.com

Vinayak Parmar vinayak.parmar@icicisecurities.com



Technical Outlook

Day that was...

Equity benchmarks faced heightened volatility after Trump's inauguration event, and ended on a negative note. The Nifty shredded 320 points to settle at 23,025. The broader market underperformed the benchmark, with an A/D ratio of 1:3. Sectorally, all the sectors closed in red, where Realty, Consumer Durable, and PSU Bank were the most laggards.

Technical Outlook:

• The Index witnessed a gap-up opening (23,344–23,421) and witnessed roller coaster movement where index oscillated by 1400 points. In the process, it formed a sizable red candle which engulfed last 6 trading sessions price action signaling bear in action. Key point to highlight is that Nifty faced a stiff resistance near last week's high of 23390 levels and witnessed a selling pressure resulting in a close at the lowest levels since June 7, 2024 for the first time with INDIA VIX close above 17 levels for the first time since 6th August 2024 signaling more volatile sessions ahead.

• The lack of follow through strength above 23300 would indicate prolonged corrective bias, contrary to our expectation. Therefore, only a decisive close along with sustainability for couple of sessions would result into extended pull back above 24200 levels. Failure to do so would lead to extended correction wherein strong support is placed at 22500. Going head, we believe anxiety around Trump policies would settle down in next couple of sessions which would fuel momentum in equities.

• On the structural front past four months 12% decline hauled weekly/monthly stochastic oscillator in oversold territory (placed at 7/14 respectively), and we witnessed positive divergence in RSI on daily time frame, indicating impending pullback and this to materialize index need to close above 23300 decisively with sustainability for couple of days.

• Several heavyweight companies are coming out with the Q3FY25 earnings in coming sessions. Better than expected earnings would boost the market sentiment. On the downside, critical support is placed at 22,500 which aligns with the implied target of the recent consolidation breakdown (24,200–23,300) and coincides with the 50% retracement of the October 2023 to September 2024 rally (18,838–26,277).

• The broader market underperformed the benchmark index, with the Nifty Midcap and Small Cap indices bear engulfed last three day of price action, and retraced around 50% of the previous up move signaling prolonged consolidation. We believe the index is undergoing secondary correction in a bull market which we have observed on 3 occasions since Covid lows, where price-wise average correction has been to the tune of 17% while time-wise such correction not lasted for 4-5 months. In current scenario with 15% already in place. Thereby, we expect index to maintain the same rhythm and stage a bounce.

Source: Bloomberg, Spider, ICICI Direct Research January 22, 2025



Domestic Indice	s		
Indices	Close	1 Day Chg	% Chg
SENSEX Index	75975.90	-1097.54	-1.42
NIFTY Index	23024.65	-320.10	-1.37
Nifty Futures	23103.20	-297.00	-1.27
BSE500 Index	33724.44	-554.63	-1.62
Midcap Index	53834.95	-1271.25	-2.31
Small cap Index	17456.50	-408.15	-2.28
GIFT Nifty	23171.00	67.80	0.30

Nifty Technical Picture(Spot levels)

	Intraday	Short term
Trend	\leftrightarrow	Ļ
Support	23000-22950	22500
Resistance	23150-23200	24200
20 day EMA		23518
200 day		23662
EMA		20002

Nift	v Future	Intrad	ay F	leco.
	,			

Action	Sell on rally
Price Range	23340-23375
Target	23310/23251.0
Stoploss	23411.00

Sectors in focus (Intraday) :

Positive: BFSI, PSU, Metal and Auto

0



Technical Outlook

Day that was:

The Bank Nifty pared Monday's gains and settled the session on a negative note tracking selloff in index heavy weights. The index settled Tuesday's session at 48570, down 1.58%. The PSU Bank index correspondingly faced pressure amid selloff in benchmark and tumbled 1.73% for the day

Technical Outlook:

- The index trimmed initial gains and gradually inched southward as intraday pullbacks were short lived. As a result, daily price action formed a bear candle that engulfed Monday's bull candle, indicating lack of follow through strength. In the process, the index witnessed roller coaster ride where it oscillated by 2955 points indicating elevated volatility.
- Going ahead, the index needs to sustain above the mark of 49800 (on a closing basis for next couple of sessions) which is the previous breakdown area, coinciding with 52-week EMA which will open the gates for extended pullback. On the other hand, failure to do so will result into prolongation of ongoing corrective bias where the next support is placed at 46800 being 80% retracement of previous up-move(46077-54467).
- The key point to highlight is that, the Bank Nifty is trading at lower band of multi year rising channel amid oversold conditions as the weekly stochastic oscillator is placed at 10, indicating impending pullback. In the process, volatility is likely to continue amid ongoing result season where several Banking heavyweights are coming out with their Q3FY25 earnings in the coming trading sessions.
- In tandem with the benchmark index, PSU bank index faced rejection of the falling trendline and engulfed the previous day candle. This formation indicates a pause to the ongoing pullback where couple of days breather cannot be ruled out. Going ahead, a decisive close above the falling trendline placed around 6500 will fuel the next leg of up move, while on the downside the 6000 mark, which is 80% retracement of the recent up-move (5866-6480) will provide immediate support.

Source: Bloomberg, Spider, ICICI Direct Research

52000 50000 48623. 46000 Support @ 46800 44000 42000 52-week EMA 40000 38000 36000 Source : www.SpiderSoftwareIndia.Com Stoch(5,3,S,3) Weekly Stochastic is in oversold zone, indicating impending pullback 80.00 60.00 40.00 20.00 Wkl 22:AO ND 23 JMAM JJAS O N D 24 JMAM JJAS O N D 25 J ICICI Securities Ltd. | Retail Equity Research

Close

IRIS

54000

Weekly Bar Chart

High

Low

49543.15 48430.95 48570.90

Open

49532.00

BankNifty			
Indices	Close	Change	Change%
BankNifty	48570.90	-779.90	-1.58

BankNifty Technical Picture (Spot levels Intraday Short term Trend ↓

		· · · · · · · · · · · · · · · · · · ·
Support	48240-48000	46800
Resistance	48950-49200	51600
20 day EMA		49807
200 day		50340
EMA		50540

Bank Nifty Future Intraday Reco.

Action	Buy on dips
Price Range	48350-48400
Target	48700
Stoploss	48200

Reliance Industries (RELIND)

Duration: Intraday

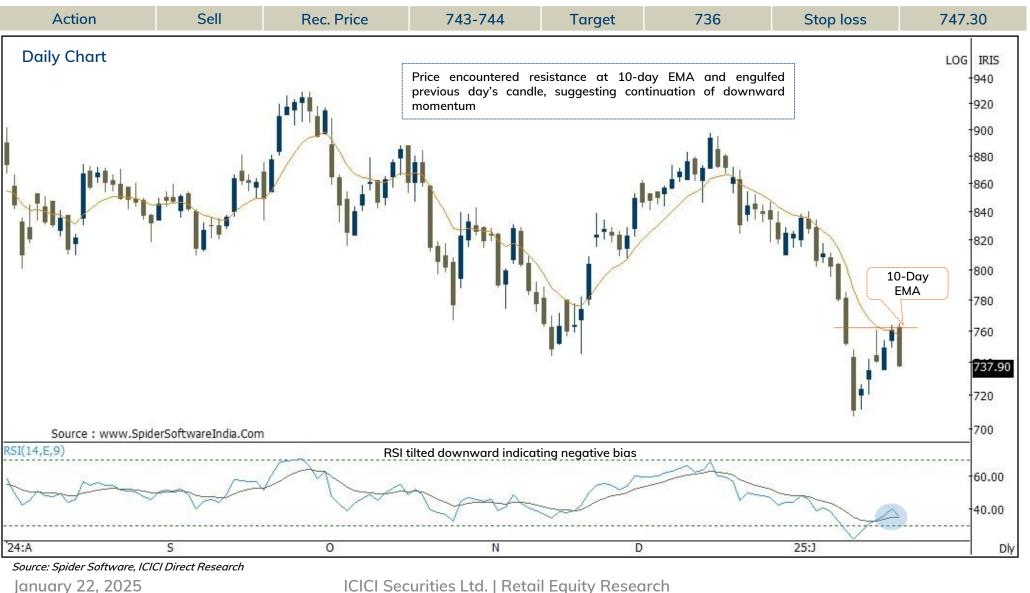




DLF (DLFLIM)

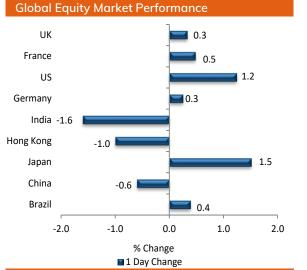
Duration: Intraday



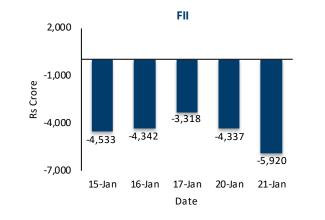


Market Activity Report

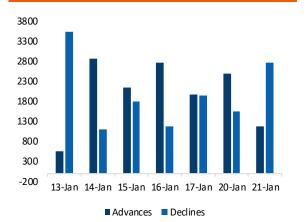




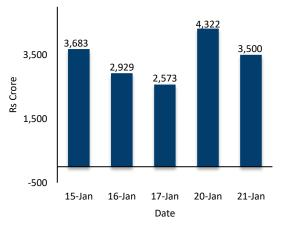
Fund Flow activity of last 5 session(Provisional data)



Advance Decline







Source: Bloomberg, Investing, BSE,NSE,ICICI Direct Research January 22, 2025



Scrip Name	Trend	Close	S1	S2	S3	R1	R2	R3
NIFTY 50	Neutral	23024.65	22860	22694	22410	23309	23592	23759
S&P BSE SENSEX INDEX	Neutral	75838.36	75209	74578	73513	76904	77968	78600
NIFTY BANK	Negative	48570.9	48153	47736	47041	49265	49960	50377
NIFTY 50 FUTURES	Neutral	23105.1	22951	22797	22542	23360	23615	23769
NIFTY BANK FUTURES	Negative	48766.05	48348	47930	47254	49442	50118	50536
AARTI INDUS LTD	Positive	453.05	448	441	432	464	473	480
ABB INDIA LTD	Negative	6281.2	6182	6083	5903	6461	6641	6739
ABBOTT INDIA LTD	Positive	27630	27436	27241	26889	27983	28335	28530
ABCAPITAL	Negative	174.36	173	171	168	178	181	183
ACC LTD	Positive	2022.95	2001	1979	1948	2054	2085	2108
ADANI ENERGY	Neutral	813.35	801	791	778	825	837	848
ADANI ENTERPRISE	Negative	2384.3	2358	2332	2290	2426	2468	2494
ADANI GREEN	Negative	1045.7	1032	1019	1000	1064	1083	1097
ADANI PORTS AND	Negative	1106.2	1088	1071	1038	1138	1171	1188
ADITYA BIRLA FAS	Positive	277.15	273	270	264	282	288	291
ALKEM LABORATORI	Neutral	5182.55	5125	5066	4979	5271	5358	5417
AMBUJA CEMENTS	Positive	531.75	525	519	507	543	555	562
ANGELONE	Neutral	2525.3	2477	2427	2372	2582	2637	2687
APLAPOLLO	Positive	1584.2	1555	1526	1482	1628	1672	1700
APOLLO HOSPITALS	Positive	6919.15	6833	6747	6656	7010	7101	7187
APOLLO TYRES LTD	Neutral	447.6	444	439	432	456	463	468
ASHOK LEYLAND	Neutral	204.76	203	200	196	210	214	217
ASIAN PAINTS LTD	Positive	2260.35	2239	2217	2179	2299	2337	2359
ASTRAL LTD	Negative	1464.6	1443	1423	1396	1491	1519	1539
ATGL	Negative	666.3	661	656	647	676	685	690
ATUL LTD	Positive	6726.4	6669	6611	6519	6818	6911	6968
AU SMALL FINANCE	Positive	606.7	599	591	585	613	619	627
AUROBINDO PHARMA	Positive	1187	1174	1162	1139	1209	1232	1244
AXIS BANK LTD	Neutral	970.2	958	945	926	989	1007	1020
BAJAJ AUTO LTD	Negative	8468.55	8383	8299	8187	8580	8693	8777
BAJAJ FINANCE LT	Positive	7291.65	7217	7144	7010	7424	7558	7632

Source: Bloomberg, ICICI Direct Research January 22, 2025



BAJAJ FINSERV LT Positive 1717 1701 1686 1661 1741 1766 1781 BALCH Positive 507.5 501 496 490 512 518 524 BALKRISNA INDS Neutral 150.28 148 147 145 152 155 156 BANDHAN BANK LTD Neutral 150.28 128 122 223 223 237 237 BANKINDIA Positive 1292.5 1281 1269 123 1309 1325 1339 BATA INDIA LTD Negative 279 275 272 266 284 290 292 BHARAT FORGE CO Negative 280.2 277 273 268 286 291 225 BHARAT FORGE CO Negative 280.2 277 273 268 286 291 295 BHARAT FORGE CO Neutral 1626.15 1611 1598 1575 1648 1670 1684	Scrip Name	Trend	Close	S1	S2	S3	R1	R2	R3
BALKRISHNA INDS Neutral 2681.6 2624 2567 2467 2781 2881 2938 BANDHAN BANK LTD Neutral 150.28 148 147 145 152 155 156 BANK OF BARODA Negative 229.1 227 225 222 232 235 237 BANK INDIA Positive 100.06 100 99 97 102 103 104 BATA INDIA LTD Negative 1292.5 1281 1269 1253 1309 1325 1337 BERGER PAINTS Positive 475.2 469 463 458 480 485 491 BHARAT FELCTRON Negative 279 275 272 266 284 290 225 BHARAT FETROL Positive 209.55 206 203 196 215 221 225 BHARAT PETROL Positive 390.55 385 380 370 401 410 4168	BAJAJ FINSERV LT	Positive	1717	1701	1686	1661	1741	1766	1781
BANDHAN BANK LTD Neutral 150.28 148 147 145 152 155 156 BANK OF BARODA Negative 229.61 227 225 222 232 235 237 BANKINDIA Positive 100.6 100 99 97 102 103 104 BATA INDIA LTD Negative 1292.5 1281 1269 1253 1309 1325 1337 BERGER PAINTS Positive 475.2 469 463 458 480 485 491 BHARAT FORGE CO Negative 279 275 272 266 284 290 292 BHARAT FERCO Negative 280.2 277 273 268 266 291 295 BHART IAIRTEL Neutral 1626.15 1611 1598 1575 1648 1670 1684 BICASOFT LTD Negative 390.55 385 380 370 4011 410 416 428	BALCHI	Positive	507.5	501	496	490	512	518	524
BANK OF BARODA Negrtive 229.61 227 225 222 232 235 237 BANKINDIA Positive 100.06 100 99 97 102 103 104 BATA INDIA LTD Negative 1292.5 1281 1269 1253 1309 1325 1337 BERGER PAINTS Positive 475.2 469 463 458 440 485 491 BHARAT FLECTRON Negative 279 275 272 266 284 290 292 BHARAT FLECCO Negative 209.55 206 203 196 215 221 225 BHART HALYYELE Positive 280.2 277 273 268 286 291 295 BHART IAIRTEL Neutral 1626.15 1611 1598 1575 1648 1670 1684 BICON LTD Negative 305.5 385 380 370 401 410 416	BALKRISHNA INDS	Neutral	2681.6	2624	2567	2467	2781	2881	2938
BANKINDIA Positive 100.06 100 99 97 102 103 104 BATA INDIA LTD Negative 1292.5 1281 1269 1253 1309 1325 1337 BERGER PAINTS Positive 475.2 469 463 458 480 485 491 BHARAT ELECTRON Negative 279 275 272 266 284 290 2925 BHARAT FORGE CO Negative 1201.65 1190 1177 1155 1224 1247 1259 BHARAT PETROL Positive 209.55 206 203 196 215 221 225 BHARAT PETROL Positive 280.2 277 273 268 286 291 295 BHARAT NITEL Neutral 1626.15 1611 1598 1575 1648 1670 1684 BICON LTD Negative 390.52 380 370 401 410 416 B	BANDHAN BANK LTD	Neutral	150.28	148	147	145	152	155	156
BATA INDIA LTDNegative1292.5128112691253130913251337BERGER PAINTSPositive475.2469463458480485491BHARAT ELECTRONNegative279275272266284290292BHARAT FORGE CONegative1201.651190117711155122412471259BHARAT HEAVY ELEPositive209.55206203196215221225BHARAT PETROLPositive280.2277273268286291295BHART PETROLPositive280.2277273268286291295BHART IAIRTELNeutral1626.15161115981575164816701684BIOCON LTDNegative390.55385380370401410416BSENeutral5789.9568455795416595261156220BIRLASOFT LTDNeutral524.5517509493553561BOSCH LTDPositive302.502980029230312703192032290BRITANNIA INDSNeutral4903.85485448054760494849935042CAMSNeutral691.8682673659706721729CANARA BANKNeutral192.7514981461158216361666CESCPositive	BANK OF BARODA	Negative	229.61	227	225	222	232	235	237
BERGER PAINTS Positive 475.2 469 463 458 480 485 491 BHARAT ELECTRON Negative 279 275 272 266 284 290 292 BHARAT FORGE CO Negative 1201.65 1190 1177 1155 1224 1247 1259 BHARAT FERCO Negative 209.55 206 203 196 215 221 225 BHARAT PETROL Positive 280.2 277 273 268 286 291 295 BHART IAIRTEL Neutral 1626.15 1611 1598 1575 1648 1670 1684 BIOCON LTD Negative 390.55 385 380 370 401 410 416 BSE Neutral 5789.9 5684 5579 5416 5952 6115 6220 BRITANNA INDS Neutral 4903.85 4854 4805 4760 4948 4993 5042	BANKINDIA	Positive	100.06	100	99	97	102	103	104
BHARAT ELECTRONNegative279275272266284290292BHARAT FORGE CONegative1201.65119011771155122412471259BHARAT FORGE CONegative209.55206203196215221225BHARAT PETROLPositive280.2277273268286291295BHARAT PETROLNeutral1626.15161115981575164816701684BIOCON LTDNegative390.55385380370401410416BSENeutral5789.9568455795416595261156220BIRLASOFT LTDNeutral525.45517509495539553561BOSCH LTDPositive30620302502988029230312703192032290BRITANNIA INDSNeutral4903.85485448054760494849935042CAMSNegative4248.05414640433856443646234726CANFIN HOMESNeutral691.8682673659706721729CANARA BANKNeutral1527.55149814681414158216361666CESCPositive147.471451421371531581611CHOLAMANDALAM INNegative1240.5122912181197126012801291 <td>BATA INDIA LTD</td> <td>Negative</td> <td>1292.5</td> <td>1281</td> <td>1269</td> <td>1253</td> <td>1309</td> <td>1325</td> <td>1337</td>	BATA INDIA LTD	Negative	1292.5	1281	1269	1253	1309	1325	1337
BHARAT FORGE CO Negative 1201.65 1190 1177 1155 1224 1247 1259 BHARAT HEAVY ELE Positive 209.55 206 203 196 215 221 225 BHARAT PETROL Positive 280.2 277 273 268 286 291 295 BHARAT PETROL Neutral 1626.15 1611 1598 1575 1648 1670 1684 BIOCON LTD Negative 390.55 385 380 370 401 410 416 BIOCON LTD Neutral 525.45 517 509 495 539 553 561 BSE Neutral 525.45 517 509 495 539 563 562 BOSCH LTD Positive 30620 30250 29880 29230 31270 31920 32290 BRITANNA INDS Neutral 4903.85 4854 4805 4760 4948 4993 5042 <td>BERGER PAINTS</td> <td>Positive</td> <td>475.2</td> <td>469</td> <td>463</td> <td>458</td> <td>480</td> <td>485</td> <td>491</td>	BERGER PAINTS	Positive	475.2	469	463	458	480	485	491
BHARAT HEAVY ELEPositive209.55206203196215221225BHARAT PETROLPositive280.2277273268286291295BHARTI AIRTELNeutral1626.15161115981575164816701684BIOCON LTDNegative390.55385380370401410416BSENeutral5789.9568455795416595261156220BIRLASOFT LTDNeutral525.45517509495539553561BOSCH LTDPositive3062030250298029230312703192032290BRITANNA INDSNeutral4903.85485448054760494849935042CAMSNegative4248.05414640433856443646234726CAN FIN HOMESNeutral691.8682673659706721729CANARA BANKNeutral1527.55149814681414158216361666CESCPositive147.47145142137153158161CHOLMANDALAM INNegative1224.5122912181197126012201218CHOLMANDALAM INNegative172.77172171169177179COAL INDIA LTDNeutral1428141313991373145314791493C	BHARAT ELECTRON	Negative	279	275	272	266	284	290	292
BHARAT PETROLPositive280.2277273268286291295BHARTI AIRTELNeutral1626.15161115981575164816701684BIOCON LTDNegative390.55385380370401410416BSENeutral5789.9568455795416595261156220BIRLASOFT LTDNeutral525.45517509495539553561BOSCH LTDPositive30620302502988029230312703192032290BRITANNIA INDSNeutral4903.85485448054760494849935042CAMSNegative4248.05414640433856443646234726CANSNegative691.8682673659706721729CANARA BANKNeutral99.47989796101103103CDSLNeutral1527.55149814681414158216361666CESCPositive147.47145142137153158161CGPOWERNeutral658.05647636618676694705CHAMBAL FERTILISPositive1220.5122912181197126012801291CIPLA LTDNeutral1428141313991373145314791493CITY UNION BANKP	BHARAT FORGE CO	Negative	1201.65	1190	1177	1155	1224	1247	1259
BHARTI AIRTELNeutral1626.15161115981575164816701684BIOCON LTDNegative390.55385380370401410416BSENeutral578.9568455795416595261156220BIRLASOFT LTDNeutral525.45517509495539553561BOSCH LTDPositive30620302502980029230312703192032290BRITANNIA INDSNeutral4903.85485448054760494849935042CAMSNegative4248.05414640433856443646234726CAN FIN HOMESNeutral691.8682673659706721729CANARA BANKNeutral99.47989796101103103CDSLNeutral1527.55149814681414158216361666CESCPositive147.471451421371531581616CGPOWERNeutral658.05647636618676694705CHAMBAL FERTILLSPositive1240.5122912181197126012801291CIPLA LTDNeutral1428141313991373145314791493CITY UNION BANKPositive172.77172171169176177179COAL INDIA LTD	BHARAT HEAVY ELE	Positive	209.55	206	203	196	215	221	225
BIOCON LTDNegative390.55385380370401410416BSENeutral5789.9568455795416595261156220BIRLASOFT LTDNeutral525.45517509495539553561BOSCH LTDPositive30620302502988029230312703192032290BRITANNIA INDSNeutral4903.85485448054760494849935042CAMSNegative4248.05414640433856443646234726CAN FIN HOMESNeutral691.8682673659706721729CANARA BANKNeutral99.47989796101103103CDSLNeutral1527.55149814681414158216361666CESCPositive147.47145142137153158161CGPOWERNeutral658.05647636618676694705CHAMBAL FERTILISPositive1240.5122912181197126012801291CIPLA LTDNeutral1428141313991373145314791493CITY UNION BANKPositive172.77172171169176177179COAL INDIA LTDNegative381.55378375370387393396COFORGE LTD <td< td=""><td>BHARAT PETROL</td><td>Positive</td><td>280.2</td><td>277</td><td>273</td><td>268</td><td>286</td><td>291</td><td>295</td></td<>	BHARAT PETROL	Positive	280.2	277	273	268	286	291	295
BSENeutral5789.9568455795416595261156220BIRLASOFT LTDNeutral525.45517509495539553561BOSCH LTDPositive30620302502988029230312703192032290BRITANNIA INDSNeutral4903.85485448054760494849935042CAMSNegative4248.05414640433856443646234726CANSNeutral691.8682673659706721729CANARA BANKNeutral99.47989796101103103CDSLNeutral1527.55149814681414158216361666CESCPositive147.47145142137153158161CGPOWERNeutral658.05647636618676694705CHAMBAL FERTILISPositive492.95487482473501510515CHOLAMANDALAM INNegative1240.5122912181197126012801291CIPLA LTDNeutral1428141313991373145314791493CITY UNION BANKPositive172.77172171169176177179COAL INDIA LTDNegative381.553783753703873933966COFORGE LTDP	BHARTI AIRTEL	Neutral	1626.15	1611	1598	1575	1648	1670	1684
BIRLASOFT LTDNeutral525.45517509495539553561BOSCH LTDPositive30620302502988029230312703192032290BRITANNIA INDSNeutral4903.85485448054760494849935042CAMSNegative4248.05414640433856443646234726CANSNeutral691.8682673659706721729CANARA BANKNeutral99.47989796101103103CDSLNeutral1527.55149814681414158216361666CESCPositive147.47145142137153158161CHAMBAL FERTILISPositive492.95487482473501510515CHOLAMANDALAM INNegative12240.5122912181197126012801291CIPLA LTDNeutral1428141313991373145314791493CITY UNION BANKPositive172.77172171169176177179COAL INDIA LTDNegative381.553783753703873933967	BIOCON LTD	Negative	390.55	385	380	370	401	410	416
BOSCH LTDPositive30620302502988029230312703192032290BRITANNIA INDSNeutral4903.85485448054760494849935042CAMSNegative4248.05414640433856443646234726CANS IN HOMESNeutral691.8682673659706721729CANARA BANKNeutral99.47989796101103103CDSLNeutral1527.55149814621414158216361666CESCPositive147.471451421371531581616CGPOWERNeutral658.05647636618676694705CHAMBAL FERTILISPositive492.95487482473501510515CHOLAMANDALAM INNegative1240.5122912181197126012801291CIPLA LTDNeutral1428141313991373145314791493CITY UNION BANKPositive172.77172171169176177179COAL INDIA LTDNegative381.553783753703873933967	BSE	Neutral	5789.9	5684	5579	5416	5952	6115	6220
BRITANNIA INDSNeutral4903.85485448054760494849935042CAMSNegative4248.05414640433856443646234726CAN FIN HOMESNeutral691.8682673659706721729CANARA BANKNeutral99.47989796101103103CDSLNeutral1527.55149814681414158216361666CESCPositive147.47145142137153158161CGPOWERNeutral658.05647636618676694705CHAMBAL FERTILISPositive492.95487482473501510515CHOLAMANDALAM INNegative1240.5122912181197126012801291CIPLA LTDNeutral1428141313991373145314791493CITY UNION BANKPositive172.77172171169176177179COAL INDIA LTDNegative381.55378375370387393396COFORGE LTDPositive8261.1809179217601858289039072	BIRLASOFT LTD	Neutral	525.45	517	509	495	539	553	561
CAMSNegative4248.05414640433856443646234726CAN FIN HOMESNeutral691.8682673659706721729CANARA BANKNeutral99.47989796101103103CDSLNeutral1527.55149814681414158216361666CESCPositive147.47145142137153158161CGPOWERNeutral658.05647636618676694705CHAMBAL FERTILISPositive492.95487482473501510515CHOLAMANDALAM INNegative1240.5122912181197126012801291CIPLA LTDNeutral1428141313991373145314791493CITY UNION BANKPositive172.77172171169176177179COAL INDIA LTDNegative381.55378375370387393396COFORGE LTDPositive8261.1809179217601858289039072	BOSCH LTD	Positive	30620	30250	29880	29230	31270	31920	32290
CAN FIN HOMESNeutral691.8682673659706721729CANARA BANKNeutral99.47989796101103103CDSLNeutral1527.55149814681414158216361666CESCPositive147.47145142137153158161CGPOWERNeutral658.05647636618676694705CHAMBAL FERTILISPositive492.95487482473501510515CHOLAMANDALAM INNegative1240.5122912181197126012801291CIPLA LTDNeutral1428141313991373145314791493CITY UNION BANKPositive172.77172171169176177179COAL INDIA LTDNegative381.55378375370387393396COFORGE LTDPositive8261.1809179217601858289039072	BRITANNIA INDS	Neutral	4903.85	4854	4805	4760	4948	4993	5042
CANARA BANKNeutral99.47989796101103103CDSLNeutral1527.55149814681414158216361666CESCPositive147.47145142137153158161CGPOWERNeutral658.05647636618676694705CHAMBAL FERTILISPositive492.95487482473501510515CHOLAMANDALAM INNegative1240.5122912181197126012801291CIPLA LTDNeutral1428141313991373145314791493CITY UNION BANKPositive172.77172171169176177179COAL INDIA LTDNegative381.55378375370387393396COFORGE LTDPositive8261.1809179217601858289039072	CAMS	Negative	4248.05	4146	4043	3856	4436	4623	4726
CDSLNeutral1527.55149814681414158216361666CESCPositive147.47145142137153158161CGPOWERNeutral658.05647636618676694705CHAMBAL FERTILISPositive492.95487482473501510515CHOLAMANDALAM INNegative1240.5122912181197126012801291CIPLA LTDNeutral1428141313991373145314791493CITY UNION BANKPositive172.77172171169176177179COAL INDIA LTDNegative381.55378375370387393396COFORGE LTDPositive8261.1809179217601858289039072	CAN FIN HOMES	Neutral	691.8	682	673	659	706	721	729
CESCPositive147.47145142137153158161CGPOWERNeutral658.05647636618676694705CHAMBAL FERTILISPositive492.95487482473501510515CHOLAMANDALAM INNegative1240.5122912181197126012801291CIPLA LTDNeutral1428141313991373145314791493CITY UNION BANKPositive172.77172171169176177179COAL INDIA LTDNegative381.55378375370387393396COFORGE LTDPositive8261.1809179217601858289039072	CANARA BANK	Neutral	99.47	98	97	96	101	103	103
CGPOWERNeutral658.05647636618676694705CHAMBAL FERTILISPositive492.95487482473501510515CHOLAMANDALAM INNegative1240.5122912181197126012801291CIPLA LTDNeutral1428141313991373145314791493CITY UNION BANKPositive172.77172171169176177179COAL INDIA LTDNegative381.55378375370387393396COFORGE LTDPositive8261.1809179217601858289039072	CDSL	Neutral	1527.55	1498	1468	1414	1582	1636	1666
CHAMBAL FERTILISPositive492.95487482473501510515CHOLAMANDALAM INNegative1240.5122912181197126012801291CIPLA LTDNeutral1428141313991373145314791493CITY UNION BANKPositive172.77172171169176177179COAL INDIA LTDNegative381.55378375370387393396COFORGE LTDPositive8261.1809179217601858289039072	CESC	Positive	147.47	145	142	137	153	158	161
CHOLAMANDALAM INNegative1240.5122912181197126012801291CIPLA LTDNeutral1428141313991373145314791493CITY UNION BANKPositive172.77172171169176177179COAL INDIA LTDNegative381.55378375370387393396COFORGE LTDPositive8261.1809179217601858289039072	CGPOWER	Neutral	658.05	647	636	618	676	694	705
CIPLA LTD Neutral 1428 1413 1399 1373 1453 1479 1493 CITY UNION BANK Positive 172.77 172 171 169 176 177 179 COAL INDIA LTD Negative 381.55 378 375 370 387 393 396 COFORGE LTD Positive 8261.1 8091 7921 7601 8582 8903 9072	CHAMBAL FERTILIS	Positive	492.95	487	482	473	501	510	515
CITY UNION BANK Positive 172.77 172 171 169 176 177 179 COAL INDIA LTD Negative 381.55 378 375 370 387 393 396 COFORGE LTD Positive 8261.1 8091 7921 7601 8582 8903 9072	CHOLAMANDALAM IN	Negative	1240.5	1229	1218	1197	1260	1280	1291
COAL INDIA LTD Negative 381.55 378 375 370 387 393 396 COFORGE LTD Positive 8261.1 8091 7921 7601 8582 8903 9072	CIPLA LTD	Neutral	1428	1413	1399	1373	1453	1479	1493
COFORGE LTD Positive 8261.1 8091 7921 7601 8582 8903 9072	CITY UNION BANK	Positive	172.77	172	171	169	176	177	179
	COAL INDIA LTD	Negative	381.55	378	375	370	387	393	396
COLGATE PALMOLIV Negative 2731.85 2707 2681 2654 2759 2787 2812	COFORGE LTD	Positive	8261.1	8091	7921	7601	8582	8903	9072
	COLGATE PALMOLIV	Negative	2731.85	2707	2681	2654	2759	2787	2812

Source: Bloomberg, ICICI Direct Research January 22, 2025



CONTAINER CORP Negative 755.9 746 736 720 772 788 798 COROMANDEL INTER Positive 1844.25 1829 1813 1787 1870 1895 1911 CROM GREAVES CON Negative 353.15 349 345 338 360 367 372 CUMMINS INDIA Neutral 2903.8 2879 2853 2806 2952 2999 3025 CYIENT Negative 1733 1715 1698 1676 1754 1776 1793 DABUR INDIA LTD Negative 521.25 517 514 508 527 532 536 DALMIA BHARAT LT Positive 1712 1754 1737 1716 1792 1813 1830 DEFPAK NITRITE Positive 329.25 324 318 308 340 350 357 DIVI LABS LTD Neutral 514.45 14331 13518 1200 1755 774 <td< th=""><th>Scrip Name</th><th>Trend</th><th>Close</th><th>S1</th><th>S2</th><th>S3</th><th>R1</th><th>R2</th><th>R3</th></td<>	Scrip Name	Trend	Close	S1	S2	S3	R1	R2	R3
CROM GREAVES CON Negative 353.15 349 345 338 360 367 372 CUMMINS INDIA Neutral 2903.8 2879 2853 2806 2952 2999 3025 CYIENT Negative 1733 1715 1698 1676 1754 1776 1793 DABUR INDIA LTD Negative 521.25 517 514 508 527 532 536 DALMIA BHARAT LT Positive 1771.2 1754 1737 1716 1792 1813 1830 DEEPAK NITRITE Positive 2345 2325 2304 2264 2386 2426 2447 DELHVERY Negative 1514.35 14331 13518 12008 16654 18164 18977 DIXON TECHNOLOGI Negative 15144.35 14331 13518 12008 16654 18164 18977 DIF LTD Neutral 737.9 728 718 700 755 774	CONTAINER CORP	Negative	755.9	746	736	720	772	788	798
CUMMINS INDIANeutral2903.8287928532806295229993025CYIENTNegative1733171516981676175417761793DABUR INDIA LTDNegative521.25517514508527532536DALMIA BHARAT LTPositive1771.21754177371716179218131830DEEPAK NITRITEPositive2345232523042264238624262447DELHVERYNegative329.25324318308340350357DIVI LABS LTDNeutral5818.9572856365466599061606251DIXON TECHNOLOGINegative15144.35143311351812008166541816418977DLF LTDNeutral737.9728718700755774783DR LAL PATHLABSNeutral2802.4276727332691284328852919DR REDDY'S LABSNeutral1288.15127912691252130613231334EICHER MOTORSPositive4969.95492648834806504651235166ESCORTS KUBOTA LNegative3573.65353334923453361236523692EXIDE INDUS LTDNeutral192.35191189187195197198GAL INDA LTDNeutral150.25148514681	COROMANDEL INTER	Positive	1844.25	1829	1813	1787	1870	1895	1911
CYIENTNegative1733171516981676175417761793DABUR INDIA LTDNegative521.25517514508527532536DALMA BHARAT LTPositive1771.2175417371716179218131830DEEPAK NITRITEPositive2345232523042264238624262447DELHIVERYNegative329.25324318308340350357DIVI LABS LTDNeutral5818.9572856365466599061606251DIXON TECHNOLOGINegative15144.35143311351812008166541816418977DLF LTDNeutral737.9728718700755774783DR REDDY'S LABSNeutral1288.15127912691252130613231334EICHER MOTORSPositive3573.65353334923453361236523692EXIDE INDUS LTDNeutral1377.15372365354390401408FED BANK LTDNeutral192.35191189187195197198GAIL INDIA LTDNeutral556.1549543532566577584GODREJ CONSUMERNegative158.95115111411127117511891198GODREJ INDIAPositive589.3583577566600	CROM GREAVES CON	Negative	353.15	349	345	338	360	367	372
DABUR INDIA LTDNegative521.25517514508527532536DALMIA BHARAT LTPositive1771.2175417371716179218131830DEEPAK NITRITEPositive2345232523042264238624262447DELHVERYNegative329.25324318308340350357DIVI LABS LTDNeutral5818.9572856365466599061606251DIXON TECHNOLOGINegative1514.3514311351812008166541816418977DLF LTDNeutral737.9728718700755774783DR LAL PATHLABSNeutral2802.4276727332691284328852919DR REDDY'S LABSNeutral1288.15127912691252130613231334EICHER MOTORSPositive4969.95492648834806504651235166EXIDE INDUS LTDNeutral377.15372365354390401408FED BANK LTDNeutral179.91178177174183185187GLENMARK PHARMAPositive1502.05148514681442152915561573GNFCNeutral2365.8233423032246242124772508GODREJ CONSUMERNegative1158.95115111411127 <td>CUMMINS INDIA</td> <td>Neutral</td> <td>2903.8</td> <td>2879</td> <td>2853</td> <td>2806</td> <td>2952</td> <td>2999</td> <td>3025</td>	CUMMINS INDIA	Neutral	2903.8	2879	2853	2806	2952	2999	3025
DALMIA BHARAT LT Positive 1771.2 1754 1737 1716 1792 1813 1830 DEEPAK NITRITE Positive 2345 2325 2304 2264 2386 2426 2447 DELHIVERY Negative 329.25 324 318 308 340 350 357 DIVI LABS LTD Neutral 5818.9 5728 5636 5466 5990 6160 6251 DIXON TECHNOLOGI Negative 15144.35 14331 13518 12008 16654 18164 18977 DLF LTD Neutral 737.9 728 718 700 755 774 783 DR LAL PATHLABS Neutral 1288.15 1279 1269 1252 1306 1323 1334 EICHER MOTORS Positive 4969.95 4926 4883 4806 5046 5123 5166 ESCORTS KUBOTA L Negative 357.3.65 3533 3492 3453 3612 36	CYIENT	Negative	1733	1715	1698	1676	1754	1776	1793
DEEPAK NITRITEPositive2345232523042264238624262447DELHIVERYNegative329.25324318308340350357DIVI LABS LTDNeutral5818.9572856365466599061606251DIXON TECHNOLOGINegative15144.35143311351812008166541816418977DLF LTDNeutral737.9728718700755774783DR LAL PATHLABSNeutral2802.4276727332691284328852919DR REDDY'S LABSNeutral1288.15127912691252130613231334EICHER MOTORSPositive4969.95492648834806504651235166ESCORTS KUBOTA LNegative3573.65353334923453361236523692EXIDE INDUS LTDNeutral377.15372365354390401408FED BANK LTDNeutral192.35191189187195197198GAIL INDIA LTDPositive179.91178177174183185187GLENMARK PHARMAPositive1502.05148514681442152915561573GOREJ CONSUMERNegative1568.5233423032246242124772508GOREJ PROPERTIENeutral2365.8523342303 <td>DABUR INDIA LTD</td> <td>Negative</td> <td>521.25</td> <td>517</td> <td>514</td> <td>508</td> <td>527</td> <td>532</td> <td>536</td>	DABUR INDIA LTD	Negative	521.25	517	514	508	527	532	536
DELHIVERYNegative329.25324318308340350357DIVI LABS LTDNeutral5818.9572856365466599061606251DIXON TECHNOLOGINegative15144.35143311351812008166541816418977DLF LTDNeutral737.9728718700755774783DR LAL PATHLABSNeutral2802.4276727332691284328852919DR REDDY'S LABSNeutral1288.15127912691252130613231334EICHER MOTORSPositive4969.95492648834806504651235166ESCORTS KUBOTA LNegative3573.65353334923453361236523692EXIDE INDUS LTDNeutral377.15372365354390401408FED BANK LTDNeutral192.35191189187195197198GALI INDIA LTDPositive179.911781771741831851873GLENMARK PHARMAPositive1502.05148514681442152915561573GODREJ CONSUMERNegative1158.95115111411127117511891198GODREJ PROPERTIENeutral2365.85233423032246242124772508GRANULES INDIAPositive589.3583577<	DALMIA BHARAT LT	Positive	1771.2	1754	1737	1716	1792	1813	1830
DIVI LABS LTDNeutral5818.9572856365466599061606251DIXON TECHNOLOGINegative15144.35143311351812008166541816418977DLF LTDNeutral737.9728718700755774783DR LAL PATHLABSNeutral2802.4276727332691284328852919DR REDDY'S LABSNeutral1288.15127912691252130613231334EICHER MOTORSPositive4969.95492648834806504651235166ESCORTS KUBOTA LNegative3573.65353334923453361236523692EXIDE INDUS LTDNeutral377.15372365354390401408FED BANK LTDNeutral192.35191189187195197198GALI INDIA LTDPositive179.91178177174183185187GLENMARK PHARMAPositive1502.05148514681442152915561573GODREJ CONSUMERNegative1158.95115111411127117511891198GODREJ PROPERTIENeutral2365.85233423032246242124772508GRANULES INDIAPositive589.3583577566600611617GUJARAT GAS LTDPositive49949448	DEEPAK NITRITE	Positive	2345	2325	2304	2264	2386	2426	2447
DIXON TECHNOLOGINegative15144.35143311351812008166541816418977DLF LTDNeutral737.9728718700755774783DR LAL PATHLABSNeutral2802.4276727332691284328852919DR REDDY'S LABSNeutral1288.15127912691252130613231334EICHER MOTORSPositive4969.95492648834806504651235166ESCORTS KUBOTA LNegative3573.65353334923453361236523692EXIDE INDUS LTDNeutral377.15372365354390401408FED BANK LTDNeutral192.35191189187195197198GALI INDIA LTDPositive179.911781771741831851877GLENMARK PHARMAPositive1502.05148514681442152915561573GNFCNeutral556.1549543532566577584GODREJ CONSUMERNegative1158.95115111411127117511891198GODREJ PROPERTIENeutral2365.85233423032246242124772508GRANULES INDIAPositive589.3583577566600611617GUJARAT GAS LTDPositive499494489483 </td <td>DELHIVERY</td> <td>Negative</td> <td>329.25</td> <td>324</td> <td>318</td> <td>308</td> <td>340</td> <td>350</td> <td>357</td>	DELHIVERY	Negative	329.25	324	318	308	340	350	357
DLF LTDNeutral737.9728718700755774783DR LAL PATHLABSNeutral2802.4276727332691284328852919DR REDDY'S LABSNeutral1288.15127912691252130613231334EICHER MOTORSPositive4969.95492648834806504651235166ESCORTS KUBOTA LNegative3573.65353334923453361236523692EXIDE INDUS LTDNeutral377.15372365354390401408FED BANK LTDNeutral192.35191189187195197198GAIL INDIA LTDPositive179.91178177174183185187GLENMARK PHARMAPositive1502.05148514681442152915561573GNFCNeutral556.1549543532566577584GODREJ CONSUMERNegative1158.95115111411127117511891198GODREJ PROPERTIENeutral2365.85233423032246242124772508GRANULES INDIAPositive589.3583577566600611617GUJARAT GAS LTDPositive499494489483504509515HAVELLS INDIANegative1576.551561154415171605 <td>DIVI LABS LTD</td> <td>Neutral</td> <td>5818.9</td> <td>5728</td> <td>5636</td> <td>5466</td> <td>5990</td> <td>6160</td> <td>6251</td>	DIVI LABS LTD	Neutral	5818.9	5728	5636	5466	5990	6160	6251
DR LAL PATHLABSNeutral2802.4276727332691284328852919DR REDDY'S LABSNeutral1288.15127912691252130613231334EICHER MOTORSPositive4969.95492648834806504651235166ESCORTS KUBOTA LNegative3573.65353334923453361236523692EXIDE INDUS LTDNeutral377.15372365354390401408FED BANK LTDNeutral192.35191189187195197198GAIL INDIA LTDPositive179.91178177174183185187GLENMARK PHARMAPositive1502.05148514681442152915561573GNFCNeutral556.1549543532566577584GODREJ CONSUMERNegative1158.95115111411127117511891198GODREJ PROPERTIENeutral2365.85233423032246242124772508GRANULES INDIAPositive589.3583577566600611617GUJARAT GAS LTDPositive499494489483504509515HAVELLS INDIANegative1576.55156115441517160516321649HCL TECH LTDPositive1802.4178917761760 <td>DIXON TECHNOLOGI</td> <td>Negative</td> <td>15144.35</td> <td>14331</td> <td>13518</td> <td>12008</td> <td>16654</td> <td>18164</td> <td>18977</td>	DIXON TECHNOLOGI	Negative	15144.35	14331	13518	12008	16654	18164	18977
DR REDDY'S LABSNeutral1288.15127912691252130613231334EICHER MOTORSPositive4969.95492648834806504651235166ESCORTS KUBOTA LNegative3573.65353334923453361236523692EXIDE INDUS LTDNeutral377.15372365354390401408FED BANK LTDNeutral192.35191189187195197198GAIL INDIA LTDPositive179.91178177174183185187GLENMARK PHARMAPositive1502.05148514681442152915561573GNFCNeutral556.1549543532566577584GODREJ CONSUMERNegative1158.95115111411127117511891198GODREJ PROPERTIENeutral2365.85233423032246242124772508GRANULES INDIAPositive589.3583577566600611617GUJARAT GAS LTDPositive4994944894835045095155HAVELLS INDIANegative1576.55156115441517160516321649HCL TECH LTDPositive1802.4178917761760181918341848	DLF LTD	Neutral	737.9	728	718	700	755	774	783
EICHER MOTORSPositive4969.95492648834806504651235166ESCORTS KUBOTA LNegative3573.65353334923453361236523692EXIDE INDUS LTDNeutral377.15372365354390401408FED BANK LTDNeutral192.35191189187195197198GAIL INDIA LTDPositive179.91178177174183185187GLENMARK PHARMAPositive1502.05148514681442152915561573GNFCNeutral556.1549543532566577584GODREJ CONSUMERNegative1158.95115111411127117511891198GODREJ PROPERTIENeutral2365.85233423032246242124772508GRANULES INDIAPositive589.3583577566600611617GUJARAT GAS LTDPositive499494489483504509515HAVELLS INDIANegative1576.55156115441517160516321649HCL TECH LTDPositive1802.4178917761760181918341848	DR LAL PATHLABS	Neutral	2802.4	2767	2733	2691	2843	2885	2919
ESCORTS KUBOTA LNegative3573.65353334923453361236523692EXIDE INDUS LTDNeutral377.15372365354390401408FED BANK LTDNeutral192.35191189187195197198GAIL INDIA LTDPositive179.91178177174183185187GLENMARK PHARMAPositive1502.05148514681442152915561573GNFCNeutral556.1549543532566577584GODREJ CONSUMERNegative1158.95115111411127117511891198GODREJ PROPERTIENeutral2365.85233423032246242124772508GRANULES INDIAPositive499494489483504509515HAVELLS INDIANegative1576.55156115441517160516321649HCL TECH LTDPositive1802.4178917761760181918341848	DR REDDY'S LABS	Neutral	1288.15	1279	1269	1252	1306	1323	1334
EXIDE INDUS LTDNeutral377.15372365354390401408FED BANK LTDNeutral192.35191189187195197198GAIL INDIA LTDPositive179.91178177174183185187GLENMARK PHARMAPositive1502.05148514681442152915561573GNFCNeutral556.1549543532566577584GODREJ CONSUMERNegative1158.95115111411127117511891198GODREJ PROPERTIENeutral2365.85233423032246242124772508GRANULES INDIAPositive589.3583577566600611617GUJARAT GAS LTDPositive1576.55156115441517160516321649HAVELLS INDIANegative1576.55156115441517160516321649HAVELLS INDIANegative1802.4178917761760181918341848	EICHER MOTORS	Positive	4969.95	4926	4883	4806	5046	5123	5166
FED BANK LTDNeutral192.35191189187195197198GAIL INDIA LTDPositive179.91178177174183185187GLENMARK PHARMAPositive1502.05148514681442152915561573GNFCNeutral556.1549543532566577584GODREJ CONSUMERNegative1158.95115111411127117511891198GODREJ PROPERTIENeutral2365.85233423032246242124772508GRANULES INDIAPositive589.3583577566600611617GUJARAT GAS LTDPositive499494489483504509515HAVELLS INDIANegative1576.55156115441517160516321649HCL TECH LTDPositive1802.4178917761760181918341848	ESCORTS KUBOTA L	Negative	3573.65	3533	3492	3453	3612	3652	3692
GAIL INDIA LTDPositive179.91178177174183185187GLENMARK PHARMAPositive1502.05148514681442152915561573GNFCNeutral556.1549543532566577584GODREJ CONSUMERNegative1158.95115111411127117511891198GODREJ PROPERTIENeutral2365.85233423032246242124772508GRANULES INDIAPositive589.3583577566600611617GUJARAT GAS LTDPositive499494489483504509515HAVELLS INDIANegative1576.55156115441517160516321649HCL TECH LTDPositive1802.4178917761760181918341848	EXIDE INDUS LTD	Neutral	377.15	372	365	354	390	401	408
GLENMARK PHARMAPositive1502.05148514681442152915561573GNFCNeutral556.1549543532566577584GODREJ CONSUMERNegative1158.95115111411127117511891198GODREJ PROPERTIENeutral2365.85233423032246242124772508GRANULES INDIAPositive589.3583577566600611617GUJARAT GAS LTDPositive499494489483504509515HAVELLS INDIANegative1576.55156115441517160516321649HCL TECH LTDPositive1802.4178917761760181918341848	FED BANK LTD	Neutral	192.35	191	189	187	195	197	198
GNFC Neutral 556.1 549 543 532 566 577 584 GODREJ CONSUMER Negative 1158.95 1151 1141 1127 1175 1189 1198 GODREJ PROPERTIE Neutral 2365.85 2334 2303 2246 2421 2477 2508 GRANULES INDIA Positive 589.3 583 577 566 600 611 617 GUJARAT GAS LTD Positive 499 494 489 483 504 509 515 HAVELLS INDIA Negative 1576.55 1561 1544 1517 1605 1632 1649 HCL TECH LTD Positive 1802.4 1789 1776 1760 1819 1834 1848	GAIL INDIA LTD	Positive	179.91	178	177	174	183	185	187
GODREJ CONSUMERNegative1158.95115111411127117511891198GODREJ PROPERTIENeutral2365.85233423032246242124772508GRANULES INDIAPositive589.3583577566600611617GUJARAT GAS LTDPositive499494489483504509515HAVELLS INDIANegative1576.55156115441517160516321649HCL TECH LTDPositive1802.4178917761760181918341848	GLENMARK PHARMA	Positive	1502.05	1485	1468	1442	1529	1556	1573
GODREJ PROPERTIE Neutral 2365.85 2334 2303 2246 2421 2477 2508 GRANULES INDIA Positive 589.3 583 577 566 600 611 617 GUJARAT GAS LTD Positive 499 494 489 483 504 509 515 HAVELLS INDIA Negative 1576.55 1561 1544 1517 1605 1632 1649 HCL TECH LTD Positive 1802.4 1789 1776 1760 1819 1834 1848	GNFC	Neutral	556.1	549	543	532	566	577	584
GRANULES INDIAPositive589.3583577566600611617GUJARAT GAS LTDPositive499494489483504509515HAVELLS INDIANegative1576.55156115441517160516321649HCL TECH LTDPositive1802.4178917761760181918341848	GODREJ CONSUMER	Negative	1158.95	1151	1141	1127	1175	1189	1198
GUJARAT GAS LTDPositive499494489483504509515HAVELLS INDIANegative1576.55156115441517160516321649HCL TECH LTDPositive1802.4178917761760181918341848	GODREJ PROPERTIE	Neutral	2365.85	2334	2303	2246	2421	2477	2508
HAVELLS INDIA Negative 1576.55 1561 1544 1517 1605 1632 1649 HCL TECH LTD Positive 1802.4 1789 1776 1760 1819 1834 1848	GRANULES INDIA	Positive	589.3	583	577	566	600	611	617
HCL TECH LTD Positive 1802.4 1789 1776 1760 1819 1834 1848	GUJARAT GAS LTD	Positive	499	494	489	483	504	509	515
	HAVELLS INDIA	Negative	1576.55	1561	1544	1517	1605	1632	1649
HDEC ASSET MANAG Neutral 4029 7 3999 3968 3925 4072 4116 4146	HCL TECH LTD	Positive	1802.4	1789	1776	1760	1819	1834	1848
	HDFC ASSET MANAG	Neutral	4029.7	3999	3968	3925	4072	4116	4146
HDFC BANK LTD Positive 1642.4 1631 1618 1603 1659 1674 1687	HDFC BANK LTD	Positive	1642.4	1631	1618	1603	1659	1674	1687



HDFC LIFE INSURA Negative 624.4 619 614 605 633 642 647 HERO MOTOCORP LT Neutral 4024.8 3983 3942 3874 4092 4160 4201 HFCL Negative 101.58 100 98 95 105 108 110 HINDALCO INDS Positive 614.95 610 604 595 625 634 639 HINDUSTAN AERONA Negative 4050.8 3981 3911 3784 4177 4303 4373 HINDUSTAN COPPER Neutral 243.73 239 233 225 252 261 266 HINDUSTAN UNILEV Neutral 2340.5 2323 205 2278 2368 2395 2412 HUDCO Negative 229.43 226 223 217 236 241 245 IDPC FIRST BANK Neutral 525.3 520 516 509 532 539 543	Scrip Name	Trend	Close	S1	S2	S3	R1	R2	R3
HFCLNegative101.581009895105108110HINDALCO INDSPositive614.95610604595625634639HINDUSTAN AERONANegative4050.8398139113784417743034373HINDUSTAN COPPERNeutral243.73239233225252261266HINDUSTAN VOPPERPositive369.95362353347376381390HINDUSTAN VILEVNeutral2340.5232323052278236823952412HUDCONegative229.43226223217236241245IDFC FIRST BANKNeutral63.33626160636565INDIA CEMENTSNegative2348.53373263063693904011INDIAMART INTERMPositive2294.85226122272195232723592394INDIAN BANKNeutral525.3520516509532539543INDIAN NERGY EXNegative170.19168166163173176178INDIAN NOLC ORPPositive131.08130129127133135136INDIAN NOL CORPPositive131.08130129127133135136INDIAN NOL CORPPositive361.65356352343369378383 <t< td=""><td>HDFC LIFE INSURA</td><td>Negative</td><td>624.4</td><td>619</td><td>614</td><td>605</td><td>633</td><td>642</td><td>647</td></t<>	HDFC LIFE INSURA	Negative	624.4	619	614	605	633	642	647
HINDALCO INDSPositive614.95610604595625634639HINDUSTAN AERONANegative4050.8398139113784417743034373HINDUSTAN COPPERNeutral243.73239233225252261266HINDUSTAN PETROPositive369.95362353347376381390HINDUSTAN UNILEVNeutral2340.5232323052278236823952412IDFC FIRST BANKNeutral63.336261606365655INDIA CEMENTSNegative248.55337326306369390401INDIAN RITINTERMPositive2294.85226122272195232723592394INDIAN BANKNeutral525.3520516509532539543INDIAN NOIL CORPPositive131.08130129127133135136INDIAN OIL CORPPositive131.08130129127133135136INDIAN RAILWAY CNeutral782.7777771760793803809INDRAPRASTHA GASNeutral395.75390385376404413417INDIAN RAILWAY CNeutral960.45954946933974987985INDARPRASTHA GASNeutral1800.71784176917461823	HERO MOTOCORP LT	Neutral	4024.8	3983	3942	3874	4092	4160	4201
HINDUSTAN AERONANegative4050.8398139113784417743034373HINDUSTAN COPPERNeutral243.73239233225252261266HINDUSTAN PETROPositive369.95362353347376381390HINDUSTAN UNILEVNeutral2340.5232322052278236823952412HUDCONegative229.43226223217236241245IDFC FIRST BANKNeutral63.33626160636565INDIA CEMENTSNegative348.55337326306369390401INDIAMART INTERMPositive2294.85226122272195232723592394INDIAN BANKNeutral525.3520516509532539543INDIAN ENERGY EXNegative170.19168166163173176178INDIAN NOIL CORPPositive131.08130129127133135136INDIAN RALWAY CNeutral782.7777771760793803809INDIAN RALWAY CNeutral395.7390385376404413417INDUS TOWERS LTDNegative745.45735872607095762177867884INFO EDGENegative745.873587260709576217786 <t< td=""><td>HFCL</td><td>Negative</td><td>101.58</td><td>100</td><td>98</td><td>95</td><td>105</td><td>108</td><td>110</td></t<>	HFCL	Negative	101.58	100	98	95	105	108	110
HINDUSTAN COPPERNeutral243.73239233225252261266HINDUSTAN PETROPositive369.95362353347376381390HINDUSTAN UNILEVNeutral2340.5232323052278236823952412HUDCONegative229.43226223217236241245IDFC FIRST BANKNeutral63.33626160636565INDIA CEMENTSNegative348.55337326306369390401INDIAMART INTERMPositive2294.85226122272195232723592394INDIAN BANKNeutral525.3520516509532539543INDIAN ENERGY EXNegative170.19168166163173176178INDIAN OIL CORPPositive131.08130129127133135136INDIAN RAILWAY CNeutral782.7777771760793803809INDARASTHA GASNeutral396.45356352343369378383INDUS TOWERS LTDNegative745.7473872607095762177867884INFO EDGENegative745.74735872607095762177867884INFOSYS LTDNeutral1800.7178417691746182318471862	HINDALCO INDS	Positive	614.95	610	604	595	625	634	639
HINDUSTAN PETROPositive369.95362353347376381390HINDUSTAN UNILEVNeutral2340.5232323052278236823952412HUDCONegative229.43226223217236241245IDFC FIRST BANKNeutral63.33626160636565INDIA CEMENTSNegative348.55337326306369390401INDIAM RENTSNegative229.485226122272195232723592334INDIAN BANKNeutral525.3520516509532539543INDIAN ENERGY EXNegative170.19168166163173176178INDIAN OTELS CONegative760.35747733708787813826INDIAN OL CORPPositive131.08130129127133135136INDIAN RAILWAY CNeutral782.7777771760793803809INDLS TOWERS LTDNegative361.65356352343369378383INDUSIND BANKNeutral960.45954946933974987985INFO EDGENegative7457.45735872607095762177867884INFOSYS LTDNeutral1800.7178417691746182318471862	HINDUSTAN AERONA	Negative	4050.8	3981	3911	3784	4177	4303	4373
HINDUSTAN UNILEVNeutral2340.5232323052278236823952412HUDCONegative229.43226223217236241245IDFC FIRST BANKNeutral63.33626160636565INDIA CEMENTSNegative348.55337326306369390401INDIAMART INTERMPositive2294.85226122272195232723592394INDIAN BANKNeutral525.3520516509532539543INDIAN ENERGY EXNegative170.19168166163173176178INDIAN OFLES CONegative760.357477337087813826INDIAN OLL CORPPositive131.08130129127133135136INDIAN RAILWAY CNeutral782.7777771760793803809INDARPRASTHA GASNeutral395.75390385376404413417INDUS TOWERS LTDNegative7457.45735872607095762177867884INFO EDGENegative7457.45735872607095762177867884INFOSYS LTDNeutral1800.7178417691746182318471862INTERGLOBE AVIATNegative53.08535251555657 <t< td=""><td>HINDUSTAN COPPER</td><td>Neutral</td><td>243.73</td><td>239</td><td>233</td><td>225</td><td>252</td><td>261</td><td>266</td></t<>	HINDUSTAN COPPER	Neutral	243.73	239	233	225	252	261	266
HUDCONegative229.43226223217236241245IDFC FIRST BANKNeutral63.33626160636565INDIA CEMENTSNegative348.55337326306369390401INDIAMART INTERMPositive2294.85226122272195232723592394INDIAN BANKNeutral525.3520516509532539543INDIAN ENERGY EXNegative170.19168166163173176178INDIAN OLCORPPositive131.08130129127133135136INDIAN ALLWAY CNeutral782.7777771760793803809INDARPRASTHA GASNeutral395.75390385376404413417INDUS TOWERS LTDNegative361.65356352343369378383INDUSIND BANKNeutral960.45954946933974987995INFO EDGENegative7457.45735872607095762177867884INFOSYS LTDNeutral1800.7178417691746182318471862INFEQ DEF AVIATNegative53.08535251555657IRFCNegative53.08535251148148150IRFCNeutr	HINDUSTAN PETRO	Positive	369.95	362	353	347	376	381	390
IDFC FIRST BANKNeutral63.33626160636565INDIA CEMENTSNegative348.55337326306369390401INDIAMART INTERMPositive2294.85226122272195232723592394INDIAN BANKNeutral525.3520516509532539543INDIAN ENERGY EXNegative170.19168166163173176178INDIAN OLL CORPPositive131.08130129127133135136INDIAN RAILWAY CNeutral782.7777771760793803809INDRAPRASTHA GASNeutral395.75390385376404413417INDUS TOWERS LTDNegative361.65356352343369378383INDO EDGENegative7457.45735872607095762177867884INFO EDGENegative178417691746182318471660INFO EDGE AVIATNegative1545.8152815111484157215991616IRBNegative53.08535251555657IRFCNegative142.39139138134145148150IRFCNeutral437.55433428421445452457	HINDUSTAN UNILEV	Neutral	2340.5	2323	2305	2278	2368	2395	2412
INDIA CEMENTSNegative348.55337326306369390401INDIAMART INTERMPositive2294.85226122272195232723592394INDIAN BANKNeutral525.3520516509532539543INDIAN ENERGY EXNegative170.19168166163173176178INDIAN ENERGY EXNegative760.35747733708787813826INDIAN OIL CORPPositive131.08130129127133135136INDIAN RAILWAY CNeutral782.7777771760793803809INDRAPRASTHA GASNeutral395.75390385376404413417INDUS TOWERS LTDNegative361.65356352343369378383INDUSIND BANKNeutral960.45954946933974987995INFO EDGENegative7457.45735872607095762177867884INFOSYS LTDNeutral1800.7178417691746182318471862INTERGLOBE AVIATNegative4009.8395038903795410542004260IPCA LABS LTDPositive1545.8152815111484157215991616IRBNegative53.08535251555657	HUDCO	Negative	229.43	226	223	217	236	241	245
INDIAMART INTERMPositive2294.85226122272195232723592394INDIAN BANKNeutral525.3520516509532539543INDIAN ENERGY EXNegative170.19168166163173176178INDIAN HOTELS CONegative760.35747733708787813826INDIAN OIL CORPPositive131.08130129127133135136INDIAN RAILWAY CNeutral782.7777771760793803809INDRAPRASTHA GASNeutral395.75390385376404413417INDUS TOWERS LTDNegative361.65356352343369378383INDUSIND BANKNeutral960.45954946933974987995INFO EDGENegative7457.45735872607095762177867884INFOSYS LTDNeutral1800.7178417691746182318471862INTERGLOBE AVIATNegative4009.8395038903795410542004260IPCA LABS LTDPositive1545.8152815111484157215991616IRBNegative53.08535251555657IRFCNeutral437.55433428421445452457	IDFC FIRST BANK	Neutral	63.33	62	61	60	63	65	65
INDIAN BANKNeutral525.3520516509532539543INDIAN ENERGY EXNegative170.19168166163173176178INDIAN HOTELS CONegative760.35747733708787813826INDIAN OIL CORPPositive131.08130129127133135136INDIAN RAILWAY CNeutral782.7777771760793803809INDRAPRASTHA GASNeutral395.75390385376404413417INDUS TOWERS LTDNegative361.65356352343369378383INDUSIND BANKNeutral960.45954946933974987995INFO EDGENegative7457.45735872607095762177867884INFOSYS LTDNeutral1800.7178417691746182318471862INTERGLOBE AVIATNegative4009.8395038903795410542004260IPCA LABS LTDPositive1545.8152815111484157215991616IRBNegative53.08535251555657IRFCNeutral437.55433428421445452457	INDIA CEMENTS	Negative	348.55	337	326	306	369	390	401
INDIAN ENERGY EXNegative170.19168166163173176178INDIAN HOTELS CONegative760.35747733708787813826INDIAN OIL CORPPositive131.08130129127133135136INDIAN RAILWAY CNeutral782.7777771760793803809INDRAPRASTHA GASNeutral395.75390385376404413417INDUS TOWERS LTDNegative361.65356352343369378383INDUSIND BANKNeutral960.45954946933974987995INFO EDGENegative7457.45735872607095762177867884INFOSYS LTDNeutral1800.7178417691746182318471862INTERGLOBE AVIATNegative4009.8395038903795410542004260IPCA LABS LTDPositive1545.8152815111484157215991616IRBNegative53.08535251555657IRFCNegative142.39139138134145148150ITC LTDNeutral437.55433428421445452457	INDIAMART INTERM	Positive	2294.85	2261	2227	2195	2327	2359	2394
INDIAN HOTELS CONegative760.35747733708787813826INDIAN OIL CORPPositive131.08130129127133135136INDIAN RAILWAY CNeutral782.7777771760793803809INDRAPRASTHA GASNeutral395.75390385376404413417INDUS TOWERS LTDNegative361.65356352343369378383INDUSIND BANKNeutral960.45954946933974987995INFO EDGENegative7457.45735872607095762177867884INFOSYS LTDNeutral1800.7178417691746182318471862INTERGLOBE AVIATNegative4009.8395038903795410542004260IPCA LABS LTDPositive1545.8152815111484157215991616IRBNegative53.08535251555657IRFCNegative142.39139138134145148150ITC LTDNeutral437.55433428421445452457	INDIAN BANK	Neutral	525.3	520	516	509	532	539	543
INDIAN OIL CORPPositive131.08130129127133135136INDIAN RAILWAY CNeutral782.7777771760793803809INDRAPRASTHA GASNeutral395.75390385376404413417INDUS TOWERS LTDNegative361.65356352343369378383INDUSIND BANKNeutral960.45954946933974987995INFO EDGENegative7457.45735872607095762177867884INFOSYS LTDNeutral1800.7178417691746182318471862INFERGLOBE AVIATNegative4009.8395038903795410542004260IPCA LABS LTDPositive1545.8152815111484157215991616IRBNegative53.08535251555657IRFCNegative142.39139138134145148150ITC LTDNeutral437.55433428421445452457	INDIAN ENERGY EX	Negative	170.19	168	166	163	173	176	178
INDIAN RAILWAY CNeutral782.7777771760793803809INDRAPRASTHA GASNeutral395.75390385376404413417INDUS TOWERS LTDNegative361.65356352343369378383INDUSIND BANKNeutral960.45954946933974987995INFO EDGENegative7457.45735872607095762177867884INFOSYS LTDNeutral1800.7178417691746182318471862INFEGLOBE AVIATNegative4009.8395038903795410542004260IPCA LABS LTDPositive1545.8152815111484157215991616IRBNegative53.08535251555657IRFCNegative142.39139138134145148150ITC LTDNeutral437.55433428421445452457	INDIAN HOTELS CO	Negative	760.35	747	733	708	787	813	826
INDRAPRASTHA GASNeutral395.75390385376404413417INDUS TOWERS LTDNegative361.65356352343369378383INDUSIND BANKNeutral960.45954946933974987995INFO EDGENegative7457.45735872607095762177867884INFO SYS LTDNeutral1800.7178417691746182318471862INTERGLOBE AVIATNegative4009.8395038903795410542004260IPCA LABS LTDPositive1545.8152815111484157215991616IRBNegative53.08535251555657IRFCNeutral142.39139138134145148150ITC LTDNeutral437.55433428421445452457	INDIAN OIL CORP	Positive	131.08	130	129	127	133	135	136
INDUS TOWERS LTDNegative361.65356352343369378383INDUSIND BANKNeutral960.45954946933974987995INFO EDGENegative7457.45735872607095762177867884INFOSYS LTDNeutral1800.7178417691746182318471862INTERGLOBE AVIATNegative4009.8395038903795410542004260IPCA LABS LTDPositive1545.8152815111484157215991616IRBNegative53.08535251555657IRFCNegative142.39139138134145148150ITC LTDNeutral437.55433428421445452457	INDIAN RAILWAY C	Neutral	782.7	777	771	760	793	803	809
INDUSIND BANKNeutral960.45954946933974987995INFO EDGENegative7457.45735872607095762177867884INFOSYS LTDNeutral1800.7178417691746182318471862INTERGLOBE AVIATNegative4009.8395038903795410542004260IPCA LABS LTDPositive1545.8152815111484157215991616IRBNegative53.08535251555657IRFCNegative142.39139138134145148150ITC LTDNeutral437.55433428421445452457	INDRAPRASTHA GAS	Neutral	395.75	390	385	376	404	413	417
INFO EDGENegative7457.45735872607095762177867884INFOSYS LTDNeutral1800.7178417691746182318471862INTERGLOBE AVIATNegative4009.8395038903795410542004260IPCA LABS LTDPositive1545.8152815111484157215991616IRBNegative53.08535251555657IRFCNegative142.39139138134145148150ITC LTDNeutral437.55433428421445452457	INDUS TOWERS LTD	Negative	361.65	356	352	343	369	378	383
INFOSYS LTD Neutral 1800.7 1784 1769 1746 1823 1847 1862 INTERGLOBE AVIAT Negative 4009.8 3950 3890 3795 4105 4200 4260 IPCA LABS LTD Positive 1545.8 1528 1511 1484 1572 1599 1616 IRB Negative 53.08 53 52 51 55 56 57 IRFC Negative 142.39 139 138 134 145 148 150 ITC LTD Neutral 437.55 433 428 421 445 452 457	INDUSIND BANK	Neutral	960.45	954	946	933	974	987	995
INTERGLOBE AVIAT Negative 4009.8 3950 3890 3795 4105 4200 4260 IPCA LABS LTD Positive 1545.8 1528 1511 1484 1572 1599 1616 IRB Negative 53.08 53 52 51 55 56 57 IRFC Negative 142.39 139 138 134 145 148 150 ITC LTD Neutral 437.55 433 428 421 445 452 457	INFO EDGE	Negative	7457.45	7358	7260	7095	7621	7786	7884
IPCA LABS LTDPositive1545.8152815111484157215991616IRBNegative53.08535251555657IRFCNegative142.39139138134145148150ITC LTDNeutral437.55433428421445452457	INFOSYS LTD	Neutral	1800.7	1784	1769	1746	1823	1847	1862
IRBNegative53.08535251555657IRFCNegative142.39139138134145148150ITC LTDNeutral437.55433428421445452457	INTERGLOBE AVIAT	Negative	4009.8	3950	3890	3795	4105	4200	4260
IRFC Negative 142.39 139 138 134 145 148 150 ITC LTD Neutral 437.55 433 428 421 445 452 457	IPCA LABS LTD	Positive	1545.8	1528	1511	1484	1572	1599	1616
ITC LTD Neutral 437.55 433 428 421 445 452 457	IRB	Negative	53.08	53	52	51	55	56	57
	IRFC	Negative	142.39	139	138	134	145	148	150
JINDAL STEEL & P Positive 918.9 910 901 886 935 950 959	ITC LTD	Neutral	437.55	433	428	421	445	452	457
	JINDAL STEEL & P	Positive	918.9	910	901	886	935	950	959
JK CEMENTS LTD Positive 4600 4513 4424 4356 4669 4738 4826	JK CEMENTS LTD	Positive	4600	4513	4424	4356	4669	4738	4826
JSL Positive 918.9 910 901 886 935 950 959	JSL	Positive	918.9	910	901	886	935	950	959



Scrip Name	Trend	Close	S1	S2	S3	R1	R2	R3
JSW	Negative	557.55	548	540	523	573	590	599
JSW STEEL LTD	Positive	926.85	919	913	906	932	939	946
JUBILANT FOODWOR	Neutral	673.4	642	609	556	728	781	814
KALYANKJIL	Negative	488.35	466	445	409	523	559	581
KEI	Negative	4034.55	3962	3890	3773	4151	4268	4340
KOTAK MAHINDRA	Neutral	1893.3	1883	1872	1853	1913	1932	1943
KPITTECH	Negative	1312.3	1297	1283	1262	1332	1353	1367
L&T FINANCE LTD	Neutral	146.07	142	137	135	150	153	158
L&T TECHNOLOGY S	Positive	5380.4	5340	5300	5241	5439	5498	5538
LARSEN & TOUBRO	Neutral	3541.1	3499	3456	3384	3614	3686	3729
LAURUS LABS LTD	Positive	576.9	571	564	553	589	600	607
LIC HOUSING FIN	Neutral	560.4	554	548	538	570	580	585
LICI	Negative	837.55	828	818	800	857	874	885
LODHA	Negative	1147.55	1121	1092	1048	1193	1238	1266
LTIMINDTREE LTD	Negative	5758.4	5706	5653	5565	5847	5935	5988
LUPIN LTD	Positive	2104.25	2083	2062	2025	2140	2176	2197
M&M FIN SERVICES	Positive	265.25	262	260	255	270	274	277
MAHANAGAR GAS LT	Negative	1277.55	1259	1240	1208	1309	1342	1360
MAHINDRA & MAHIN	Negative	2821.3	2785	2748	2687	2883	2944	2981
MANAPPURAM FINAN	Neutral	192.11	187	184	178	197	203	206
MARICO LTD	Positive	666.4	660	653	649	671	675	682
MARUTI SUZUKI IN	Negative	11883.7	11784	11684	11506	12062	12240	12340
MAXHEALTH	Positive	1078.2	1064	1050	1038	1090	1102	1117
MAX FINANCIAL SE	Negative	1061.8	1045	1028	1011	1079	1096	1112
MCX INDIA LTD	Negative	5504.95	5220	4936	4571	5869	6234	6517
METROPOLIS HEALT	Neutral	1846.25	1818	1788	1742	1894	1940	1970
MRF LTD	Neutral	112097.3	110907	109718	107524	114290	116484	117673
MUTHOOT FINANCE	Neutral	2165.05	2135	2106	2082	2188	2212	2241
SAMVARDHANA MOTH	Negative	145.9	145	142	139	151	154	157
MPHASIS LTD	Positive	2773.55	2744	2714	2659	2829	2884	2914
NATIONAL ALUMIN	Positive	205.93	202	199	192	213	219	223

Source: Bloomberg, ICICI Direct Research January 22, 2025



Scrip Name	Trend	Close	S1	S2	S3	R1	R2	R3
NAUKRI	Negative	7457.45	7358	7260	7095	7621	7786	7884
NAVIN FLUORINE I	Positive	3797	3751	3706	3656	3846	3896	3940
NCC	Negative	242.5	238	234	227	249	256	259
NESTLE INDIA LTD	Neutral	2196.45	2178	2161	2130	2226	2257	2275
NHPC	Negative	79.02	78	78	76	79	80	81
NMDC LTD	Positive	66.3	66	65	64	68	69	70
NTPC LTD	Neutral	324.3	320	315	305	334	343	349
NYKAA	Negative	168.2	166	163	160	172	175	178
OBEROI REALTY	Neutral	1858.05	1774	1689	1566	1982	2105	2190
OIL INDIA	Positive	474.25	468	461	451	486	497	503
OIL & NATURAL GA	Negative	265.8	265	262	260	269	272	274
ORACLE FINANCIAL	Neutral	9765.9	9575	9383	9038	10112	10457	10648
PAGE INDUSTRIES	Positive	46298	45798	45299	44731	46866	47433	47933
PAYTM	Negative	854.3	817	778	731	903	950	989
PERSISTENT SYS	Neutral	5896.7	5804	5712	5542	6066	6236	6328
PETRONET LNG LTD	Positive	325.4	320	315	309	331	337	342
PI INDUSTRIES	Negative	3519.85	3476	3432	3360	3592	3664	3708
PIDILITE INDS	Negative	2749.7	2721	2693	2646	2796	2843	2871
PIRAMAL ENTERPRI	Negative	1009.85	998	986	969	1028	1044	1057
POLICY BAZAR	Negative	1651.45	1611	1570	1499	1723	1794	1834
POLYCAB INDIA LT	Negative	6559.65	6450	6341	6155	6746	6931	7041
POONAWALA	Positive	323.85	317	311	304	330	337	343
POWER FINANCE	Negative	427.9	423	417	409	436	445	450
POWER GRID CORP	Neutral	302.35	300	297	292	309	313	317
PRESTIGE	Negative	1388.9	1354	1318	1254	1454	1518	1554
PUNJAB NATL BANK	Neutral	100.32	100	99	98	103	103	105
PVR INOX LTD	Negative	1077.4	1064	1052	1029	1099	1122	1134
RAMCO CEMENT/THE	Positive	871.05	861	852	835	887	904	913
RBL BANK LTD	Positive	158.27	156	152	149	162	164	168
REC LTD	Negative	476.45	471	464	454	488	498	505



Scrip Name	Trend	Close	S1	S2	S3	R1	R2	R3
RELIANCE INDS	Negative	1273.7	1259	1243	1216	1302	1329	1345
SBI CARDS & PAYM	Positive	762.6	749	736	725	772	782	795
SBI LIFE INSURAN	Negative	1466.55	1450	1432	1404	1496	1524	1542
SHREE CEMENT	Positive	25105	24894	24682	24354	25434	25762	25974
SHRIRAM FINANCE	Positive	520.3	513	505	496	531	539	548
SIEMENS LTD	Negative	5923.6	5838	5752	5591	6085	6246	6333
SJVN	Neutral	98.9	98	96	94	102	104	106
SONACOMS	Negative	556.4	550	543	531	570	581	589
SRF LTD	Neutral	2575.15	2554	2532	2493	2615	2654	2675
STATE BANK IND	Negative	759.05	749	738	720	778	796	807
STEEL AUTHORITY	Positive	109.88	108	107	105	112	113	115
SUN PHARMA INDU	Neutral	1762.7	1746	1730	1700	1793	1822	1839
SUN TV NETWORK	Positive	644.35	639	632	622	656	666	673
SUPREMEIND	Negative	3947.95	3902	3855	3779	4025	4101	4148
SYNGENE INTERNAT	Positive	834.45	826	817	810	843	851	860
TATA CHEMICALS	Neutral	960.05	950	939	922	978	995	1006
ΤΑΤΑ COMM	Positive	1697.05	1672	1647	1609	1735	1773	1798
TATA CONSULTANCY	Negative	4035.85	4007	3978	3926	4088	4140	4169
TATA CONSUMER PR	Positive	972.1	960	949	940	980	989	1000
TATAELXSI	Positive	6153.95	6105	6055	5970	6240	6325	6375
TATA MOTORS LTD	Neutral	760.75	751	741	723	780	797	808
TATA POWER CO	Negative	365.9	362	358	351	373	380	384
TATA STEEL LTD	Positive	129.7	128	127	124	131	133	134
TECH MAHINDRA LT	Positive	1640.5	1616	1593	1549	1684	1727	1751
TIINDIA	Positive	3380.25	3323	3267	3186	3460	3541	3597
TITAN CO LTD	Neutral	3353.35	3321	3289	3244	3399	3445	3476
TORRENT PHARMA	Positive	3162	3135	3109	3074	3195	3229	3255
TRENT LTD	Negative	5736.95	5603	5470	5217	5989	6242	6374



Scrip Name	Trend	Close	S1	S2	S3	R1	R2	R3
TVS MOTOR CO LTD	Positive	2291.9	2274	2256	2229	2318	2344	2362
ULTRATECH CEMENT	Positive	10667.8	10550	10433	10224	10876	11085	11202
UNIONBANK	Positive	109.53	107	107	104	111	114	114
UNITED BREWERIES	Positive	2064.5	2041	2017	1978	2105	2144	2168
UNITED SPIRITS	Neutral	1437.95	1422	1408	1382	1463	1488	1503
UPL LTD	Neutral	545.5	540	534	524	557	566	573
VBL	Neutral	541.5	533	524	509	557	572	581
VEDANTA LTD	Positive	453.9	448	443	433	463	473	478
VODAFONE IDEA LT	Negative	9.36	10	9	9	11	11	11
VOLTAS LTD	Negative	1504.35	1483	1463	1425	1542	1579	1600
WIPRO LTD	Positive	298.35	296	293	288	304	309	312
YESBANK	Neutral	18.5	19	18	18	20	20	20
ZOMATO	Negative	214.55	205	197	186	224	235	243
ZEE ENTERTAINMEN	Neutral	120.6	120	118	116	124	126	128
ZYDUS LIFESCIENC	Neutral	985.9	978	969	955	1001	1015	1023

Gladiators Stocks: Open Recommendations



Date	Scrip Name	CMP	Strategy	Recommendations Range	Target	Stoploss	Time Frame
3-Jan-25	Titan	3353	Buy	3390-3450	3830	3220	3 Months
2-Jan-25	JK Cement	4600	Buy	4640-4720	5330	4230	3 Months
2-Jan-25	HAL	4050	Buy	4140-4210	4685	3665	3 Months
3-Dec-24	SBI	759	Buy	830-852	950	787	3 Months

All the recommedations are in Cash segment

Back to Top

Product Guidelines...



- In case of intraday stock recommendations, execute the trade within +/- 0.25% of the recommended range provided in the report. The stock recommendation has to be executed after the first 5 minutes of trade and only up to 11:00 am. In case of Nifty future execute after the first 5 minutes of trade and up to 03:00 pm
- In case of positional recommendations, execute the recommendations in the range provided in the report
- Once the recommendation is executed, it is advisable to maintain strict stop loss as provided in the report. For
 positional recommendation maintain stop loss on daily closing basis
- We adapt a trading strategy of booking 50% profit when the position is in profit by 4-5% and trail stop loss on remaining position to the entry point (In case of positional stock recommendations)
- In case of intra day Nifty futures recommendation, once recommendation is activated, consider booking 50% profit near 1st Target (tolerance of 3 points) and trail stop loss to cost for remaining positions
- If the recommended intra day stock hits the target price before getting activated, then it is considered not initiated
- The Intra day recommendations are valid only for the day and should be squared off by 15:10 hrs. The positional
 recommendations are valid only for the prescribed period and are to be squared off at the end of mentioned period
 unless communicated otherwise through separate mail or on i-click to gain page
- Only stocks in derivatives segment have been considered for intra day recommendations
- Medium to long-term prospects of a stock does not have any bearing on the intra day view

Trading portfolio allocation

- It is recommended to spread out the trading corpus in a proportionate manner between the various technical research products
- Please avoid allocating the entire trading corpus to a single stock or a single product segment
- Within each product segment it is advisable to allocate equal amount to each recommendation
- For example: The 'Momentum Pick' product carries 2 to 4 intraday recommendations. It is advisable to allocate equal amount to each recommendation

Recommended product wise portfolio allocation



Product		ations Max allocation In 1 Stock	Number of Calls	Return Objective	Duration
Momentum Picks Intraday	5- 10%	30-50%	2 Stocks	1-2%	Intraday
Momentum Picks Positional	s- 25%	8-10%	8-10 Per Month	5-8%	14 Days
Gladiator Stocks	35%	10-13%	Opportunity Based	15-20%	6 Months
Yearly Technical	25%	12-15%	7-9 Per Year	20-30%	1 Year
Cash	5%				
	100%				

-

Candlesticks Glossary



Candlestick patterns describe the market sentiment for the specified period. Some of the formations suggest reversal of sentiment (trend) and, therefore, are important for a chart reader. By themselves, the patterns do not carry any price target but only an indication of change in market behaviour. More importance needs to be given to the placement of the pattern within larger trend

Morning Star: Potential bottom reversal pattern made of three candle lines. The first sizeable black candle reflects a market in which the bears are in complete charge. The next candle line--the small real body--shows a slight diminution of the bearish force. The white candle that makes up the last part of the morning star visually displays the bulls are gaining the upper hand. Lowest low amongst three candles becomes technical support

Bullish Engulfing Line: A potential bottom reversal pattern. This pattern typically appears at the culmination of a decline or downtrend. The market falls, and a black candle forms (ideally a small black candle). Next, a white real body wraps around the prior session's black body. Low of the pattern becomes short term support for prices

Piercing Line: Potential bottom reversal pattern. A black body forms in the downtrend. The market continues moving south on the next session's open but that session culminates in a white real body that closes (e.g. pierces) than half way or more into the prior black body. Lowest low between two candles is referred to as technical support for prices

Hammer: A candlestick line which, during a downtrend, has a very long lower shadow and small real body (black or white) at the top end of the session's range. There should be no, or a very small, upper shadow. Pattern suggests buying support during declines and needs confirmation in terms of sustainability of prices above head of the Hammer in following session

Evening Star: Potential Top reversal pattern made of three candle lines. Comparable with a traffic signal. First white candle reflects a market in bullish trend. The next candle line--the small real body—warns waning momentum. The black candle that completes the evening star visually exhibits that prior up trend has stopped or reversed

Bearish Engulfing Line: Potential top reversal signal. This two-candlestick pattern emerges during a rally. A black candle real body wraps around a white real body (classically a small white candle) Highest high between two candles becomes resistance level for prices for future reference

Dark Cloud cover: A dark cloud cover forms a top reversal pattern. The first session should be a strong, white real body. The second session's price opens over the prior session's high (or above the prior session's close). By the end of the second session, it closes near the low of the session and should fall well into the prior session's white body. Pattern suggests that market has a poor chance of rising immediately

Shooting Star: A single candlestick line during a rally in which there is a small real body (white or black) at the bottom end of the session's range and a very long upper shadow. The candle line should also have little or no lower shadow. Pattern suggest the trouble for prices overhead

Continuation Patterns: Other than widely known Candlestick reversal patterns discussed above, there are numerous patterns mentioned in literature on Candlestick which describe the continuation of existing sentiments i.e. bullish or bearish. We have refrained from mentioning names of these patterns to avoid confusion. However, the remark Continuation Pattern refers to bullish or bearish candlestick patterns which suggest continuation of existing trend





Pankaj Pandey

Head – Research

pankaj.pandey@icicisecurities.com

ICICI Direct Research Desk, ICICI Securities Limited, Third Floor, Brillanto House, Road No 13, MIDC, Andheri (East) Mumbai – 400 093 research@icicidirect.com

Disclaimer



We/l, Dharmesh Shah, Ninad Tamhanekar, Vinayak Parmar, Pratik Raja, Sachin Sarvade Research Analysts ,authors and the names subscribed to this report, hereby certify that all of the views expressed in this research report accurately reflect our views about the subject issuer(s) or securities. We also certify that no part of our compensation was ,is ,or will be directly or indirectly related to the specific recommendation(s) or view(s) in this report. Analysts are not registered as research analysts by FINRA and are not associated persons of the ICICISecurities Inc. It is also confirmed that above mentioned Analysts of this report have not receive dany compensation from the companies mentioned in the report in the preceding twelve months and do not serve as an officer, direct or or employee of the companies mentioned in the report.

Terms & conditions and other disclosures:

ICICI Securities Limited (ICICI Securities) is a full-service, integrated investment banking and is, inter alia, engaged in the business of stock brokering and distribution of financial products.

ICICI Securities is Sebi registered stock broker, merchant banker, investment adviser, portfolio manager and Research Analyst. ICICI Securities is registered with Insurance Regulatory Development Authority of India Limited (IRDAI) as a composite corporate agent and with PFRDA as a Point of Presence. ICICI Securities Limited Research Analyst SEBI Registration Number – INH00000990. ICICI Securities Limited SEBI Registration is INZ00183631 for stock broker. Registered Office Address: ICICI Venture House, Appasaheb Marathe Marg, Prabhadevi, Mumbai - 400 025. CIN: L67120MH1995PLC086241, Tel: (91 22) 6807 7100. ICICI Securities is a subsidiary of ICICI Bank which is India's largest private sector bank and has its various subsidiaries engaged in businesses of housing finance, asset management, life insurance, venture capital fund management, etc. ("associates"), the details in respect of which are available on www.icicibank.com. Investments in securities market are subject to market risks. Read all the related documents carefully before investing.

Registration granted by Sebi and certification from NISM in no way guarantee performance of the intermediary or provide any assurance of returns to investors. None of the research recommendations promise or guarantee any assured, minimum or risk-free return to the investors.

Name of the Compliance officer (Research Analyst): Mr. Atul Agrawal

Contact number: 022-40701000 E-mail Address: complianceofficer@icicisecurities.com

For any queries or grievances: Mr. Bhavesh Soni Email address: headservicequality@icicidirect.com Contact Number: 18601231122

Recommendation in reports based on technical and derivative analysis centre on studying charts of a stock's price movement, outstanding positions, trading volume etc as opposed to focusing on a company's fundamentals and, as such, may not match with the recommendation in fundamental reports. Investors may visit icicidirect.com to view the Fundamental and Technical Research Reports. Our proprietary trading and investment businesses may make investment decisions that are inconsistent with the recommendations expressed herein.

ICICI Securities Limited has two independent equity research groups: Institutional Research and Retail Research. This report has been prepared by the Retail Research. The views and opinions expressed in this document may or may not match or may be contrary with the views, estimates, rating, target price of the Institutional Research.

The information and opinions in this report have been prepared by ICICI Securities and are subject to change without any notice. The report and information contained herein is strictly confidential and meant solely for the selected recipient and may not be altered in any way, transmitted to, copied or distributed, in part or in whole, to any other person or to the media or reproduced in any form, without prior written consent of ICICI Securities. While we would endeavour to update the information herein on a reasonable basis, ICICI Securities is under no obligation to update or keep the information current. Also, there may be regulatory, compliance or other reasons that may prevent ICICI Securities from doing so. Non-rated securities indicate that rating on a particular security has been suspended temporarily and such suspension is in compliance with applicable regulations and/or ICICI Securities policies, in circumstances where ICICI Securities might be acting in an advisory capacity to this company, or in certain other circumstances.

This report is based on information obtained from public sources and sources believed to be reliable, but no independent verification has been made nor is its accuracy or completeness guaranteed. This report and information herein is solely for informational purpose and shall not be used or considered as an offer document or solicitation of offer to buy or sell or subscribe for securities or other financial instruments. Though disseminated to all the customers simultaneously, not all customers may receive this report at the same time. ICICI Securities will not treat recipients as customers by virtue of their receiving this report. Nothing in this report constitutes investment, legal, accounting and tax advice or a representation that any investment or strategy is suitable or appropriate to your specific circumstances. The securities discussed and opinions expressed in this report may not be suitable for all investors, who must make their own investment decisions, based on their own investment objectives, financial positions and needs of specific recipient. This may not be taken in substitution for the exercise of independent judgment by any recipient. The recipient should independently evaluate the investment risks. The value and return on investment may vary because of changes in interest rates, foreign exchange rates or any other reason. ICICI Securities accepts no liabilities whatsoever for any loss or damage of any kind arising out of the use of this report. Past performance is not necessarily a guide to future performance. Investors and evalues to change without no understand the risks associated before investing in the securities markets. Actual results may differ materially from those set forth in projections. Forward-looking statements are not predictions and may be subject to change without notice.

ICICI Securities or its associates might have managed or co-managed public offering of securities for the subject company or might have been mandated by the subject company for any other assignment in the past twelve months.

ICICI Securities or its associates might have received any compensation from the companies mentioned in the report during the period preceding twelve months from the date of this report for services in respect of managing or co-managing public offerings, corporate finance, investment banking, brokerage services or other advisory service in a merger or specific transaction.

ICICI Securities or its associates might have received any compensation for products or services other than investment banking or merchant banking or brokerage services from the companies mentioned in the report in the past twelve months.

ICICI Securities encourages independence in research report preparation and strives to minimize conflict in preparation of research report. ICICI Securities or its associates or its analysts did not receive any compensation or other benefits from the companies mentioned in the report or third party in connection with preparation of the research report. Accordingly, neither ICICI Securities nor Research Analysts and their relatives have any material conflict of interest at the time of publication of this report.

Compensation of our Research Analysts is not based on any specific merchant banking, investment banking or brokerage service transactions. ICICI Securities or its subsidiaries collectively or Research Analysts or their relatives do not own 1% or more of the equity securities of the Company mentioned in the report as of the last day of the month preceding the publication of the research report.

Since associates of ICICI Securities and ICICI Securities as a entity are engaged in various financial service businesses, they might have financial interests or actual/ beneficial ownership of one percent or more or other material conflict of interest various companies including the subject company/companies mentioned in this report.

ICICI Securities may have issued other reports that are inconsistent with and reach different conclusion from the information presented in this report. Neither the Research Analysts nor ICICI Securities have been engaged in market making activity for the companies mentioned in the report.

We submit that no material disciplinary action has been taken on ICICI Securities by any Regulatory Authority impacting Equity Research Analysis activities.

This report is not directed or intended for distribution to, or use by, any person or entity who is a citizen or resident of or located in any locality, state, country or other jurisdiction, where such distribution, publication, availability or use would be contrary to law, regulation or which would subject ICICI Securities and affiliates to any registration or licensing requirement within such jurisdiction. The securities described herein may or may not be eligible for sale in all jurisdictions or to certain category of investors. Persons in whose possession this document may come are required to inform themselves of and to observe such restriction.