



Key Indices Update

Indices	Close	Change (%)
Nifty	22055.70	0.15 🗷
Sensex	72748.42	0.14 🗷
Midcap	46501.65	ע 0.39
Smallcap	14762.15	ע 0.57

Trend Strength Indicator

Nifty 50 Stocks above 200 EMA	NSE Advance / Decline	
39	1184/1328	

Key Data

Data	Current	Previous
Dow Jones	38,790.4	38,714.8
U.S. Dollar Index	103.6	103.5
Brent Crude (USD/BBL)	86.90	85.33
US 10Y Bond Yield (%)	4.33	4.31
India 10Y Bond Yield (%)	7.09	7.06

Sectoral Data

Sector	Close	Change (%)
Banking	46619.65	0.05 🗷
Auto	20451.35	1.28 🗷
Energy	37816.75	0.62 7
Finservice	22257.85	لا 80.0
FMCG	53921.15	0.43 🗵
IT	36860.50	ו 1.71
Media	1843.05	1.13 🗷
Metal	7979.35	2.26 🗷
Pharma	18814.40	0.51 🗷
Realty	839.10	1.08 🗷

Flls F&O Data

Sector	Buy/Sell	Change in OI
Index Futures	-178.61	1.82%
Index Options	-17652.98	-1.75%
Stock Futures	-606.50	0.21%
Stock Options	1286.77	4.79%

FII & DII Cash Segment (₹ in cr)

Category	Amount	MTD	YTD	
FII	-2051	7672	-44787	
DII	2261	29729	83039	

Fundamental

Refer Page 02

MAR 19. 2024

Stock for Investment

Stock Name	Sector	*CMP (₹)	^TP (₹)	Upside
MCDOWELL-N	Beverages	1,108	1,351	21.9%

^Time horizon - 9-12 Months

*CMP as on Mar 18, 2024

Top News

- + Aditya Birla Sun Life AMC informed that its promotors Aditya Birla Capital and Sun Life AMC Investments propose to sell up to 2.01cr equity share.
- + HG Infra Engineering informed that Jodhpur Vidyut Vitran Nigam has issued letters of award for Rs 1,026cr.

Technical

Refer Page 03-04

- Nifty started the week with modest gains amid volatility, in continuation of the recent pause.
- + Mixed trend on the sectoral front kept the traders occupied wherein metal, auto and energy were among the top gainers while IT and FMCG witnessed profit taking.
- + The **recent price action** in Nifty shows **indecisiveness** among the participants.
- ★ Stock of the Day DRREDDY.

Derivatives

Refer Page 05-06

- + A subdued activity from FIIs desk as they were marginal sellers in Index & Stock Futures.
- + Nifty futures **added** 3.1% in its OI whereas no change in Banknifty futures OI.
- Some rise in IVs indicating disbelief; Nifty @ 14.1% & Banknifty @ 18.1%.
- + A rise in PCR-OI for Banknifty as a meaningful Put addition was seen in lower strikes.
- + Shorts formed in APOLLOTYRE, AMBUJACEM, COFORGE, ADANIPORTS & MCX.





Fundamental

Top **News**

01

Tata Steel informed that **Tata Steel UK** has decided to **cease operations** of the **Coke Ovens** at the **Port Talbot plant, in Wales**, following a **deterioration** of **operational stability**. Tata Steel UK will **increase imports** of **coke** to **offset the impact** of the coke oven closures.

- 02
- Aditya Birla Sun Life AMC informed that its promotors Aditya Birla Capital and Sun Life (India) AMC Investments propose to sell up to 2.01cr equity share representing 7% of the issued and paid-up equity share with a floor price of Rs 450/share. It will additionally have an option to sell up to 1.29cr equity shares representing 4.5% of the share capital of the company.
- 03
- **Sonata Software** announced that it has signed a **joint Go-to-Market agreement** with **Zones.** Under the **five-year partnership**, they will support **cost efficiency** and **data optimization** through joint offerings and delivery of **industry-specific solutions**. It will enable customers to **modernize** their **technology footprint** and realize the benefits of moving to the cloud.
- 04
- **IRCTC** announced that the company approved the total **project cost** of **Rs 187.2cr** plus applicable taxes towards procurement of **ICT Infrastructure** for setting up the **Disaster Recovery site** for **NGET System** at **PRS Data Center** at **Secunderabad** for a period of **5 years**, which includes **capex** of **Rs. 92.8cr** including applicable taxes.
- 05

HG Infra Engineering informed that Jodhpur Vidyut Vitran Nigam has issued letters of award to Stockwell Solar Services JV consortium with HG Infra Engineering for 4 projects of solar business worth Rs 1,026cr. The time period for execution of the projects is 12 months.

Stock for Investment

United Spirits Ltd.

Stock Symbol	MCDOWELL-N
Sector	Beverages
*CMP (₹)	1,108
^Target Price (₹)	1,351
Upside	21.9%

- + United Spirits is promoted by global leader Diageo PLC which is involved in manufacturing, sale and distribution of alcohol and has comprehensive portfolio of 80+ brands of spirits.
- + Its Q3FY24 net revenue grew by 7.5% YoY to Rs 2,989 Cr while realizations were up by 9.5% YoY to Rs 1,814/case. EBITDA grew by 33.6% YoY to Rs 491 Cr, while margin expanded by 321bps on the back on premium consumption. Adj. PAT was higher by 33.1% YoY to Rs 348 Cr.
- Over the years it has focused on scaling the volume of its premium category P&A segment while it has sold off its non-core brands. This strategic shift has resulted in P&A segment to account for ~81.2% of its overall volume and consistent realization expansion.
- + It has **reduced** its **debt over** the **last few years** and has **started distributing dividends** to its shareholders while it also **maintains healthy return ratios** making it an attractive proposition in its segment.
- + Financially, we estimate its **revenue/EBITDA/PAT** to grow at a CAGR of **10.5%/21%/18.9%** over **FY23-26E**. We recommend a **Buy** on the stock with a target price of **Rs. 1,351**.

*CMP as on Mar 18, 2024

*Time horizon - 9-12 Months





Technicals

Tussle in on. Limit positions and wait for clarity.

NIFTY	S1
22055.70 🗷 32.35 (0.15%)	2185

S1	\$2	R1	R2
21850	21700	22100	22250



- + Nifty started the week with modest gains amid volatility, in continuation of the recent pause.
- Mixed trend on the sectoral front kept the traders occupied wherein metal, auto and energy were among the top gainers while IT and FMCG witnessed profit taking.
- + The **recent price action** in Nifty shows **indecisiveness** among the participants.
- We thus feel it is prudent to limit positions in the current scenario and wait for clarity over the next directional move.

BANKNIFTY	S1	S2	R1	R2
46575.90 🗵 18.20 (0.04%)	46300	45800	46900	47300



- + Banking index recoupled its early losses and finally settled on a flat note.
- Mixed trend continued among the banking participants. Wherein Axis Bank and ICICI bank capped the damage. Whereas HDFC Bank and Indusind Bank remained subdued.
- It witnessed a breakdown below the support zone 46300 but recovered strongly from the lows and closed above the same.
- + Thus we believe index to witness oversold bounce until index breaks 46300 zone decisively.





Technicals

Stock of the day	Recom.	СМР (₹)	Range*	SL	Target
DRREEDY	BUY 6400 CE	70.15	65-70	30	130



- + DRREDDY has been in a steady uptrend from last more than 3 months and currently price oscillating near record high levels.
- + It witnessed a **renewed buying interest** after **registering a breakout** from multi month **corrective phase**.
- Following price action and bullish positioning of the momentum indicator suggests price to resume its prior trend.
- + We thus recommend creating longs through the Call option.

Momentum Stocks Midcap

Name	Price	Price %
LODHA	1081.35	7.71 🗷
FINPIPE	226.40	6.07 🗷
MEDANTA	1185.15	5.73 🗷
ZENSARTECH	583.55	5.31 🗷
AVANTIFEED	508.50	5.23 7

Name	Price	Price %	_
GRASIM	2203.10	0.27 🗷	B
IGL	409.95	لا 0.63	ge B Break
BATAINDIA	1377.25	لا 0.95	akdowr
TORNTPHARM	2563.25	וע 1.20) U
EICHERMOT	3699.70	וע 1.23	

- 13
ers
.⊆
ρ
0
F&C
5
0
Ō

Name	Price	Price %
TATASTEEL	149.70	5.65 🗷
JINDALSTEL	808.00	5.24 7
SAIL	125.95	3.49 🗷
BHEL	224.30	3.48 🗷
TATAPOWER	392.75	3.15 🗷

Name	Price	Price %	_
COFORGE	5697.15	لا 6.85	
BSOFT	727.15	3.78 ڬ	
APOLLOTYRE	458.10	3.14 كا	
MRF	137012.75	3.04 كا	
PERSISTENT	8179.35	3.00 ⊿	

S
g
Ķ
4
<u>s</u>
3
Ω

Name	Price	Price %
AARTIIND	645.35	1.65 🗷
GODREJCP	1241.70	2.39 7
PIDILITIND	2925.25	2.00 7
TATAPOWER	392.75	3.15 🗷
TATASTEEL	149.70	5.65 🗷

Name	Price	Price %	
APOLLOTYRE	458.10	צ 3.14	Веап
HINDPETRO	461.15	1.64 🗵	risn
INDHOTEL	552.90	וב 1.67	Cha
JUBLFOOD	440.65	ו.54 צ	Idris
RECLTD	436.25	لا 2.34	





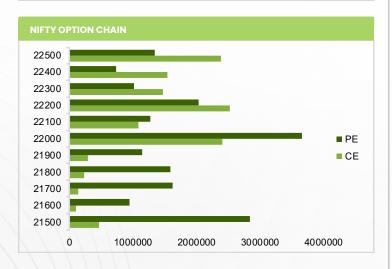
Derivatives

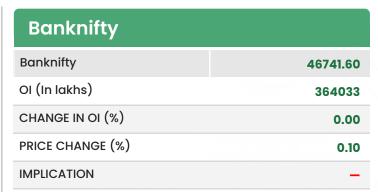
Nifty futures added 3% OI. Stay Light & Wait for a clear direction to Emerge!!

Nifty	
Nifty	22135.45
OI (In contracts)	332578
CHANGE IN OI (%)	3.10
PRICE CHANGE (%)	0.00
IMPLICATION	LONG BUILDUP

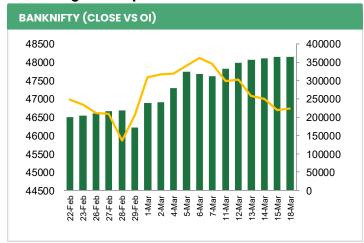
- + Nifty futures closed above VWAP of 22,119 with an addition of 3.1% OI. Some rise in IVs seen; now at 14.1%.
- Amid its ongoing trend, Index consolidated in a range and settled with marginal gains. Meanwhile some OI addition was seen in its futures. A mixed participation from the majors where METAL, AUTO & ENERGY were the top gainers. With no major change in stance from stronger hands and Index heavyweights showing mixed trends, we would advocate to Stay Light and wait for a clear trend to emerge.

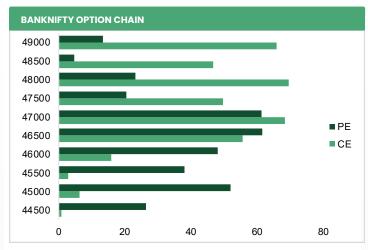






- → Banknifty futures closed above VWAP of 46,653 with no change in Ol. Plentiful Put addition seen in Near strikes.
- → Banking Index tested 46,000 but witnessed a decent bounce thereafter and managed to close on a flattish note. A mixed participation from the majors was visible where AXISBANK gained the most. Though the index gradually drifting lower, the undertone pointing otherwise. We believe it's reasonable to Hold on for Fresh Positions and Be Positively biased being Stock Specific.









Derivatives

	Symbol	Price	Price %	OI	OI %
_	GODREJCP	1245.95	2.3	11941	6.4
	ZYDUSLIFE	995.05	0.6	9003	5.6
	OFSS	8648.15	1.9	6179	4.8
	CANBK	555.25	0.7	20525	4.7
	BAJAJ-AUTO	8510.5	1.9	20708	3.9

Price	Price %	OI	OI %
5708.45	-7.1	10780	14.3
2020.45	-0.6	7185	9.1
459.95	-2.8	9514	8.6
3114.7	-0.9	67377	7.6
1268.85	-1.6	61275	7.6
	5708.45 2020.45 459.95 3114.7	5708.45 -7.1 2020.45 -0.6 459.95 -2.8 3114.7 -0.9	5708.45

Stock Dynamics

- + GODREJCP managed to trade on a positive note while adding 6.4% OI. Maintain a positive bias keeping 1210 as a stop.
- → ZYDUSLIFE continued to trade within a narrow range while adding 5.6% OI. Wait for the stock to hold above 1010 for creating Fresh Longs.
- OFSS witnessed a breakout with 4.8 % OI addition. Continue maintaining a positive bias while keeping a stop at 8435.
- + CANBK traded in a narrow range with 4.7% OI addition. Wait for clear direction to emerge in the stock.
- + BAJAJ-AUTO added 3.9% OI and traded with a positive bias. Hold existing longs with a stop at 8280.
- COFORGE witnessed further weakness with addition of around 14.3% shorts. Maintain a sell on rise approach.
- LALPATHLAB witnessed further weakness with addition of 9.1% shorts. Avoid Fresh positions.

Symbol	Price	Price %	OI	OI %
ADANIENT	3114.7	-0.9	67377	7.6
ADANIPORTS	1268.9	-1.6	61275	7.6
APOLLOHOSP	6142.7	2.1	19373	-2.5
ASIANPAINT	2846.3	-1.1	40190	3.9
AXISBANK	1064.8	1.3	79624	-2.4
BAJAJ-AUTO	8510.5	1.9	20708	3.9
BAJAJFINSV	1579.4	0.0	20378	-0.4
BAJFINANCE	6518.6	-0.1	70727	-1.3
BHARTIARTL	1226.4	0.3	37267	-0.2
BPCL	583.5	-0.6	15788	-2.5
BRITANNIA	4991.1	0.0	11557	0.1
CIPLA	1493.0	0.1	15472	-0.1
COALINDIA	422.9	1.4	29433	-1.8
DIVISLAB	3512.0	0.3	19052	-1.7
DRREDDY	6351.6	0.7	16257	-1.6
EICHERMOT	3714.3	-1.1	21034	1.9
GRASIM	2204.4	0.3	15159	0.4
HCLTECH	1643.6	-0.6	21872	-0.4
HDFCBANK	1451.2	-0.3	354502	0.8
HDFCLIFE	635.0	0.1	23791	0.8
HEROMOTOCO	4564.6	-0.5	13319	-0.4
HINDALCO	533.5	0.0	26992	-1.1
HINDUNILVR	2308.4	-1.3	48492	3.6
ICICIBANK	1084.2	0.3	113035	1.2
INDUSINDBK	1486.8	-0.1	49677	0.2

Symbol	Price	Price %	OI	OI %
INFY	1607.0	-2.1	78420	3.6
ITC	451.8	-0.4	80162	2.4
JSWSTEEL	844.1	2.9	29300	1.1
KOTAKBANK	1846.5	-0.1	89956	-0.5
LT	3397.2	0.6	53787	1.0
LTIM	5726.9	-0.8	18654	1.5
M&M	1675.6	3.1	43801	1.7
MARUTI	10655.9	1.3	51799	1.9
NESTLEIND	24935.7	-0.9	12756	0.6
NTPC	286.4	0.1	35093	3.4
ONGC	196.9	0.8	23962	-1.5
POWERGRID	229.8	-0.5	18721	1.8
RELIANCE	2465.1	1.2	166226	-1.8
SBILIFE	1470.1	-0.9	11804	1.3
SBIN	616.8	-0.1	68218	3.3
SUNPHARMA	1239.6	1.2	19783	-1.3
TATACONSUM	952.7	-2.1	11547	2.5
TATAMOTORS	718.8	2.5	46778	-2.2
TATASTEEL	130.0	5.3	50610	-9.3
TCS	3644.5	-2.0	77664	-0.5
TECHM	1232.2	-1.1	22355	-0.7
TITAN	3645.2	-1.6	30292	2.7
ULTRACEMCO	9422.7	-0.3	21796	1.2
UPL	587.1	-1.9	31300	4.3
WIPRO	425.0	-1.4	33762	1.1





Research Team

Name	Email ID
Siddarth Bhamre	siddarth.bhamre@religare.com
Ajit Mishra	ajit.mishra@religare.com
Nirvi Ashar	nirvi.ashar@religare.com
Gaurav Arora	gaurav.arora3@religare.com
Akshay Tiwari	akshay.tiwari@religare.com
Abhijeet Banerjee	abhijeet.banerjee@religare.com
Gaurav Sharma	gauravsharma2@religare.com
Rohan Shah	rohan.shah@religare.com
Riddhika Mirajkar	riddhika.mirajkar@religare.com
Ashwani Harit	ashwani.harit@religare.com





Disclaimer

Before you use this research report, please ensure to go through the disclosure inter-alia as required under Securities and Exchange Board of India (Research Analysts) Regulations, 2014 and Research Disclaimer at the following link: https://www.religareonline.com/disclaimer

Specific analyst(s) specific disclosure(s) inter-alia as required under Securities and Exchange Board of India (Research Analysts) Regulations, 2014 is/are as under:

Statements on ownership and material conflicts of interest, compensation—Research Analyst (RA) [Please note that only in case of multiple RAs, if in the event answers differ inter-se between the RAs, then RA specific answer with respect to questions under F(a) to F(j) below, are given separately]:

S. No.	Statement		Answer	
		Yes	No	
	I/we or any of my/our relative has any financial interest in the subject company? [If answer is yes, nature of Interest is given below this table]		No	
	I/we or any of my/our relatives, have actual/beneficial ownership of one percent. or more securities of the subject company, at the end of the month immediately preceding the date of publication of the research report or date of the public appearance?		No	
	I/we or any of my/our relative, has any other material conflict of interest at the time of publication of the research report or at the time of public appearance?		No	
	I/we have received any compensation from the subject company in the past twelve months?		No	
	I/we have managed or co-managed public offering of securities for the subject company in the past twelve months?		No	
	I/we have received any compensation for brokerage services from the subject company in the past twelve months?		No	
	I/we have received any compensation for products or services other than brokerage services from the subject company in the past twelve months?		No	
	I/we have received any compensation or other benefits from the subject company or third party in connection with the research report?		No	
	I/we have served as an officer, director or employee of the subject company?		No	
	I/we have been engaged in market making activity for the subject company?		No	

Nature of Interest if answer to F(a) above is Yes:	Name(s) v	with Sianature(s	s) of RA(s)	

[Please note that only in case of multiple RAs and if the answers differ inter-se between the RAs, then RA specific answer with respect to questions under F(a) to F(j) above, are given below]

SS. No.	Name(s) of RA.	Signatures of RA	Serial Question of question which the signing RA needs to make a separate declaration / answer	Yes	No

Copyright in this document vests exclusively with RBL. This information should not be reproduced or redistributed or passed on directly or indirectly in any form to any other person or published, copied, in whole or in part, for any purpose, without prior written permission from RBL. We do not guarantee the integrity of any emails or attached files and are not responsible for any changes made to them by any other person.

No representations are being made about the performance or activities unless accompanied by data regarding performance, disclosures of all the risk factors, etc. and disclaimer that "Such representations are not indicative of future results