

October 25, 2023

Daily Currency & Commodities Outlook

Daily Recommendations						
Commodity/Index	Expiry	Action	Entry	Target	Stop Loss	Time Frame
Copper	November	Buy	705-705.5	712	701	Intraday
EURINR	October	Sell	88.08-88.10	87.70	88.30	Intraday

Research Analysts

Daily Snapshot



News and Developments

- Gold prices edged lower on Tuesday as stronger dollar weighed on the bullions. Also, stronger than expected US manufacturing restricted the upside in the bullions.
- The dollar index rebounded from its 1-month low and turned higher after stronger-than-expected U.S. manufacturing news pushed T-note yields higher. The US ISM manufacturing and Service PMI indicated expansion in the business activity
- Meanwhile, the yield on the US 10-year Treasury note breached the 5.0% on Monday, but retreated on Tuesday towards 4.82 mark.
- NYMEX crude oil fell more than 2% on Tuesday as investors recognized that
 the Israel-Hamas conflict is currently under control, leading to a reduction in
 the war-risk premium. Further, increasing probability of sanction suspension
 on Venezuela has also weighed on the oil prices. Meanwhile, larger than
 expected draw down in API crude oil stocks restricted the downside.
- Copper prices rebounded on Tuesday as the top metal consumer China approved fresh round of stimulus to support the economic recovery in the region. China's top parliament body approved a bill that will allow local governments to front-load part of their 2024 bond quotas and issuance of new sovereign debt, helping to shore up economic recovery.
- US natural gas futures gained more than 2% on forecasts for cooler US temperatures which would boost the heating demand. However, higher inventories and decline in U.S. electricity output has checked more upside in prices.

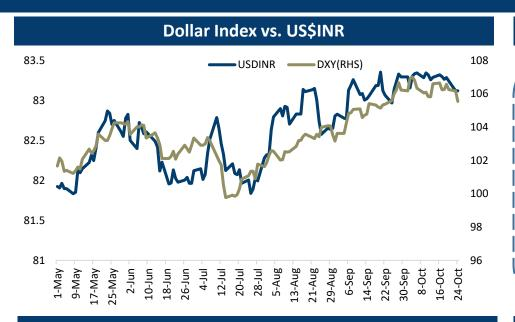
Price Performance					
Commodity	LTP (₹)	Change	LTP (\$)	Change	
Gold	60537	-0.10%	1970.97	-0.10%	
Silver	71786	-0.40%	22.92	-0.26%	
Copper	705.9	0.43%	8051.50	1.00%	
Aluminium	204.6	0.74%	2191.00	0.69%	
Zinc	220.9	0.32%	2442.50	0.93%	
Lead	185.8	-0.16%	2109.50	0.33%	
WTI Crude Oil	6974	-1.43%	83.74	-2.05%	
US Nat Gas	245.2	0.70%	2.97	1.54%	

Domestic Currencies						
Futures	Close	% Change	Open Interest	Change in Ol	Volume	Change in Vol
USDINR (27th Oct)	83.18	0.07%	5060160	-136231	1237177	-1116604
EURINR (27th oct)	88.24	0.21%	117620	-6017	136364	15903
CBPINR (27th Oct)	101.19	0.30%	138804	-18966	169231	-35562

Daily Strategy Follow-up						
Commodity/Index	Expiry	Action	Entry	Target	Stoploss	Comment
Copper	October	Sell	699-700	690	704	Exit in Loss
GBPINR	October	Buy	100.88-100.90	101.25	100.70	Not Initiated

Currency Outlook







Source: Bloomberg, Reuters, ICICI Direct Research

Rupee Outlook

- Rupee depreciated on Monday amid elevated US treasury yields and weak global market sentiments. Further, rupee tracked weakness in other Asian currencies
- Rupee is expected to depreciate today amid re-bounce in dollar. Dollar moved higher as fresh economic data from US showed resilience in economy. US business output ticked higher in October as manufacturing sector pulled out of 5-month contraction. However, sharp fall may be prevented on softening of crude oil prices and improved Asian market sentiments after China's top parliament approved 1-trillion yuan bond issue. USDINR is likely to rise back towards 83.25 level as long as it sustains above 83.00 levels

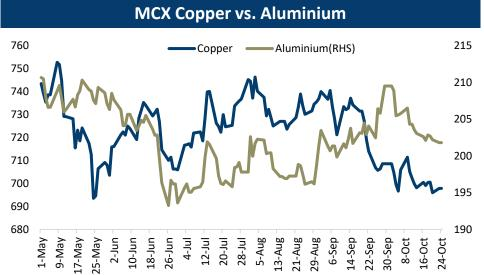
Euro and Pound Outlook

- Euro edged lower yesterday due to re-bounce in dollar and disappointing economic data from euro zone. Further, dovish comments from ECB President Lagarde hurt single currency. For today, EURUSD is likely to slip further towards 1.0540 levels as long as it remains below 1.0640 levels amid strong dollar and as weaker than expected economic data from euro zone raised concerns over economic health. Additionally, ECB President Lagarde said Eurozone economy faces stagnation for next few quarter. EURINR may move south towards 87.70 level as long as it stays below 88.30 levels
- Pound is expected to dive towards 1.2100 level amid strong dollar and weaker than expected economic data from Britain. Data showed UK labor market lost more steam and Business activity continued to deteriorate. GBPINR is likely to edged lower towards 100.50 level as long as it trades below 101.20 level.

Metal's Outlook







Bullion Outlook

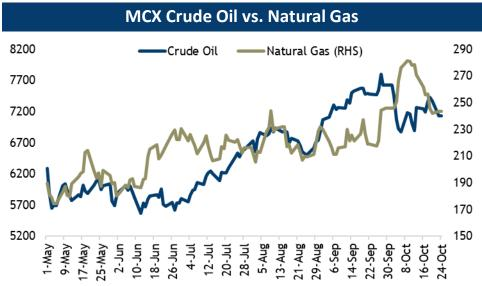
- Spot gold is likely face the resistance near \$1985 and weaken towards \$1955 amid strong dollar and ease in safe-haven buying. Delay in Israel's ground invasion in Gaza would diminish the safe haven appeal in the metal. Meanwhile, expectation of higher for longer interest rates in US could check the upside momentum in bullions. The CME Fed-watch tool indicates a 99% probability of no change in November. Meanwhile, investors will remain cautious ahead of speech from the Fed chair Powell
- MCX Gold prices is likely to dip towards 60000, as long as it trades below 60740. Only above 60740 it would again turn bullish.
- MCX Silver is expected to face the resistance near 72800 and move south towards 71000.

Base Metal Outlook

- Copper prices are expected hold to its gains after fresh stimulus measures from China. However, strong dollar and weaker manufacturing activity in Eurozone could limit its upside. Moreover, higher inventory levels in LME would also weigh on the metal prices.
- MCX Copper is likely to rise towards 714, as long as it holds above the 700 mark. A move above 714 would open the doors towards 720.
- MCX aluminium is expected to hold the support near 203 and move towards 206 mark.

Energy Outlook





8200 ——Crude Oil ——Natural Gas (RHS)	290
7700	270
7200	250
MAN	230
6700	210
6200	190
5700	
3700	170
	150
1-May 9-May 17-May 25-May 10-Jun 10-Jun 12-Jul 12-Jul 5-Aug 21-Aug 29-Aug 6-Sep 6-Sep 8-Oct 16-Oct	Ş
1 6 7 6 7 8 9 7 1 2 1 1 1 1 1 1 1 1 1 1 1 1 1 1 1 1 1	
1 2 1 1 2 2 1 2 8 1	7

	Daily C	ommodit	y Pivot Lev	/els	
Commodity	S2	S1	Pivot	R1	R2
Gold	59963	60250	60412	60699	60861
Silver	70705	71246	71543	72084	72381
Copper	697.1	701.5	704.4	708.8	711.7
Aluminium	201.3	202.9	203.9	205.5	206.5
Zinc	218.9	219.9	220.6	221.6	222.2
Lead	185.3	185.5	185.9	186.2	186.6
Crude Oil	6763	6869	6975	7081	7187
Nat Gas	239	242	245	248	251

Energy Outlook

- NYMEX Crude oil is expected find the floor near the \$82 mark and rebound towards \$87 level amid tighter US supplies. Further, uncertainty in the Middle east could also help the oil prices to recover some of its earlier losses. Meanwhile, stronger dollar and weaker economic numbers in the Eurozone would check its upside.
- MCX Crude oil November is likely to find support near 6800 and rebound towards 7100
- MCX Natural gas November is expected to hold the key support of 270 and move north towards 280 amid forecast of cooler temperature in some parts of US.

Daily Currency Pivot Levels						
Futures	S2	S 1	Pivot	R1	R2	
US\$INR (Oct)	83.07	83.12	83.16	83.21	83.25	
US\$INR (Nov)	83.15	83.20	83.23	83.29	83.32	
EURINR (Oct)	87.79	88.01	88.16	88.38	88.52	
EURINR (Nov)	87.99	88.20	88.34	88.56	88.70	
GBPINR (Oct)	100.84	101.02	101.17	101.35	101.50	
ŒPINR (Nov)	100.99	101.17	101.31	101.48	101.63	
JPYINR (Oct)	55.49	55.53	55.56	55.60	55.64	
JPYINR (Nov)	55.87	55.90	55.93	55.97	56.00	

Key Parameters



Major Currency Pairs					
Ourrencies	Close	Pvs. Close	% Change		
DXY	106.27	105.54	0.70%		
US\$INR	83.19	83.12	0.08%		
EURUSD	1.0590	1.0670	-0.75%		
EURINR	88.12	88.02	0.11%		
(BPUSD	1.2160	1.2249	-0.73%		
GBPINR	101.07	100.79	0.27%		

	10 year government - G	lobal Bonds Yi	elds
Country	Close	Pvs. Close	Change
India	7.379	7.363	0.016
US	4.823	4.850	-0.0273
Germany	2.828	2.874	-0.046
UK	4.539	4.599	-0.06
Japan	0.851	0.877	-0.026

US Crude Stocks Change (Barrels)						
Release Date	Time (IST)	Actual	Forecast			
10/18/2023	8:00 PM	-4.5M	-0.5M			
10/12/2023	8:00 PM	10.2M	-0.4M			
10/4/2023	8:00 PM	-2.2M	-0.1M			
9/27/2023	8:00 PM	-2.2M	-0.7M			
9/20/2023	8:00 PM	-2.1M	-1.3M			
9/13/2023	8:00 PM	4.0M	-2.2M			
9/7/2023	8:30 PM	-6.3M	-2.06M			

LME Warehouse Stocks (Tonnes)						
Current Stock	Change in Stock	% Change				
187475	-2975	-1.56%				
484450	-2000	-0.41%				
74650	-1600	-2.10%				
117175	1950	1.69%				
44880	18	0.04%				
	Ourrent Stock 187475 484450 74650 117175	Ourrent Stock Change in Stock 187475 -2975 484450 -2000 74650 -1600 117175 1950				

Economic Calendar



Date & Time (IST)	Country	Data & Events	Actual	Expected	Previous	Impact
Monday, October 23, 2023						
7:30 PM	Europe	Consumer Confidence	-18	-18	-18	Medium
Tuesday, October 24, 2023						
11:30 AM	UK	Claimant Count Change	20.4K	2.3K	0.9K	High
12:45 PM	Europe	French Flash Manufacturing PMI	42.6	44.4	44.2	High
1:00 PM	Europe	German Flash Manufacturing PMI	40.7	40.1	39.6	High
1:30 PM	Europe	Flash Manufacturing PMI	43.0	43.6	43.4	Medium
2:00 PM	UK	Flash Manufacturing PMI	45.2	44.7	44.3	High
7:15 PM	US	Flash Manufacturing PMI	50.0	49.5	49.8	High
7:15 PM	US	Flash Services PMI	50.9	49.9	50.1	High
7:30 PM	US	Richmond Manufacturing Index	3	3	5	Medium
Wednesday, October 25, 2023						
1:30 PM	Europe	German ifo Business Climate	-	85.9	85.7	High
7:30 PM	US	New Home Sales	-	684K	675K	Medium
8:00 PM	US	Crude Oil Inventories	-	-0.5M	-4.5M	Medium
Thursday, October 26, 2023						
5:45 PM	Europe	Main Refinancing Rate	-	4.50%	4.50%	High
6:00 PM	US	Advance GDP q/q	-	4.30%	2.10%	High
6:00 PM	US	Unemployment Claims	-	209K	198K	High
6:00 PM	US	Durable Goods Orders m/m	-	1.60%	0.10%	High
6:15 PM	Europe	ECB Press Conference	-	-	-	High
7:30 PM	US	Pending Home Sales m/m	-	-1.40%	-7.10%	Medium
Friday, October 27, 2023						
6:00 PM	US	Core PCE Price Index m/m	-	0.30%	0.10%	High
7:30 PM	US	Revised UoM Consumer Sentiment	-	63	63	High

Source: Bloomberg, Reuters, ICICI Direct Research





Pankaj Pandey Head – Research pankaj.pandey@icicisecurities.com

ICICI Direct Research Desk,

ICICI Securities Limited,

Third Floor, Brillanto House,

Road No 13, MIDC,

Andheri (East)

Mumbai – 400 093

research@icicidirect.com

Disclaimer



I/We, , Raj Deepak Singh BE, MBA (Finance), Saif Mukadam BSc, MMS (Finance), Anup Sahu BSc, MBA (Finance) Research Analysts, authors and the names subscribed to this report, hereby certify that all of the views expressed in this research report accurately reflect our views about the subject issuer(s) or securifies. We also certify that no part of our compensation was, is, or will be directly or indirectly related to the specific recommendation(s) or view(s) in this report. It is also confirmed that above mentioned Analysts of this report have not received any compensation from the companies mentioned in the report.

Terms & conditions and other disclosures:

ICICI Securities Limited (ICICI Securities) is a full-service, integrated investment banking and is, inter alia, engaged in the business of stock brokering and distribution of financial products.

ICICI Securities is Sebi registered stock broker, merchant banker, investment adviser, portfolio manager and Research Analyst. ICICI Securities is registered with Insurance Regulatory Development Authority of India Limited (IRDAI) as a composite corporate agent and with PFRDA as a Point of Presence. ICICI Securities Limited Research Analyst SEBI Registration Number – INH000000990. ICICI Securities Limited SEBI Registration is INZ000183631 for stock broker. Registered Office Address: ICICI Venture House, Appasaheb Marathe Marg, Prabhadevi, Mumbai - 400 025. CIN: L67120MH1995PLC086241, Tel: (91 22) 6807 7100. ICICI Securities is a subsidiary of ICICI Bank which is India's largest private sector bank and has its various subsidiaries engaged in businesses of housing finance, asset management, life insurance, general insurance, venture capital fund management, etc. ("associates"), the details in respect of which are available on www.icicibank.com.

Investments in securities market are subject to market risks. Read all the related documents carefully before investing.

Registration granted by Sebi and certification from NISM in no way guarantee performance of the intermediary or provide any assurance of returns to investors. None of the research recommendations promise or guarantee any assured, minimum or risk-free return to the investors.

Name of the Compliance officer (Research Analyst): Mr. Atul Agrawal Contact number: 022-40701000 E-mail Address: complianceofficer@icicisecurities.com

For any queries or grievances: Mr. Prabodh Avadhoot Email address: headservicequality@icicidirect.com Contact Number: 18601231122

ICICI Securities is one of the leading merchant bankers/ underwriters of securities and participate in virtually all securities trading markets in India. We and our associates might have investment banking and other business relationship with a significant percentage of companies covered by our Investment Research Department. ICICI Securities and its analysts, persons reporting to analysts and their relatives are generally prohibited from maintaining a financial interest in the securities or derivatives of any companies that the analysts cover.

Recommendation in reports based on technical and derivative analysis centre on studying charts of a stock's price movement, outstanding positions, trading volume etc as opposed to focusing on a company's fundamentals and, as such, may not match with the recommendation in fundamental reports. Investors may visit icicidirect.com to view the Fundamental and Technical Research Reports.

Our proprietary trading and investment businesses may make investment decisions that are inconsistent with the recommendations expressed herein.

The information and opinions in this report have been prepared by ICICI Securities and are subject to change without any notice. The report and information contained herein is strictly confidential and meant solely for the selected recipient and may not be altered in any way, transmitted to, copied or distributed, in part or in whole, to any other person or to the media or reproduced in any form, without prior written consent of ICICI Securities. While we would endeavour to update the information herein on a reasonable basis, ICICI Securities is under no obligation to update or keep the information current. Also, there may be regulatory, compliance or other reasons that may prevent ICICI Securities indicate that rating on a particular security has been suspended temporarily and such suspension is in compliance with applicable regulations and/or ICICI Securities might be acting in an advisory capacity to this company, or in certain other circumstances.

This report is based on information obtained from public sources and sources believed to be reliable, but no independent verification has been made nor is its accuracy or completeness guaranteed. This report and information herein is solely for informational purpose and shall not be used or considered as an offer document or solicitation of offer to buy or sell or subscribe for securities or other financial instruments. Though disseminated to all the customers simultaneously, not all customers may receive this report at the same time. ICICI Securities or other financial instruments. Though disseminated to all the customers simultaneously, not all customers may receive this report and proprise discussed and severable for securities or a representation that any investment or strategy is suitable or appropriate to your specific circumstances. The securities discussed and sexpressed in this report constitutes investment decisions, based on their own investment objectives, financial positions and needs of specific recipient. This may not be taken in substitution for the exercise of independent judgment by any recipient. The recipient should independently evaluate the investment risks. The value and return on investment may vary because of changes in interest rates, foreign exchange rates or any other reason. ICICI Securities accepts no liabilities whatsoever for any loss or damage of any kind arising out of the use of this report. Past performance is not necessarily a guide to future performance. Investors are advised to see Risk Disclosure Document to understand the risks associated before investing in the securities markets. Actual results may differ materially from those set forth in projections. Forward-looking statements are not predictions and may be subject to change without notice.

ICICI Securities or its associates might have managed or co-managed public offering of securities for the subject company or might have been mandated by the subject company for any other assignment in the past twelve months.

ICICI Securities or its associates might have received any compensation from the companies mentioned in the report during the period preceding twelve months from the date of this report for services in respect of managing or co-managing public offerings, corporate finance, investment banking or merchant banking, brokerage services or other advisory service in a merger or specific transaction.

ICICI Securities or its associates might have received any compensation for products or services other than investment banking or merchant banking or brokerage services from the companies mentioned in the report in the past twelve months.

ICICI Securities encourages independence in research report preparation and strives to minimize conflict in preparation of research report. ICICI Securities or its associates or its analysts did not receive any compensation or other benefits from the companies mentioned in the report or third party in connection with preparation of the research report. Accordingly, neither ICICI Securities nor Research Analysts and their relatives have any material conflict of interest at the time of publication of this report.

Compensation of our Research Analysts is not based on any specific merchant banking, investment banking or brokerage service transactions.

ICICI Securities or its subsidiaries collectively or Research Analysts or their relatives do not own 1% or more of the equity securities of the Company mentioned in the report as of the last day of the month preceding the publication of the research report.

Disclaimer



Since associates of ICICI Securities and ICICI Securities as an entity are engaged in various financial service businesses, they might have financial interests or actual/ beneficial ownership of one percent or more or other material conflict of interest in various companies including the subject company/companies mentioned in this report.

ICICI Securities may have issued other reports that are inconsistent with and reach different conclusion from the information presented in this report.

Neither the Research Analysts nor ICICI Securities have been engaged in market making activity for the companies mentioned in the report.

We submit that no material disciplinary action has been taken on ICICI Securities by any Regulatory Authority impacting Equity Research Analysis activities.

This report is not directed or intended for distribution to, or use by, any person or entity who is a citizen or resident of or located in any locality, state, country or other jurisdiction, where such distribution, publication, availability or use would be contrary to law, regulation or which would subject ICICI Securities and affiliates to any registration or licensing requirement within such jurisdiction. The securities described herein may or may not be eligible for sale in all jurisdictions or to certain category of investors. Persons in whose possession this document may come are required to inform themselves of and to observe such restriction.