



#### **Key Indices Update**

Indices	Close	Change (%)
Nifty	21951.15	1.11 كا
Sensex	72304.88	1.08 🗵
Midcap	48089.10	1.94 🗵
Smallcap	15875.15	لا 1.87

#### Trend Strength Indicator

Nifty 50 Stocks above 200 EMA	NSE Advance / Decline
41	431/2074

#### **Key Data**

Data	Current	Previous
Dow Jones	38,949.0	38,972.4
U.S. Dollar Index	103.97	103.83
Brent Crude (USD/BBL)	81.85	83.65
US 10Y Bond Yield (%)	4.27	4.30
India 10Y Bond Yield (%)	7.07	7.07

#### Sectoral Data

Sector	Close	Change (%)
Banking	45909.25	لا 1.46
Auto	20352.10	لا 2.10
Energy	38748.65	لا 2.30
Finservice	22055.05	لا 1.26
FMCG	53793.65	0.94 🗵
IT	37605.65	لا 0.70
Media	2067.70	3.50 🗵
Metal	7839.05	لا 2.02
Pharma	18918.75	لا 0.76
Realty	906.80	2.41 🗵

#### FIIs F&O Data

Sector	Buy/Sell	Change in OI
Index Futures	-242.96	0.63%
Index Options	-31106.70	27.10%
Stock Futures	-635.33	0.76%
Stock Options	387.54	-20.59%

#### FII & DII Cash Segment (₹ in cr)

Category	Amount	MTD	YTD
FII	-1879	-20049	-56027
DII	1827	26797	53540

### **Fundamental**

Refer Page 02

FEB 29, **2024** 

#### Stock for Investment

Stock Name	Sector	*CMP (₹)	^TP (₹)	Upside
CCL	FMCG	642	776	20.8%
^Time horizon - 9-12 Months			*CI	MP as on Feb 28, 2024

# Top News

- + Coal India announced that it has signed a joint venture agreement with BHEL to undertake Coal to Chemicals business.
- + Reliance Industries, Viacom 18 Media, and The Walt Disney Company signed an agreement to form JV that will combine the businesses of Viacom18 and Star India.

#### **Technical**

Refer Page 03-04

- + Nifty edged lower and lost over a percent, pressurized by weakness in the select heavyweights.
- + All the key sectors faced the heat wherein realty, energy and auto were among the top losers.
- + Nifty has again **reached its short term moving average** i.e. 20 DEMA and a **close below the 21,900 mark** would **change the bias**.
- + Stock of the Day KOTAKBANK.

## Derivatives

Refer Page 05-06

- No major activity by FIIs in the futures segment whereas Prop Desk added 8.7k net Index future Longs.
- + 4.9% OI added in Nifty futures whereas no change seen in Banknifty futures.
- Meaningful rise in IVs on expected lines; Nifty @ 15.8% & Banknifty @ 22.1%.
- + A sharp decline in PCR-OI for both Nifty & Banknifty as Call addition & Put unwinding in options was substantial.
- + Shorts formed in MARUTI, TITAN, BAJAJ-AUTO, BATAINDIA & TATACHEM.





# **Fundamental**

## Top **News**

01

Coal India announced that it has signed a joint venture agreement with BHEL to undertake Coal to Chemicals business by initially setting up a Coal to 2000 TPD Ammonium Nitrate Plant using BHEL's in-house developed Pressurized Fluidized Bed Gasification technology. In terms of shareholding, 51% will be with Coal India while 49% will be with Bhel.

- 02
- Reliance Industries, Viacom 18 Media, and The Walt Disney Company announced the signing of binding definitive agreements to form a joint venture (JV) that will combine the businesses of Viacom18 and Star India. Additionally, RIL has agreed to invest ~Rs 11,500cr (~USD 1.4bn) into the JV and would own 16.34%, while Viacom18 and Disney would own 46.82% and 36.84%, respectively.
- 03
- NTPC Green Energy, a wholly owned subsidiary of NTPC, has signed a Joint Venture Agreement with Maharashtra State Power Generation Company, for development of Renewable Energy Parks in the state of Maharashtra.
- 04
- **Linde India** announced that it invested a sum of Rs. 41.08 lakh cr in **Zentaris Renewable Energy Pvt. Ltd,** a Special Purpose Vehicle of Fourth Partner Energy towards subscription of its equity shares with stake of **23.96% equity shares of face value of Rs. 10/each**.
- 05

**GlaxoSmithKline Pharmaceuticals** informed that they have appointed **Ms. Aparajita Mukherjee Rajput** as a Technology Lead, effective from 26th February 2024 and she will be part of the senior management team of the company.

#### Stock for Investment

# **CCL Products (India) Ltd.**

Stock Symbol	CCL
Sector	FMCG
*CMP (₹)	642
^Target Price (₹)	776
Upside	20.8%
*CMP as on Feb 28, 2024	

- + CCL Products is the largest private label coffee manufacturer in the world which exports to over 90+ countries and provides retail & bulk packaging and has over 1,000+ coffee blends to produce coffee.
- During Q3FY24, it reported topline growth of 24.1% YoY/9.4% QoQ led by volume growth of 14% YoY. However, gross profit/EBITDA margin declined by 254bps/212bps YoY due to increase in raw material costs.
- + The company remains focused to drive growth by increasing volumes led by capacity addition and increasing utilization. It guided volume growth of ~18-20% YoY for the next couple of years. Its trade channels are growing at a steady pace and have ~4,000 vending machines pan India.
- + Going forward, it would continue to **add more products** into the **premium category** and **expand reach** as well as **increase brand visibility** along with **focus** on **home sales segment.**
- + Financially, we expect its revenue/EBITDA/PAT to grow at 24.8%/23%/23% CAGR over FY23-26E, thus, maintain Buy with a target price of Rs 776.

^Time horizon - 9-12 Months





# **Technicals**

## Retesting 20 DEMA. Reduce positions below 21,900 and maintain shorts too.

NIFTY	SI	<b>S2</b>	R1	R2
21951.15 🛭 247.20 (1.11%)	21900	21720	22100	22230



- Nifty edged lower and lost over a percent, pressurized by weakness in the select heavyweights.
- + All the key sectors faced the heat wherein realty, energy and auto were among the top losers.
- Nifty has again reached its short term moving average i.e. 20 DEMA and a close below the 21,900 mark would change the bias.
- Traders should thus plan their exit in existing longs accordingly and strictly avoid averaging to the loss-making positions.

BANKNIFTY	S1	\$2	R1	R2
45963.15 <u>&gt;</u> 624.90 (1.34%)	45700	45300	46300	46600



- + Banking index remained under pressure and selling intensified as the day progressed and closed the session losing over 600 points.
- Selling pressure was widespread across the banking stocks. Wherein ICICI bank, HDFC bank and Indusind bank contributed the maximum.
- + It has **slipped below its short term moving average ribbon** and closed near the days low.
- + Going ahead, a breakdown below 45800 zone (100 DEMA) would further deteriorate the trend.





#### **Technicals**

Stock of the day
KOTAKBANK

Recom.	СМР (₹)	Range*	SL	Target
BUY MARCH 1700PE	48.05	47-49	34	75



- + Kotakbank has been under pressure from last more than 5 months forming series of lower highs and lows.
- + It has been trading below all its key moving averages suggests weakness in trend.
- It has witnessed a breakdown from support trendline with decent volumes indicates bearish tone to continue.
- + We thus recommend creating shorts through the Put option.

Stocks	۵
Momentum	Midca

Name	Price	Price %
AEGISCHEM	443.50	6.39 7
KEC	727.05	4.22 7
MOTHERSON	118.55	2.77 🗷
VGUARD	330.05	2.40 7
ASTERDM	484.85	2.27 🗷

Name	Price	Price %	7
HAVELLS	1534.35	4.44 7	E Q
NMDC	223.05	لا 89.0	ge B reak
GMRINFRA	84.40	וצ 1.57	eakdow
METROPOLIS	1605.40	וא 1.62	) OL
NATIONALUM	152.25	لا 2.03	

- ( )
ners
.=
0
/Ď
O
_
O
ĕ
72
വ
Q
0

Name	Price	Price %
HAVELLS	1534.35	4.44 7
MFSL	964.35	3.09 🗷
MOTHERSON	118.55	2.77 🗷
INDUSTOWER	244.65	1.83 🗷
LAURUSLABS	405.05	1.28 🗷

Name	Price	Price %	Top
IDEA	13.65	لا 13.88	បា
ZEEL	162.00	6.39 🗵	F&O
GODREJPROP	2353.55	5.60 🗵	
DELTACORP	139.00	ב 5.31	Losers
POWERGRID	279.55	لا 4.43	Ľ

ts
b
승
ک
<u>:</u>
3
m

Name	Price	Price %
HAVELLS	1534.35	4.44 7
ICICIPRULI	523.30	0.86 7
INFY	1671.25	0.46 7
MFSL	964.35	3.09 7
TATACOMM	1912.95	0.18 7

Name	Price	Price %
AUBANK	571.15	3.26 🗵
BALRAMCHIN	371.20	3.06 🗵
DELTACORP	139.00	لا 5.31
RECLTD	426.60	3.75 🗵
ZEEL	162.00	6.39 🗸



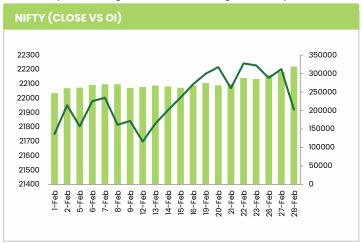


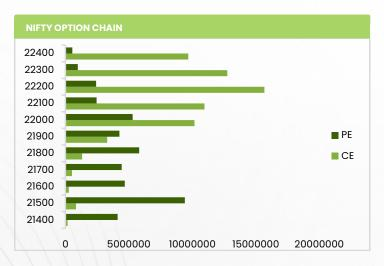
# **Derivatives**

## Struggling to sustain at Higher levels. Stay Light!!

Nifty	
Nifty	21921.35
OI (In contracts)	319374
CHANGE IN OI (%)	4.90
PRICE CHANGE (%)	-1.30
IMPLICATION	SHORT BUILDUP

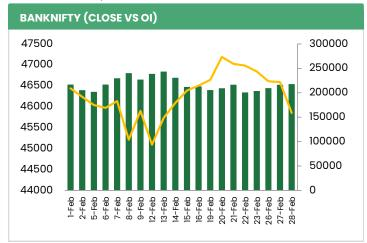
- Nifty futures closed below VWAP of 22,034 with 5% OI addition. Sharp fall in PCR-OI as Call addition & Put unwinding was substantial in Near the Money options.
- + Engulfing the move of the past few sessions, Index ended losing over a percent. Almost all sectors faced the heat wherein Banking & RELIANCE contributed the most to the decline. Going ahead, 21,850 would be the major support below which the texture would change. It's Prudent to Wait & Watch & Tighten Stop for Longs at 21,850 being Stock Specific.

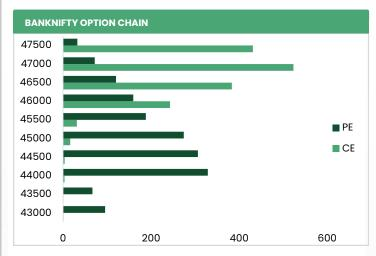






- + Banknifty futures closed below VWAP of 46,230 with marginal OI addition. Meaningful rise in IVs seen.
- Continuing its corrective bias, Banking index ended up losing nearly one and half percent. Meanwhile marginal OI addition was seen in its futures. All majors ended in red with INDUSINDBK was the top loser. With such correction, it's Prudent to Wait & Watch for the index to stabilize. However strong support lies at the 45,600-800 zone.









## **Derivatives**

	Symbol	Price	Price %	OI	OI %
dn	HAVELLS	1527.8	4.3	11005	16.6
Long Buildup	MOTHERSON	118.75	3.2	16638	8.9
g B	BEL	205.5	0.1	22611	2.2
Lon	HINDUNILVR	2422.05	0.7	42078	2.1
	BHARTIARTL	1129.95	0.2	39080	1.8

Symbol	Price	Price %	OI	OI %
MARUTI	11143.75	-3.0	56848	13.3
BATAINDIA	1393.25	-3.2	8758	11.2
TITAN	3593.95	-1.7	31610	8.2
LTIM	5401.6	-0.9	17125	7.0
CUB	133.4	-1.9	9024	6.2

## Stock Dynamics

- + Substantial OI addition in **HAVELLS** along with rise in price. Continue holding longs with a stop at 1510.
- + A fresh breakout in **MOTHERSON** with 8.9% Longs addition makes it a BUY ON DIPS candidate with a stop at 114.
- + **BEL** traded in a narrow range and added 2.2% OI. As of now there is no clear trend in the stock. Immediate support lies at 201.
- HINDUNILVR witnessed a breakout with 2% OI addition. Hold longs with a stop at 2400.
- BHARTIARTL traded volatile and added meaningful Ol. Wait for stock to sustain above 1150 for creating fresh longs.
- MARUTI plunged sharply lower with substantial OI addition. The next support for stock lies at 10950.
- **BATAINDIA** traded lower with 11.2% OI addition. Currently trading near the support zone of 1390.

Symbol         Price         Price %         OI         OI %           ADANIENT         3227.1         -2.3         51475         -1.4           ADANIPORTS         1299.0         -2.1         47381         -3.0           APOLLOHOSP         6361.8         -4.0         14576         -0.1           ASIANPAINT         2787.1         -2.6         45423         1.9           AXISBANK         1071.4         -0.8         78000         0.1           BAJAJ-AUTO         7991.0         -4.7         18364         5.1           BAJAJFINSV         1580.8         -1.0         18996         -1.7           BAJFINANCE         6485.3         -1.0         79548         4.2           BHARTIARTL         1130.0         0.2         39080         1.8           BPCL         607.7         -2.6         21118         1.5           BRITANNIA         4885.7         -0.6         12476         0.4           CIPLA         1473.7         -0.7         14687         -4.1           COALINDIA         432.7         -1.8         31940         2.4           DIVISLAB         3511.0         -0.8         20937         -1.1					
ADANIPORTS 1299.0 -2.1 47381 -3.0 APOLLOHOSP 6361.8 -4.0 14576 -0.1 ASIANPAINT 2787.1 -2.6 45423 1.9 AXISBANK 1071.4 -0.8 78000 0.1 BAJAJ-AUTO 7991.0 -4.7 18364 5.1 BAJAJFINSV 1580.8 -1.0 18996 -1.7 BAJFINANCE 6485.3 -1.0 79548 4.2 BHARTIARTL 1130.0 0.2 39080 1.8 BPCL 607.7 -2.6 21118 1.5 BRITANNIA 4885.7 -0.6 12476 0.4 CIPLA 1473.7 -0.7 14687 -4.1 COALINDIA 432.7 -1.8 31940 2.4 DIVISLAB 3511.0 -0.8 20937 -1.1 DRREDDY 6403.2 -0.4 17563 -2.3 EICHERMOT 3849.1 -3.7 22212 0.1 GRASIM 2180.8 -0.9 17416 -1.8 HCLTECH 1652.3 -0.5 19740 1.2 HDFCBANK 1407.1 -0.9 425702 0.4 HDFCLIFE 580.9 0.0 30575 -3.5 HEROMOTOCO 4360.9 -1.6 14264 2.2 HINDALCO 503.5 -1.1 35946 -1.6 HINDUNILVR 2422.1 0.7 42078 2.1 ICICIBANK 1046.3 -1.0 116439 -0.7	Symbol	Price	Price %	OI	OI %
APOLLOHOSP 6361.8 -4.0 14576 -0.1 ASIANPAINT 2787.1 -2.6 45423 1.9 AXISBANK 1071.4 -0.8 78000 0.1 BAJAJ-AUTO 7991.0 -4.7 18364 5.1 BAJAJFINSV 1580.8 -1.0 18996 -1.7 BAJFINANCE 6485.3 -1.0 79548 4.2 BHARTIARTL 1130.0 0.2 39080 1.8 BPCL 607.7 -2.6 21118 1.5 BRITANNIA 4885.7 -0.6 12476 0.4 CIPLA 1473.7 -0.7 14687 -4.1 COALINDIA 432.7 -1.8 31940 2.4 DIVISLAB 3511.0 -0.8 20937 -1.1 DRREDDY 6403.2 -0.4 17563 -2.3 EICHERMOT 3849.1 -3.7 22212 0.1 GRASIM 2180.8 -0.9 17416 -1.8 HCLTECH 1652.3 -0.5 19740 1.2 HDFCBANK 1407.1 -0.9 425702 0.4 HDFCLIFE 580.9 0.0 30575 -3.5 HEROMOTOCO 4360.9 -1.6 14264 2.2 HINDALCO 503.5 -1.1 35946 -1.6 HINDUNILVR 2422.1 0.7 42078 2.1 ICICIBANK 1046.3 -1.0 116439 -0.7	ADANIENT	3227.1	-2.3	51475	-1.4
ASIANPAINT 2787.1 -2.6 45423 1.9  AXISBANK 1071.4 -0.8 78000 0.1  BAJAJ-AUTO 7991.0 -4.7 18364 5.1  BAJAJFINSV 1580.8 -1.0 18996 -1.7  BAJFINANCE 6485.3 -1.0 79548 4.2  BHARTIARTL 1130.0 0.2 39080 1.8  BPCL 607.7 -2.6 21118 1.5  BRITANNIA 4885.7 -0.6 12476 0.4  CIPLA 1473.7 -0.7 14687 -4.1  COALINDIA 432.7 -1.8 31940 2.4  DIVISLAB 3511.0 -0.8 20937 -1.1  DRREDDY 6403.2 -0.4 17563 -2.3  EICHERMOT 3849.1 -3.7 22212 0.1  GRASIM 2180.8 -0.9 17416 -1.8  HCLTECH 1652.3 -0.5 19740 1.2  HDFCLBANK 1407.1 -0.9 425702 0.4  HDFCLBANK 1407.1 -0.9 425702 0.4  HDFCLIFE 580.9 0.0 30575 -3.5  HEROMOTOCO 4360.9 -1.6 14264 2.2  HINDALCO 503.5 -1.1 35946 -1.6  HINDUNILVR 2422.1 0.7 42078 2.1  ICICIBANK 1046.3 -1.0 116439 -0.7	ADANIPORTS	1299.0	-2.1	47381	-3.0
AXISBANK 1071.4 -0.8 78000 0.1 BAJAJ-AUTO 7991.0 -4.7 18364 5.1 BAJAJFINSV 1580.8 -1.0 18996 -1.7 BAJFINANCE 6485.3 -1.0 79548 4.2 BHARTIARTL 1130.0 0.2 39080 1.8 BPCL 607.7 -2.6 21118 1.5 BRITANNIA 4885.7 -0.6 12476 0.4 CIPLA 1473.7 -0.7 14687 -4.1 COALINDIA 432.7 -1.8 31940 2.4 DIVISLAB 3511.0 -0.8 20937 -1.1 DRREDDY 6403.2 -0.4 17563 -2.3 EICHERMOT 3849.1 -3.7 22212 0.1 GRASIM 2180.8 -0.9 17416 -1.8 HCLTECH 1652.3 -0.5 19740 1.2 HDFCBANK 1407.1 -0.9 425702 0.4 HDFCBANK 1407.1 -0.9 425702 0.4 HDFCLIFE 580.9 0.0 30575 -3.5 HEROMOTOCO 4360.9 -1.6 14264 2.2 HINDALCO 503.5 -1.1 35946 -1.6 HINDUNILVR 2422.1 0.7 42078 2.1 ICICIBANK 1046.3 -1.0 116439 -0.7	APOLLOHOSP	6361.8	-4.0	14576	-0.1
BAJAJ-AUTO 7991.0 -4.7 18364 5.1 BAJAJFINSV 1580.8 -1.0 18996 -1.7 BAJFINANCE 6485.3 -1.0 79548 4.2 BHARTIARTL 1130.0 0.2 39080 1.8 BPCL 607.7 -2.6 21118 1.5 BRITANNIA 4885.7 -0.6 12476 0.4 CIPLA 1473.7 -0.7 14687 -4.1 COALINDIA 432.7 -1.8 31940 2.4 DIVISLAB 3511.0 -0.8 20937 -1.1 DRREDDY 6403.2 -0.4 17563 -2.3 EICHERMOT 3849.1 -3.7 22212 0.1 GRASIM 2180.8 -0.9 17416 -1.8 HCLTECH 1652.3 -0.5 19740 1.2 HDFCBANK 1407.1 -0.9 425702 0.4 HDFCLIFE 580.9 0.0 30575 -3.5 HEROMOTOCO 4360.9 -1.6 14264 2.2 HINDALCO 503.5 -1.1 35946 -1.6 HINDUNILVR 2422.1 0.7 42078 2.1 ICICIBANK 1046.3 -1.0 116439 -0.7	ASIANPAINT	2787.1	-2.6	45423	1.9
BAJAJFINSV 1580.8 -1.0 18996 -1.7 BAJFINANCE 6485.3 -1.0 79548 4.2 BHARTIARTL 1130.0 0.2 39080 1.8 BPCL 607.7 -2.6 21118 1.5 BRITANNIA 4885.7 -0.6 12476 0.4 CIPLA 1473.7 -0.7 14687 -4.1 COALINDIA 432.7 -1.8 31940 2.4 DIVISLAB 3511.0 -0.8 20937 -1.1 DRREDDY 6403.2 -0.4 17563 -2.3 EICHERMOT 3849.1 -3.7 22212 0.1 GRASIM 2180.8 -0.9 17416 -1.8 HCLTECH 1652.3 -0.5 19740 1.2 HDFCBANK 1407.1 -0.9 425702 0.4 HDFCLIFE 580.9 0.0 30575 -3.5 HEROMOTOCO 4360.9 -1.6 14264 2.2 HINDALCO 503.5 -1.1 35946 -1.6 HINDUNILVR 2422.1 0.7 42078 2.1 ICICIBANK 1046.3 -1.0 116439 -0.7	AXISBANK	1071.4	-0.8	78000	0.1
BAJFINANCE 6485.3 -1.0 79548 4.2 BHARTIARTL 1130.0 0.2 39080 1.8 BPCL 607.7 -2.6 21118 1.5 BRITANNIA 4885.7 -0.6 12476 0.4 CIPLA 1473.7 -0.7 14687 -4.1 COALINDIA 432.7 -1.8 31940 2.4 DIVISLAB 3511.0 -0.8 20937 -1.1 DRREDDY 6403.2 -0.4 17563 -2.3 EICHERMOT 3849.1 -3.7 22212 0.1 GRASIM 2180.8 -0.9 17416 -1.8 HCLTECH 1652.3 -0.5 19740 1.2 HDFCBANK 1407.1 -0.9 425702 0.4 HDFCBANK 1407.1 -0.9 425702 0.4 HDFCLIFE 580.9 0.0 30575 -3.5 HEROMOTOCO 4360.9 -1.6 14264 2.2 HINDALCO 503.5 -1.1 35946 -1.6 HINDUNILVR 2422.1 0.7 42078 2.1 ICICIBANK 1046.3 -1.0 116439 -0.7	BAJAJ-AUTO	7991.0	-4.7	18364	5.1
BHARTIARTL 1130.0 0.2 39080 1.8 BPCL 607.7 -2.6 21118 1.5 BRITANNIA 4885.7 -0.6 12476 0.4 CIPLA 1473.7 -0.7 14687 -4.1 COALINDIA 432.7 -1.8 31940 2.4 DIVISLAB 3511.0 -0.8 20937 -1.1 DRREDDY 6403.2 -0.4 17563 -2.3 EICHERMOT 3849.1 -3.7 22212 0.1 GRASIM 2180.8 -0.9 17416 -1.8 HCLTECH 1652.3 -0.5 19740 1.2 HDFCBANK 1407.1 -0.9 425702 0.4 HDFCLIFE 580.9 0.0 30575 -3.5 HEROMOTOCO 4360.9 -1.6 14264 2.2 HINDALCO 503.5 -1.1 35946 -1.6 HINDUNILVR 2422.1 0.7 42078 2.1 ICICIBANK 1046.3 -1.0 116439 -0.7	BAJAJFINSV	1580.8	-1.0	18996	-1.7
BPCL         607.7         -2.6         21118         1.5           BRITANNIA         4885.7         -0.6         12476         0.4           CIPLA         1473.7         -0.7         14687         -4.1           COALINDIA         432.7         -1.8         31940         2.4           DIVISLAB         3511.0         -0.8         20937         -1.1           DRREDDY         6403.2         -0.4         17563         -2.3           EICHERMOT         3849.1         -3.7         22212         0.1           GRASIM         2180.8         -0.9         17416         -1.8           HCLTECH         1652.3         -0.5         19740         1.2           HDFCBANK         1407.1         -0.9         425702         0.4           HDFCBANK         1407.1         -0.9         425702         0.4           HDFCLIFE         580.9         0.0         30575         -3.5           HEROMOTOCO         4360.9         -1.6         14264         2.2           HINDALCO         503.5         -1.1         35946         -1.6           HINDUNILVR         2422.1         0.7         42078         2.1	BAJFINANCE	6485.3	-1.0	79548	4.2
BRITANNIA 4885.7 -0.6 12476 0.4  CIPLA 1473.7 -0.7 14687 -4.1  COALINDIA 432.7 -1.8 31940 2.4  DIVISLAB 3511.0 -0.8 20937 -1.1  DRREDDY 6403.2 -0.4 17563 -2.3  EICHERMOT 3849.1 -3.7 22212 0.1  GRASIM 2180.8 -0.9 17416 -1.8  HCLTECH 1652.3 -0.5 19740 1.2  HDFCBANK 1407.1 -0.9 425702 0.4  HDFCLIFE 580.9 0.0 30575 -3.5  HEROMOTOCO 4360.9 -1.6 14264 2.2  HINDALCO 503.5 -1.1 35946 -1.6  HINDUNILVR 2422.1 0.7 42078 2.1  ICICIBANK 1046.3 -1.0 116439 -0.7	BHARTIARTL	1130.0	0.2	39080	1.8
CIPLA 1473.7 -0.7 14687 -4.1 COALINDIA 432.7 -1.8 31940 2.4 DIVISLAB 3511.0 -0.8 20937 -1.1 DRREDDY 6403.2 -0.4 17563 -2.3 EICHERMOT 3849.1 -3.7 22212 0.1 GRASIM 2180.8 -0.9 17416 -1.8 HCLTECH 1652.3 -0.5 19740 1.2 HDFCBANK 1407.1 -0.9 425702 0.4 HDFCLIFE 580.9 0.0 30575 -3.5 HEROMOTOCO 4360.9 -1.6 14264 2.2 HINDALCO 503.5 -1.1 35946 -1.6 HINDUNILVR 2422.1 0.7 42078 2.1 ICICIBANK 1046.3 -1.0 116439 -0.7	BPCL	607.7	-2.6	21118	1.5
COALINDIA 432.7 -1.8 31940 2.4  DIVISLAB 3511.0 -0.8 20937 -1.1  DRREDDY 6403.2 -0.4 17563 -2.3  EICHERMOT 3849.1 -3.7 22212 0.1  GRASIM 2180.8 -0.9 17416 -1.8  HCLTECH 1652.3 -0.5 19740 1.2  HDFCBANK 1407.1 -0.9 425702 0.4  HDFCLIFE 580.9 0.0 30575 -3.5  HEROMOTOCO 4360.9 -1.6 14264 2.2  HINDALCO 503.5 -1.1 35946 -1.6  HINDUNILVR 2422.1 0.7 42078 2.1  ICICIBANK 1046.3 -1.0 116439 -0.7	BRITANNIA	4885.7	-0.6	12476	0.4
DIVISLAB 3511.0 -0.8 20937 -1.1  DRREDDY 6403.2 -0.4 17563 -2.3  EICHERMOT 3849.1 -3.7 22212 0.1  GRASIM 2180.8 -0.9 17416 -1.8  HCLTECH 1652.3 -0.5 19740 1.2  HDFCBANK 1407.1 -0.9 425702 0.4  HDFCLIFE 580.9 0.0 30575 -3.5  HEROMOTOCO 4360.9 -1.6 14264 2.2  HINDALCO 503.5 -1.1 35946 -1.6  HINDUNILVR 2422.1 0.7 42078 2.1  ICICIBANK 1046.3 -1.0 116439 -0.7	CIPLA	1473.7	-0.7	14687	-4.1
DRREDDY 6403.2 -0.4 17563 -2.3 EICHERMOT 3849.1 -3.7 22212 0.1 GRASIM 2180.8 -0.9 17416 -1.8 HCLTECH 1652.3 -0.5 19740 1.2 HDFCBANK 1407.1 -0.9 425702 0.4 HDFCLIFE 580.9 0.0 30575 -3.5 HEROMOTOCO 4360.9 -1.6 14264 2.2 HINDALCO 503.5 -1.1 35946 -1.6 HINDUNILVR 2422.1 0.7 42078 2.1 ICICIBANK 1046.3 -1.0 116439 -0.7	COALINDIA	432.7	-1.8	31940	2.4
EICHERMOT 3849.1 -3.7 22212 0.1  GRASIM 2180.8 -0.9 17416 -1.8  HCLTECH 1652.3 -0.5 19740 1.2  HDFCBANK 1407.1 -0.9 425702 0.4  HDFCLIFE 580.9 0.0 30575 -3.5  HEROMOTOCO 4360.9 -1.6 14264 2.2  HINDALCO 503.5 -1.1 35946 -1.6  HINDUNILVR 2422.1 0.7 42078 2.1  ICICIBANK 1046.3 -1.0 116439 -0.7	DIVISLAB	3511.0	-0.8	20937	-1.1
GRASIM 2180.8 -0.9 17416 -1.8  HCLTECH 1652.3 -0.5 19740 1.2  HDFCBANK 1407.1 -0.9 425702 0.4  HDFCLIFE 580.9 0.0 30575 -3.5  HEROMOTOCO 4360.9 -1.6 14264 2.2  HINDALCO 503.5 -1.1 35946 -1.6  HINDUNILVR 2422.1 0.7 42078 2.1  ICICIBANK 1046.3 -1.0 116439 -0.7	DRREDDY	6403.2	-0.4	17563	-2.3
HCLTECH 1652.3 -0.5 19740 1.2 HDFCBANK 1407.1 -0.9 425702 0.4 HDFCLIFE 580.9 0.0 30575 -3.5 HEROMOTOCO 4360.9 -1.6 14264 2.2 HINDALCO 503.5 -1.1 35946 -1.6 HINDUNILVR 2422.1 0.7 42078 2.1 ICICIBANK 1046.3 -1.0 116439 -0.7	EICHERMOT	3849.1	-3.7	22212	0.1
HDFCBANK 1407.1 -0.9 425702 0.4  HDFCLIFE 580.9 0.0 30575 -3.5  HEROMOTOCO 4360.9 -1.6 14264 2.2  HINDALCO 503.5 -1.1 35946 -1.6  HINDUNILVR 2422.1 0.7 42078 2.1  ICICIBANK 1046.3 -1.0 116439 -0.7	GRASIM	2180.8	-0.9	17416	-1.8
HDFCLIFE         580.9         0.0         30575         -3.5           HEROMOTOCO         4360.9         -1.6         14264         2.2           HINDALCO         503.5         -1.1         35946         -1.6           HINDUNILVR         2422.1         0.7         42078         2.1           ICICIBANK         1046.3         -1.0         116439         -0.7	HCLTECH	1652.3	-0.5	19740	1.2
HEROMOTOCO 4360.9 -1.6 14264 2.2 HINDALCO 503.5 -1.1 35946 -1.6 HINDUNILVR 2422.1 0.7 42078 2.1 ICICIBANK 1046.3 -1.0 116439 -0.7	HDFCBANK	1407.1	-0.9	425702	0.4
HINDALCO         503.5         -1.1         35946         -1.6           HINDUNILVR         2422.1         0.7         42078         2.1           ICICIBANK         1046.3         -1.0         116439         -0.7	HDFCLIFE	580.9	0.0	30575	-3.5
HINDUNILVR 2422.1 0.7 42078 2.1 ICICIBANK 1046.3 -1.0 116439 -0.7	HEROMOTOCO	4360.9	-1.6	14264	2.2
ICICIBANK 1046.3 -1.0 116439 -0.7	HINDALCO	503.5	-1.1	35946	-1.6
	HINDUNILVR	2422.1	0.7	42078	2.1
INDUSINDBK 1449.0 -2.8 57953 -0.2	ICICIBANK	1046.3	-1.0	116439	-0.7
	INDUSINDBK	1449.0	-2.8	57953	-0.2

Symbol	Price	Price %	OI	OI %
INFY	1670.5	0.3	63469	0.0
ITC	451.8	-0.8	75881	1.2
JSWSTEEL	844.1	-2.5	25832	-0.9
KOTAKBANK	1846.5	-1.1	98057	0.6
LT	3397.2	-1.0	53437	-0.4
LTIM	5726.9	-0.9	17125	7.0
M&M	1675.6	-2.5	35125	0.1
MARUTI	10655.9	-3.0	56848	13.3
NESTLEIND	24935.7	-1.0	12903	0.9
NTPC	286.4	-0.8	33098	3.6
ONGC	196.9	-1.4	30534	5.0
POWERGRID	229.8	-4.1	16469	-5.0
RELIANCE	2465.1	-2.1	159215	1.6
SBILIFE	1470.1	-0.2	9683	-4.3
SBIN	616.8	-1.2	71930	1.8
SUNPHARMA	1239.6	-0.4	30123	3.3
TATACONSUM	952.7	-1.0	13895	-1.1
TATAMOTORS	718.8	-0.9	48546	-4.6
TATASTEEL	130.0	-2.5	39251	4.0
TCS	3644.5	0.1	75917	1.1
TECHM	1232.2	-0.9	22562	-1.4
TITAN	3645.2	-1.7	31610	8.2
ULTRACEMCO	9422.7	-1.5	20435	2.8
UPL	587.1	-2.0	29572	1.0
WIPRO	425.0	-2.5	34740	-2.9





# **Research Team**

Name	Email ID
Siddarth Bhamre	siddarth.bhamre@religare.com
Ajit Mishra	ajit.mishra@religare.com
Nirvi Ashar	nirvi.ashar@religare.com
Gaurav Arora	gaurav.arora3@religare.com
Akshay Tiwari	akshay.tiwari@religare.com
Abhijeet Banerjee	abhijeet.banerjee@religare.com
Gaurav Sharma	gauravsharma2@religare.com
Rohan Shah	rohan.shah@religare.com
Riddhika Mirajkar	riddhika.mirajkar@religare.com
Ashwani Harit	ashwani.harit@religare.com





# **Disclaimer**

Before you use this research report, please ensure to go through the disclosure inter-alia as required under Securities and Exchange Board of India (Research Analysts) Regulations, 2014 and Research Disclaimer at the following link: <a href="https://www.religareonline.com/disclaimer">https://www.religareonline.com/disclaimer</a>

Specific analyst(s) specific disclosure(s) inter-alia as required under Securities and Exchange Board of India (Research Analysts) Regulations, 2014 is/are as under:

Statements on ownership and material conflicts of interest, compensation—Research Analyst (RA) [Please note that only in case of multiple RAs, if in the event answers differ inter-se between the RAs, then RA specific answer with respect to questions under F(a) to F(j) below, are given separately]:

S. No.	Statement		Answer	
		Yes	No	
	I/we or any of my/our relative has any financial interest in the subject company? [If answer is yes, nature of Interest is given below this table]		No	
	I/we or any of my/our relatives, have actual/beneficial ownership of one percent. or more securities of the subject company, at the end of the month immediately preceding the date of publication of the research report or date of the public appearance?		No	
	I/we or any of my/our relative, has any other material conflict of interest at the time of publication of the research report or at the time of public appearance?		No	
	I/we have received any compensation from the subject company in the past twelve months?		No	
	I/we have managed or co-managed public offering of securities for the subject company in the past twelve months?		No	
	I/we have received any compensation for brokerage services from the subject company in the past twelve months?		No	
	I/we have received any compensation for products or services other than brokerage services from the subject company in the past twelve months?		No	
	I/we have received any compensation or other benefits from the subject company or third party in connection with the research report?		No	
	I/we have served as an officer, director or employee of the subject company?		No	
	I/we have been engaged in market making activity for the subject company?		No	

Nature of Interest if answer to F(a) above is Yes:	Name(s) with Signature(s	s) of RA(s)

[Please note that only in case of multiple RAs and if the answers differ inter-se between the RAs, then RA specific answer with respect to questions under F(a) to F(j) above, are given below]

SS. No.	Name(s) of RA.	Signatures of RA	Serial Question of question which the signing RA needs to make a separate declaration / answer	Yes	No

Copyright in this document vests exclusively with RBL. This information should not be reproduced or redistributed or passed on directly or indirectly in any form to any other person or published, copied, in whole or in part, for any purpose, without prior written permission from RBL. We do not guarantee the integrity of any emails or attached files and are not responsible for any changes made to them by any other person.

No representations are being made about the performance or activities unless accompanied by data regarding performance, disclosures of all the risk factors, etc. and disclaimer that "Such representations are not indicative of future results