

DLF

Estimate change	↓
TP change	1
Rating change	

visibility

Bloomberg	DLFU IN
Equity Shares (m)	2475
M.Cap.(INRb)/(USDb)	1877.9 / 22.6
52-Week Range (INR)	816 / 337
1, 6, 12 Rel. Per (%)	6/50/96
12M Avg Val (INR M)	2500

Financials & Valuations (INR b)

	= VO 4=	=>/2==	=======================================
Y/E Mar	FY24E	FY25E	FY26E
Sales	62.2	73.8	79.6
EBITDA	19.9	26.7	30.5
EBITDA (%)	32.0	36.2	38.3
PAT	25.5	40.1	44.7
EPS (INR)	10.3	16.2	18.1
EPS Gr. (%)	53.2	42.0	75.5
BV/Sh. (INR)	221.4	239.7	260.6
Ratios			
Net D/E	-0.1	-0.1	-0.1
RoE (%)	6.6	9.7	10.0
RoCE (%)	4.2	5.3	5.5
Payout (%)	29.1	18.5	16.6
Valuations			
P/E (x)	73.7	46.8	42.0
P/BV (x)	3.4	3.2	2.9
EV/EBITDA (x)	91.9	69.4	60.1
Div Yield (%)	0.4	0.4	0.4
· · · · · · · · · · · · · · · · · · ·			

Shareholding pattern (%)

As On	Dec-23	Sep-23	Dec-22
Promoter	74.1	74.1	75.0
DII	5.5	5.3	5.1
FII	15.8	15.9	14.8
Others	4.7	4.9	5.1

CMP: INR759 TP: INR740 (-2%) Neutral Record quarter; launch pipeline provides further growth

Pre-sales exceed INR130b guidance with highest ever quarterly sales

- DLF reported its highest-ever pre-sales of INR90.5b in 3QFY4, up 4x YoY/QoQ and 21% above our estimate. The strong performance was driven by three new launches during the quarter, which contributed over INR86b to overall bookings. For 9MFY24, bookings stood at INR133b, doubled YoY, and exceeded the company's full-year guidance of INR130b.
- The company launched the first phase of DLF Privana, Gurugram, which was sold out within 72 hours of launch and clocked bookings of over INR72b. Other launches in Gurugram and Panchkula contributed INR14b of pre-sales.
- In the absence of any new launches, we expect DLF to end FY24 with flat pre-sales of INR154b. However, with projects worth over INR700b slated for launch over the next two-three years, we expect DLF to report a 27% CAGR in pre-sales over FY24-26E to INR250b.
- Cash flow performance Collections hit an all-time high of INR26b, up 80% YoY. However, OCF grew by 45% to INR11b due to higher construction spending. In 9MFY24, DLF collected INR66b and generated INR32b of OCF.
- P&L performance Revenue grew 2% YoY/13% QoQ to INR15b but was 23% below our estimate. EBITDA stood at INR5.1b, up 7% YoY/11% QoQ, leading to a margin of 34% (vs. 32% in 3QFY23). PAT was up 26% YoY at INR6.6b (23% below estimate), driven by higher other income and a 27% increase in JV profit contribution from DCCDL.

DCCDL: on track to exit FY25 at rental run rate of INR51-52b

- Rental income in DCCDL's commercial portfolio increased by 8% YoY to INR11b, driven by a 21% rise in retail income. Office rentals grew 6% YoY.
- Occupancy increased by 200bp YoY to 92% but remained flat YoY. Non-SEZ vacancy was flat at 97%, while SEZ vacancy dropped 100bp to 84%. Post the recent amendment in SEZ Act, DLF has already applied for a floor-wise de-notification of 1.1msf of SEZ space (out of 2.4msf vacant), which will boost occupancy over the next 6-12 months.
- Rentals at two towers (2.3msf) at Downtown Chennai will commence from 1QFY25 and pre-leased Standard Chartered tower (1msf) from 4QFY25. Tower 4 at Downtown Gurugram will contribute to rentals from 1QFY26. After these completions, the rental run rate will rise to INR51-52b.

Key takeaways from the management interaction

Launches: Key project launches for next year include a luxury project in DLF 5, a subsequent phase of Privana, a high-rise project in Chennai, and the first phase of the Mumbai project. Additionally, the company will launch small projects in Goa and Panchkula. Motilal Oswal

■ Land purchase: DLF has acquired 29 acres of land by taking over INR8.5b of debt from erstwhile lenders of IREO developers. The land parcel is located on the Golf Course extension road and has a development potential of 7.5msf. DLF expects to spend INR2500/sft to take the complete ownership of the land. It plans to launch the project in the next 12 months.

■ **Guidance and margin:** Launch of 2nd phase of DLF Privana can happen in March. Once the timing is ascertained, company will accordingly provide guidance for FY25. But it will target certain growth over FY24 pre-sales. With higher realizations blended margins will increase to 45-50% versus 35% currently

Valuation and view: Growth trajectory intact but priced in valuations

- We raise our FY25E pre-sales by 46% to INR200b and expect FY26E pre-sales to be INR250b as we incorporate the upcoming launch pipeline. However, we reduce our FY24E/FY25E PAT by 29%/25% to account for lower recognition.
- Its vast land reserves continue to provide growth visibility. However, our assumption of 12-13 years of monetization timeline for its balance 160msf of land bank (including TOD potential) sufficiently incorporates this growth.
- We estimate a 8-10% CAGR in prices across its key markets of Gurugram, New Gurugram, Delhi, and Chandigarh. Based on above assumptions we value the land at INR790b. The current valuation already implies INR 835b of value for its land indicating limited upside potential.
- We incorporate higher realization for its New Gurugram land and tweak our monetization assumption to incorporate its aggressive launch pipeline as indicated by the company. We revise our TP to INR740, indicating 2% downside potential. Reiterate our Neutral rating.

Exhibit 1: Strong launch pipeline to help DLFU maintain sales momentum

Y/E March		FY2	23			FY2	4E		FY23	FY24E	FY24E	/ariance
	1Q	2Q	3Q	4Q	1Q	2Q	3Q	4Q			3QE	(%/bp)
Gross Sales	14,416	13,023	14,948	14,561	14,232	13,477	15,213	19,258	56,948	62,180	19,729	-23
YoY Change (%)	26.5	-12.1	-3.5	-5.9	-1.3	3.5	1.8	32.3	-0.4	9.2	32.0	
Total Expenditure	10,280	8,657	10,176	10,577	10,271	8,853	10,103	13,066	39,690	42,293	12,546	
EBITDA	4,137	4,367	4,772	3,984	3,962	4,624	5,110	6,192	17,259	19,887	7,183	-29
Margins (%)	28.7	33.5	31.9	27.4	27.8	34.3	33.6	32.2	30.3	32.0	36.4	-282bps
Depreciation	373	367	386	360	364	370	380	453	1,486	1,566	395	
Interest	1,052	1,069	954	846	849	902	837	907	3,921	3,495	617	
Other Income	747	582	659	1,196	985	1,287	1,223	1,169	3,173	4,664	1,166	
PBT before EO expense	3,458	3,512	4,090	3,974	3,734	4,639	5,115	6,001	15,024	19,490	7,337	-30
PBT	3,458	3,512	4,090	3,974	3,734	4,639	5,115	6,001	15,024	19,490	7,337	-30
Tax	876	910	1,104	1,125	1,014	1,122	1,350	1,417	4,015	4,904	1,849	
Rate (%)	25.3	25.9	27.0	28.3	27.2	24.2	26.4	23.6	33.2	33.2	25.2	
MI & Profit/Loss of Asso. Cos.	2,111	2,169	2,203	2,848	2,541	2,701	2,792	2,862	9,330	10,896	3,003	
Reported PAT	4,692	4,772	5,189	5,696	5,261	6,219	6,557	7,445	20,340	25,482	8,491	-23
Adj PAT	4,692	4,772	5,189	5,696	5,261	6,219	6,557	7,445	20,340	25,482	8,491	
YoY Change (%)	39.2	25.9	-16.7	40.5	12.1	30.3	26.4	30.7	16.6	25.3	63.6	
Margins (%)	32.5	36.6	34.7	39.1	37.0	46.1	43.1	38.7	35.7	41.0	43.0	6bps
Operational Metrics												
Residential												
Pre-sales	20	21	25	85	20	22	90	21	151	154	75	21
Collections	11	13	14	19	16	24	25	26	57	91	21	21
Net Debt	23	21	21	7	1	-1	-12	-12	7	-12	0	

Source: Company, MOFSL

Motilal Oswal

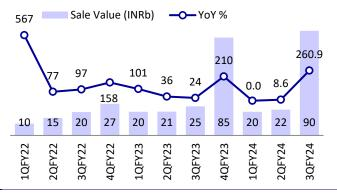
Key exhibits

Exhibit 2: Company has unveiled additional 16msf of pipeline and plans to launch 10msf worth INR320b in FY25

_	Initial Gui	idance	Launched till FY23		Planned FY24		Total till FY24		Planned FY25		Beyond FY25	
Projects	Size (msf)	Value (INRb)		Value (INRb)	Size (msf)	Value (INRb)	Size (msf)	Value (INRb)	Size (msf)	Value (INRb)	Size (msf)	Value (INRb)
Luxury Segment	10	125	10	152	0	0	10	152	6	242	5	150
Midtown, DLF-GIC JV	8	175	2	44	-		2	44	0	0	3	75
Premium/value homes	9	50	5	31	5	84	10	114	4	73	9	150
Commercial	2	25	1	13	1	15	2	28	0	5	0	5
Atrium Place (Hines JV)	3	70			-		-	-	0	0	3	70
NOIDA IT Park	4	25			1	7	1	7	0	0	3	19
Total	35	470	18	240	7	105	25	346	10	320	22	469
Cumulative		-							35	666	57	1134

Source: Company, MOFSL

Exhibit 3: DLF clocked sales of INR90b, up 4x YoY



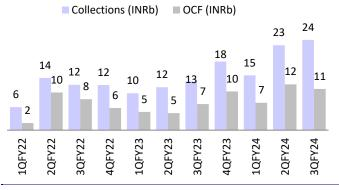
Source: Company, MOFSL

Exhibit 4: Strong demand in the RTM segment led to significant drop in completed inventory



Source: Company, MOFSL

Exhibit 5: Collections doubled YoY



Source: Company, MOFSL

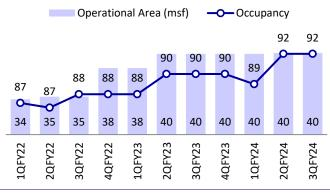
Exhibit 6: DLF's balance sheet has a net cash of INR12b, aided by consistent cash flow generation



Source: Company, MOFSL

MOTILAL OSWAL DLF

Exhibit 7: Occupancy further improved in annuity portfolio... Exhibit 8: ...and rental income continues to grow gradually



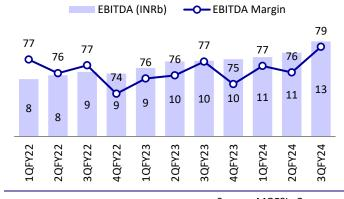
■ Office (INRb) ■ Retail (INRb) 2 2 1 1 0 9 9 9 8 8 7 8 7 7 7 1QFY22 2QFY22 3QFY22 1QFY23 **2QFY23** 1QFY24 **2QFY24** 4QFY23

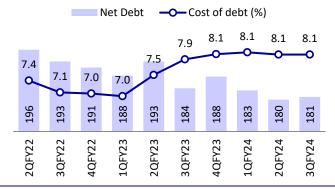
Source: MOFSL, Company

Source: MOFSL, Company

Exhibit 9: EBITDA (excl. CAM) stood at INR1b with steady margins of 759%

Exhibit 10: The DCCDL portfolio steady debt level of INR180b



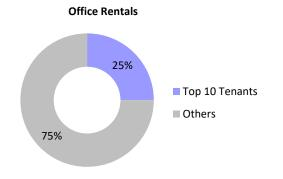


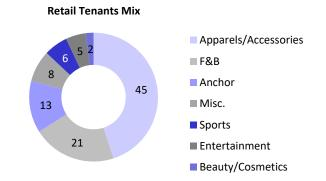
Source: MOFSL, Company

Source: MOFSL, Company

Exhibit 11: DCCDL generates 25% rentals from the top 10 tenants

Exhibit 12: Retail portfolio has a diversified tenant mix





Source: MOFSL, Company

Source: MOFSL, Company

4 27 January 2024

MOTILAL OSWAL

Story in charts

Exhibit 13: Around 85% of its projects are in its home market of Delhi NCR, with launches planned in Chennai, Chandigarh, and Goa

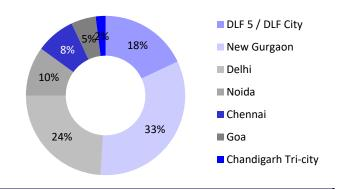
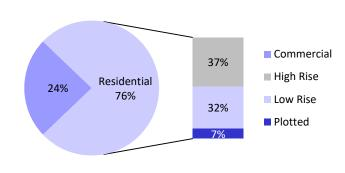


Exhibit 14: Diverse products across fast turnaround low-rise projects as well as flagship premium high-rise projects



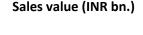
Source: Company, MOFSL

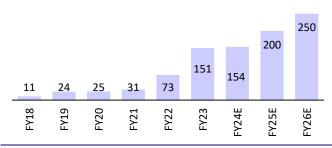
Source: Company, MOFSL

Exhibit 15: DLF will launch 11msf of projects in FY24...

Source: MOFSL, Company

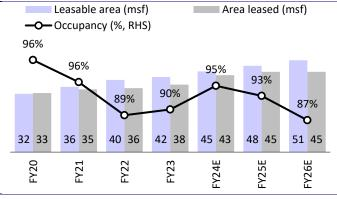
Exhibit 16: ...and we expect it to sustain its sales momentum





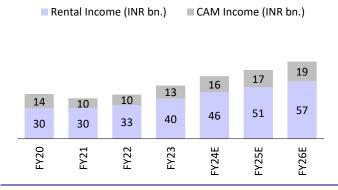
Note: FY25E will be revised post the pipeline visibility beyond FY24 Source: MOFSL, Company

Exhibit 17: Portfolio to expand to ~50msf by FY26



Source: Company, MOFSL

Exhibit 18: Expect rentals to post 11% CAGR to INR57b through FY24-FY26



Source: Company, MOFSL

Motilal Oswal

Exhibit 19: Earnings change summary

	0	ld	N	ew	Change		
(INR m)	FY24E	FY25E	FY24E	FY25E	FY24E	FY25E	
Revenue	89,677	93,883	62,180	73,767	-31%	-21%	
EBITDA	31,787	34,273	19,887	26,720	-37%	-22%	
Adj. PAT	35,779	53,193	25,482	40,083	-29%	-25%	
Pre-sales	1,55,028	1,37,015	1,54,233	2,00,394	-1%	46%	
Collections	74,510	1,07,269	90,510	1,18,667	21%	11%	

Source: MOFSL, Company

Valuation and view

We value DLF using the SoTP-based approach:

- The values of completed, ongoing and upcoming projects and the land bank are derived through the NAV-based approach discounted at WACC of 11.6%.
- The value of the operational portfolio is derived by applying an 8% cap rate on Mar'26E EBITDA.
- The value of the ongoing commercial portfolio is derived through DCF, using WACC of 9.5%, whereas the terminal value is derived by applying an 8% cap rate to steady-state EBITDA.
- Our GAV stands at INR1,926b and post netting off the FY24E debt of INR96b (DLF's share), we arrive at NAV of INR1,830b or INR740/share, indicating a fair valuation. We reiterate our Neutral stance on the stock.

Exhibit 20: Our SoTP-based valuation approach for DLF implies fair valuation

Segment	Rat	ionale	Value (INR b)	Per share	as % of NAV
DLF - Devco			1,250	505	68%
Residential - Completed projects	*	Inventory of 32bn + Receivables of 6bn - pending construction cost of 1-2bn discounted over two years at WACC of 12.5%	42	17	2%
Upcoming launches	*	41msf of launch pipeline with revenue potential of INR 560bn (DLF stake) at 50-55% cash flow margin discounted over 5-6 years at 12.5% WACC	319	129	17%
Commercial - Operational	*	Mar'26E EBITDA of ~INR2.7bn at cap rate of 8%	41	16	2%
Commercial - Ongoing/Upcoming	*	Value of upcoming office and retail assets based on DCF at 12.5% WACC	62	25	3%
Land bank - development	*	Carries a book value of ~INR150bn and recorded in inventory	787	318	43%
DCCDL			675	273	37 %
Commercial - Operational	*	Mar'26E EBITDA of ~INR48bn at cap rate of 8%	474	192	26%
Commercial - Upcoming	*	Based on DCF with terminal value calculated using rental at stabilized state, discounted using WACC of 10%	36	14	2%
Land bank - DCCDL	*	Carries a book value of ~INR77bn at DLF stake	166	67	9%
Total GAV			1,926	778	105%
Less: Net debt			(96)	(39)	(5%)
Total NAV			1,830	739	100%
No.of shares (mn)			2475		
NAV per share			740		
CMP			759		
Upside potential			-2%		

Source: MOFSL, Company

MOTILAL OSWAL

Financials and valuations

Consolidated - Income Statement							(INR m)
Y/E March	FY20	FY21	FY22	FY23	FY24E	FY25E	FY26E
Total Income from Operations	60,828	54,141	57,174	56,948	62,180	73,767	79,557
Change (%)	-27.3	-11.0	5.6	-0.4	9.2	18.6	7.8
Total Expenditure	49,478	39,963	39,748	39,690	42,293	47,046	49,061
% of Sales	81.3	73.8	69.5	69.7	68.0	63.8	61.7
EBITDA	11,350	14,178	17,426	17,259	19,887	26,720	30,496
Margin (%)	18.7	26.2	30.5	30.3	32.0	36.2	38.3
Depreciation	2,003	1,595	1,494	1,486	1,566	1,616	1,666
EBIT	9,347	12,583	15,932	15,773	18,321	25,104	28,829
Int. and Finance Charges	14,269	8,534	6,246	3,921	3,495	1,843	2,135
Other Income	8,054	5,308	4,205	3,173	4,664	4,795	5,171
PBT bef. EO Exp.	3,131	9,358	13,891	15,024	19,490	28,056	31,865
EO Items	3,403	-962	-2,244	0	0	0	0
PBT after EO Exp.	6,535	8,396	11,647	15,024	19,490	28,056	31,865
Total Tax	21,327	3,623	3,210	4,015	4,904	7,059	8,017
Tax Rate (%)	326.4	43.2	27.6	26.7	25.2	25.2	25.2
Minority Interest	-8,960	-6,163	-6,567	-9,330	-10,896	-19,086	-20,876
Reported PAT	-5,832	10,936	15,004	20,340	25,482	40,083	44,724
Adjusted PAT	1,872	11,483	16,629	20,340	25,482	40,083	44,724
Change (%)	-85.8	513.4	44.8	22.3	25.3	57.3	11.6
Margin (%)	3.1	21.2	29.1	35.7	41.0	54.3	56.2

Consolidated - Balance Sheet							(INR m)
Y/E March	FY20	FY21	FY22	FY23	FY24E	FY25E	FY26E
Equity Share Capital	4,951	4,951	4,951	4,951	4,951	4,951	4,951
Total Reserves	3,39,517	3,48,489	3,58,672	3,71,925	3,89,981	4,22,638	4,59,936
Net Worth	3,44,467	3,53,439	3,63,623	3,76,875	3,94,931	4,27,589	4,64,887
Minority Interest	184	203	195	44	44	44	44
Total Loans	81,025	66,634	41,818	33,340	13,259	15,102	17,747
Deferred Tax Liabilities	2,465	5,408	21,416	25,743	25,743	25,743	25,743
Capital Employed	4,28,142	4,25,684	4,27,051	4,36,002	4,33,977	4,68,478	5,08,421
Gross Block	23,642	21,313	21,780	20,434	22,034	23,634	25,234
Less: Accum. Deprn.	7,171	7,730	9,224	10,710	12,276	13,892	15,559
Net Fixed Assets	16,472	13,582	12,556	9,723	9,757	9,741	9,675
Investment Property	25,955	25,545	26,626	28,688	28,688	28,688	28,688
Goodwill on Consolidation	9,443	9,443	9,443	9,443	9,443	9,443	9,443
Capital WIP	887	942	811	611	3,230	5,849	8,467
Total Investments	1,85,658	1,96,455	1,97,795	1,94,811	2,05,707	2,24,794	2,45,670
Curr. Assets, Loans&Adv.	3,20,155	2,86,835	2,77,810	2,96,004	2,95,565	3,32,116	3,66,664
Inventory	2,24,862	2,10,866	2,01,075	1,93,612	1,44,803	1,81,890	1,85,269
Account Receivables	7,204	5,813	5,636	5,492	5,997	7,114	7,673
Cash and Bank Balance	24,204	14,069	9,316	22,747	63,801	39,838	62,343
Loans and Advances	63,884	56,087	61,783	74,152	80,964	1,03,273	1,11,379
Curr. Liability & Prov.	1,30,426	1,07,118	97,988	1,03,278	1,18,413	1,42,152	1,60,186
Account Payables	10,563	12,345	23,229	24,379	27,230	30,290	31,587
Other Current Liabilities	1,18,395	93,727	73,820	78,041	90,161	1,10,650	1,27,291
Provisions	1,469	1,046	940	858	1,022	1,212	1,308
Net Current Assets	1,89,728	1,79,717	1,79,822	1,92,726	1,77,152	1,89,964	2,06,479
Misc Expenditure	0	0	0	0	0	0	0
Appl. of Funds	4,28,142	4,25,684	4,27,051	4,36,002	4,33,977	4,68,478	5,08,421

MOTILAL OSWAL

Financials and valuations

Ratios							
Y/E March	FY20	FY21	FY22	FY23	FY24E	FY25E	FY26E
Basic (INR)							
EPS	1.0	4.6	6.7	11.4	10.3	16.2	18.1
Cash EPS	2.2	7.3	10.2	12.2	15.2	23.4	26.0
BV/Share	193.1	198.1	203.8	211.3	221.4	239.7	260.6
DPS	0.0	2.0	3.0	4.0	3.0	3.0	3.0
Payout (%)	0.0	45.3	49.5	48.7	29.1	18.5	16.6
Valuation (x)							
P/E	537.5	121.6	84.0	49.5	73.7	46.8	42.0
Cash P/E	259.7	76.9	55.5	46.1	50.0	32.5	29.2
P/BV	2.9	2.8	2.8	2.7	3.4	3.2	2.9
EV/Sales	17.5	26.8	25.0	24.7	29.4	25.1	23.0
EV/EBITDA	93.7	102.2	82.0	81.5	91.9	69.4	60.1
Dividend Yield (%)	0.0	0.4	0.5	0.7	0.4	0.4	0.4
FCF per share	1.2	6.2	10.8	9.3	27.2	-8.6	9.8
Return Ratios (%)							
RoE	0.6	3.3	4.6	5.5	6.6	9.7	10.0
RoCE	2.5	2.4	3.5	3.4	4.2	5.3	5.5
RoIC	-8.7	3.3	5.3	5.3	7.2	10.5	11.1
Working Capital Ratios							
Fixed Asset Turnover (x)	2.6	2.5	2.6	2.8	2.8	3.1	3.2
Asset Turnover (x)	0.1	0.1	0.1	0.1	0.1	0.2	0.2
Inventory (Days)	1,349	1,422	1,284	1,241	850	900	850
Debtor (Days)	43	39	36	35	35	35	35
Creditor (Days)	63	83	148	156	160	150	145
Leverage Ratio (x)							
Current Ratio	2.5	2.7	2.8	2.9	2.5	2.3	2.3
Interest Cover Ratio	0.7	1.5	2.6	4.0	5.2	13.6	13.5
Net Debt/Equity	0.2	0.1	0.1	0.0	-0.1	-0.1	-0.1

Consolidated - Cash Flow Statement							(INR m)
Y/E March	FY20	FY21	FY22	FY23	FY24E	FY25E	FY26E
OP/(Loss) before Tax	6,535	8,396	11,646	15,024	19,490	28,056	31,865
Depreciation	2,003	1,595	1,494	1,486	1,566	1,616	1,666
Interest & Finance Charges	9,407	5,562	6,247	3,921	-1,169	-2,951	-3,036
Direct Taxes Paid	-422	4,015	2,198	-858	-4,904	-7,059	-8,017
(Inc)/Dec in WC	-10,644	-7,020	7,540	5,628	56,628	-36,775	5,990
CF from Operations	6,879	12,547	29,124	25,202	71,611	-17,113	28,468
Others	-3,322	2,055	-806	-1,450	0	0	0
CF from Operating incl EO	3,557	14,602	28,318	23,752	71,611	-17,113	28,468
Free Cash Flow	2,170	15,294	26,833	23,115	67,392	-21,332	24,249
(Pur)/Sale of Investments	-9,571	-5,318	4,085	-13,014	0	0	0
Others	76,038	6,131	6,327	9,026	4,664	4,795	5,171
CF from Investments	65,081	1,505	8,928	-4,626	445	576	952
Issue of Shares	32,374	5,087	0	0	0	0	0
Inc/(Dec) in Debt	-95,349	-17,459	-26,785	-8,736	-22,000	0	0
Interest Paid	-23,819	-7,202	-6,328	-3,702	-1,576	0	510
Dividend Paid	-8,077	-1,987	-4,969	-7,428	-7,426	-7,426	-7,426
Others	-347	-276	-200	-266	0	0	0
CF from Fin. Activity	-95,218	-21,838	-38,282	-20,131	-31,002	-7,426	-6,916
Inc/Dec of Cash	-26,580	-5,731	-1,037	-1,005	41,054	-23,963	22,505
Opening Balance	42,663	16,084	10,353	9,316	8,311	49,365	25,402
Closing Balance	16,084	10,353	9,316	8,311	49,365	25,402	47,907

Investment in securities market are subject to market risks. Read all the related documents carefully before investing

Explanation of Investment Rating		
Investment Rating	Expected return (over 12-month)	
BUY	>=15%	
SELL	<-10%	
NEUTRAL	< - 10 % to 15%	
UNDER REVIEW	Rating may undergo a change	
NOT RATED	We have forward looking estimates for the stock but we refrain from assigning recommendation	

*In case the recommendation given by the Research Analyst is inconsistent with the investment rating legend for a continuous period of 30 days, the Research Analyst shall be within following 30 days take appropriate measures to make the recommendation consistent with the investment rating legend. Disclosures

The following Disclosures are being made in compliance with the SEBI Research Analyst Regulations 2014 (herein after referred to as the Regulations).

Motilal Oswal Financial Services Ltd. (MOFSL) is a SEBI Registered Research Analyst having registration no. INH000000412. MOFSL, the Research Entity (RE) as defined in the Regulations, is engaged in the business of providing Stock broking services, Depository participant services & distribution of various financial products. MOFSL is a listed public company, the details in respect of which are available on www.motilaloswal.com. MOFSL (erstwhile Motilal Oswal Securities Limited - MOSL) is registered with the Securities & Exchange Board of India (SEBI) and is a registered Trading Member with National Stock Exchange of India Ltd. (NSE) and Bombay Stock Exchange Limited (BSE), Multi Commodity Exchange of India Limited (MCX) and National Commodity & Derivatives Exchange Limited (NCDEX) for its stock broking activities & is Depository participant with Central Depository Services Limited (CDSL) National Securities Depository Limited (NSDL), NERL, COMRIS and CCRL and is member of Association of Mutual Funds of India (AMFI) for distribution of financial products and Insurance Regulatory & Development Authority of India (IRDA) as Corporate Agent for insurance products. Details of associate entities of Motilal Oswal Financial Services Limited are available on the website at http://c

MOFSL and its associate company(ies), their directors and Research Analyst and their relatives may; (a) from time to time, have a long or short position in, act as principal in, and buy or sell the securities or derivatives thereof of companies mentioned herein. (b) be engaged in any other transaction involving such securities and earn brokerage or other compensation or act as a market maker in the financial instruments of the company(ies) discussed herein or act as an advisor or lender/borrower to such company(ies) or may have any other potential conflict of interests with respect to any recommendation and other related information and opinions.; however the same shall have no bearing whatsoever on the specific recommendations made by the analyst(s), as the recommendations made by the analyst(s) are completely independent of the views of the associates of MOFSL even though there might exist an inherent conflict of interest in some of the stocks mentioned in the research report.

MOFSL and / or its affiliates do and seek to do business including investment banking with companies covered in its research reports. As a result, the recipients of this report should be aware that MOFSL may have a potential conflict of interest that may affect the objectivity of this report. Compensation of Research Analysts is not based on any specific merchant banking, investment banking or brokerage service transactions. Details of pending Enquiry Proceedings of Motilal Oswal Financial Services Limited are available on the website at service transactions. Details of pending Enquiry Procu https://galaxy.motilaloswal.com/ResearchAnalyst/PublishViewLitigation.aspx Enquiry Proceedings

A graph of daily closing prices of securities is available at www.nseindia.com, www.bseindia.com. Research Analyst views on Subject Company may vary based on Fundamental research and Technical Research. Proprietary trading desk of MOFSL or its associates maintains arm's length distance with Research Team as all the activities are segregated from MOFSL research activity and therefore it can have an independent view with regards to Subject Company for which Research Team have expressed their views.

Regional Disclosures (outside India)

This report is not directed or intended for distribution to or use by any person or entity resident in a state, country or any jurisdiction, where such distribution, publication, availability or use would be contrary to law, regulation or which would subject MOFSL & its group companies to registration or licensing requirements within such jurisdictions.

For Hong Kong:

This report is distributed in Hong Kong by Motilal Oswal capital Markets (Hong Kong) Private Limited, a licensed corporation (CE AYY-301) licensed and regulated by the Hong Kong Securities and Futures Commission (SFC) pursuant to the Securities and Futures Ordinance (Chapter 571 of the Laws of Hong Kong) "SFO". As per SEBI (Research Analyst Regulations) 2014 Motilal Oswal Securities (SEBI Reg. No. INH000000412) has an agreement with Motilal Oswal capital Markets (Hong Kong) Private Limited for distribution of research report in Hong Kong. This report is intended for distribution only to "Professional Investors" as defined in Part I of Schedule 1 to SFO. Any investment or investment activity to which this document relates is only available to professional investor and will be engaged only with professional investors." Nothing here is an offer or solicitation of these securities, products and services in any jurisdiction where their offer or sale is not qualified or exempt from registration. The Indian Analyst(s) who compile this report is/are not located in Hong Kong & are not conducting Research Analysis in Hong Kong.

For U.S.

Motilal Oswal Financial Services Limited (MOFSL) is not a registered broker - dealer under the U.S. Securities Exchange Act of 1934, as amended (the 1934 act and under applicable state laws in the United States. In addition MOFSL is not a registered investment adviser under the U.S. Investment Advisers Act of 1940, as amended (the "Advisers Act" and together with the 1934 Act, the "Acts), and under applicable state laws in the United States. Accordingly, in the absence of specific exemption under the Acts, any brokerage and investment services provided by MOFSL, including the products and services described herein are not available to or intended for U.S. persons. This report is intended for distribution only to "Major Institutional Investors" as defined by Rule 15a-6(b)(4) of the Exchange Act and interpretations thereof by SEC (henceforth referred to as "major institutional investors"). This document must not be acted on or relied on by persons who are not major institutional investors. Any investment or investment activity to which this document relates is only available to major institutional investors and will be engaged in only with major institutional investors. In relations investment activity to which this document relates is only available to major institutional investors and will be engaged in only with major institutional investors. In reliance on the exemption from registration provided by Rule 15a-6 of the U.S. Securities Exchange Act of 1934, as amended (the "Exchange Act") and interpretations thereof by the U.S. Securities and Exchange Commission ("SEC") in order to conduct business with Institutional Investors based in the U.S., MOFSL has entered into a chaperoning agreement with a U.S. registered broker-dealer, Motilal Oswal Securities International Private Limited. ("MOSIPL"). Any business interaction pursuant to this report will have to be executed within the provisions of this chaperoning agreement.

The Research Analysts contributing to the report may not be registered /qualified as research analyst with FINRA. Such research analyst may not be associated persons of the U.S. registered broker-dealer, MOSIPL, and therefore, may not be subject to NASD rule 2711 and NYSE Rule 472 restrictions on communication with a subject company, public appearances and trading securities held by a research analyst account.

For Singapore
In Singapore, this report is being distributed by Motilal Oswal Capital Markets Singapore Pte Ltd ("MOCMSPL") (Co. Reg. NO. 201129401Z) which is a holder of a capital markets services license and an exempt financial adviser in Singapore. As per the approved agreement under Paragraph 9 of Third Schedule of Securities and Futures Act (CAP 289) and Paragraph 11 of First Schedule of Financial Advisors Act (CAP 110) provided to MOCMSPL by Monetary Authority of Singapore. Persons in Singapore should contact MOCMSPL in respect of any matter arising from, or in connection with this report/publication/communication. This report is distributed solely to persons who qualify as "Institutional Investors", of which some of whom may consist of "accredited" institutional investors as defined in section 4A(1) of the Securities and Futures Act, Chapter 289 of Singapore ("the SFA"). Accordingly, if a Singapore person is not or ceases to be such an institutional investor, such Singapore Person must immediately discontinue any use of this Report and inform MOCMSPL.

Specific Disclosures

- MOFSL, Research Analyst and/or his relatives does not have financial interest in the subject company, as they do not have equity holdings in the subject company.
- MOFSL, Research Analyst and/or his relatives do not have actual/beneficial ownership of 1% or more securities in the subject company
- MOFSL, Research Analyst and/or his relatives have not received compensation/other benefits from the subject company in the past 12 months
- MOFSL, Research Analyst and/or his relatives do not have material conflict of interest in the subject company at the time of publication of research report
- Research Analyst has not served as director/officer/employee in the subject company 5
- MOFSL has not acted as a manager or co-manager of public offering of securities of the subject company in past 12 months
- MOFSL has not received compensation for investment banking/ merchant banking/brokerage services from the subject company in the past 12 months
- MOFSL has not received compensation for other than investment banking/merchant banking/brokerage services from the subject company in the past 12 months
- MOFSL has not received any compensation or other benefits from third party in connection with the research report
- MOFSL has not engaged in market making activity for the subject company

The associates of MOFSL may have:

- financial interest in the subject company
- actual/beneficial ownership of 1% or more securities in the subject company at the end of the month immediately preceding the date of publication of the Research Report or date of the public
- received compensation/other benefits from the subject company in the past 12 months
- any other potential conflict of interests with respect to any recommendation and other related information and opinions.; however the same shall have no bearing whatsoever on the specific recommendations made by the analyst(s), as the recommendations made by the analyst(s) are completely independent of the views of the associates of MOFSL even though there might exist an inherent conflict of interest in some of the stocks mentioned in the research report.
- acted as a manager or co-manager of public offering of securities of the subject company in past 12 months
- be engaged in any other transaction involving such securities and earn brokerage or other compensation or act as a market maker in the financial instruments of the company(ies) discussed herein or act as an advisor or lender/borrower to such company(ies)
- received compensation from the subject company in the past 12 months for investment banking / merchant banking / brokerage services or from other than said services
- Served subject company as its clients during twelve months preceding the date of distribution of the research report.

9 27 January 2024

MOTILAL OSWAL DLF

The associates of MOFSL has not received any compensation or other benefits from third party in connection with the research report

Above disclosures include beneficial holdings lying in demat account of MOFSL which are opened for proprietary investments only. While calculating beneficial holdings, It does not consider demat accounts which are opened in name of MOFSL for other purposes (i.e holding client securities, collaterals, error trades etc.). MOFSL also earns DP income from clients which are not considered in above disclosures.

Analyst Certification

The views expressed in this research report accurately reflect the personal views of the analyst(s) about the subject securities or issues, and no part of the compensation of the research analyst(s) was, is, or will be directly or indirectly related to the specific recommendations and views expressed by research analyst(s) in this report.

Terms & Conditions:

This report has been prepared by MOFSL and is meant for sole use by the recipient and not for circulation. The report and information contained herein is strictly confidential and may not be altered in any way, transmitted to, copied or distributed, in part or in whole, to any other person or to the media or reproduced in any form, without prior written consent of MOFSL. The report is based on the facts, figures and information that are considered true, correct, reliable and accurate. The intent of this report is not recommendatory in nature. The information is obtained from publicly available media or other sources believed to be reliable. Such information has not been independently verified and no guaranty, representation of warranty, express or implied, is made as to its accuracy, completeness or correctness. All such information and opinions are subject to change without notice. The report is prepared solely for informational purpose and does not constitute an offer document or solicitation of offer to buy or sell or subscribe for securities or other financial instruments for the clients. Though disseminated to all the customers simultaneously, not all customers may receive this report at the same time. MOFSL will not treat recipients as customers by virtue of their receiving this report.

The report and information contained herein is strictly confidential and meant solely for the selected recipient and may not be altered in any way, transmitted to, copied or distributed, in part or in whole, to any other person or to the media or reproduced in any form, without prior written consent. This report and information herein is solely for informational purpose and may not be used or considered as an offer document or solicitation of offer to buy or sell or subscribe for securities or other financial instruments. Nothing in this report constitutes investment, legal, accounting and tax advice or a representation that any investment or strategy is suitable or appropriate to your specific circumstances. The securities discussed and opinions expressed in this report may not be suitable for all investors, who must make their own investment decisions, based on their own investment objectives, financial positions and needs of specific recipient. This may not be taken in substitution for the exercise of independent judgment by any recipient. Each recipient of this document should make such investigations as it deems necessary to arrive at an independent evaluation of an investment in the securities of companies referred to in this document (including the merits and risks involved), and should consult its own advisors to determine the merits and risks of such an investment. The investment discussed or views expressed may not be suitable for all investors. Certain transactions -including those involving futures, options, another derivative products as well as non-investment grade securities - involve substantial risk and are not suitable for all investors. No representation or warranty, express or implied, is made as to the accuracy, completeness or fairness of the information and opinions contained in this document. The Disclosures of Interest Statement incorporated in this document is provided solely to enhance the transparency and should not be treated as endorsement of the views expressed in the report. This information is subject to change without any prior notice. The Company reserves the right to make modifications and alternations to this statement as may be required from time to time without any prior approval. MOFSL, its associates, their directors and the employees may from time to time, effect or have effected an own account transaction in, or deal as principal or agent in or for the securities mentioned in this document. They may perform or seek to perform investment banking or other services for, or solicit investment banking or other business from, any company referred to in this report. Each of these entities functions as a separate, distinct and independent of each other. The recipient should take this into account before interpreting the document. This report has been prepared on the basis of information that is already available in publicly accessible media or developed through analysis of MOFSL. The views expressed are those of the analyst, and the Company may or may not subscribe to all the views expressed therein. This document is being supplied to you solely for your information and may not be reproduced, redistributed or passed on, directly or indirectly, to any other person or published, copied, in whole or in part, for any purpose. This report is not directed or intended for distribution to, or use by, any person or entity who is a citizen or resident of or located in any locality, state, country or other jurisdiction, where such distribution, publication, availability or use would be contrary to law, regulation or which would subject MOFSL to any registration or licensing requirement within such jurisdiction. The securities described herein may or may not be eligible for sale in all jurisdictions or to certain category of investors. Persons in whose possession this document may come are required to inform themselves of and to observe such restriction. Neither the Firm, not its directors, employees, agents or representatives shall be liable for any damages whether direct or indirect, incidental, special or consequential including lost revenue or lost profits that may arise from or in connection with the use of the information. The person accessing this information specifically agrees to exempt MOFSL or any of its affiliates or employees from, any and all responsibility/liability arising from such misuse and agrees not to hold MOFSL or any of its affiliates or employees responsible for any such misuse and further agrees to hold MOFSL or any of its affiliates or employees free and harmless from all losses, costs, damages, expenses that may be suffered by the person accessing this information due to any errors and delays.

This report is meant for the clients of Motilal Oswal only.

Investment in securities market are subject to market risks. Read all the related documents carefully before investing.

Registration granted by SEBI and certification from NISM in no way guarantee performance of the intermediary or provide any assurance of returns to investors.

Registered Office Address: Motilal Oswal Tower, Rahimtullah Sayani Road, Opposite Parel ST Depot, Prabhadevi, Mumbai-400025; Tel No.: 022 - 71934200 / 71934263; www.motilaloswal.com Correspondence Address: Palm Spring Centre, 2nd Floor, Palm Court Complex, New Link Road, Malad (West), Mumbai- 400 064. Tel No: 022 71881000. Details of Compliance Officer: Neeraj Aganwal, Email Id: na@motilaloswal.com, Contact No.:022-40548085.

Grievance Redressal Cell:

Ms. Hemangi Date 022 40548000 / 022 67490600 query@motilaloswal.com Ms. Kumud Upadhyay 022 40548082 servicehead@motilaloswal.com	Contact Person	Contact No.	Email ID
	Ms. Hemangi Date	022 40548000 / 022 67490600	query@motilaloswal.com
000 (05 (0000)	Ms. Kumud Upadhyay	022 40548082	servicehead@motilaloswal.com
Mr. Ajay Menon 022 40548083 am@motilaloswal.com	Mr. Ajay Menon	022 40548083	am@motilaloswal.com

Registration details of group entities.: Motilal Oswal Financial Services Ltd. (MOFSL): INZ000158836 (BSE/NSE/MCX/NCDEX); CDSL and NSDL: IN-DP-16-2015; Research Analyst: INH000000412 . AMFI: ARN .: 146822. IRDA Corporate Agent – CA0579. Motilal Oswal Financial Services Ltd. is a distributor of Mutual Funds, PMS, Fixed Deposit, Insurance, Bond, NCDs and IPO products Customer having any query/feedback/ clarification may write to query@motilaloswal.com. In case of grievances for any of the services rendered by Motilal Oswal Financial Services Limited (MOFSL) write to

grievances@motilaloswal.com, for DP to dpgrievances@motilaloswal.com

10 27 January 2024