

February 21, 2024

## Daily Currency & Commodities Outlook

Daily Recommendations						
Commodity/Index	Expiry	Action	Entry	Target	Stop Loss	Time Frame
Copper	March	Buy	726-727	734	723	Intraday
EURINR	February	Buy	89.58-89.60	90.00	89.40	Intraday

### Research Analysts

Jay Thakkar jay.thakkar@icicisecurities.com **Raj Deepak Singh** rajdeepak.singh@icicisecurities.com

Saif Mukadam saif.mukadam@icicisecurities.com Anup Sahu anup.sahu@icicisecurities.com

## **Daily Snapshot**



### **News and Developments**

- Spot gold prices almost hit the \$2030 mark on Tuesday amid fall in US treasury yields and softer dollar as most investors remained cautious ahead of the FOMC minutes. Further, persistent tension in the middle east fueled the demand for safe haven asset.
- The US dollar index edged lower to 104.2 on Tuesday after US January leading indicators fell more than expected.
- US 10-year treasury yields slipped to 4.256% and 2-year treasury yield, which typically moves in step with interest rate slide below 4.59%.
- As per CME Fed-watch tool, expectations for Fed to cut rate in March dipped to 8.5% and prospects of rate cut in May jumped to 33% against 28% a day ago
- Crude oil prices lost more than 1% on Tuesday amid worries about global oil demand. EIA in its report pointed towards lower growth in coming year due to shifts towards renewable energy. Meanwhile, persistence geopolitical tension in the Mideast supported oil prices to trim its losses.
- Copper prices advanced yesterday amid weaker dollar and as China cuts its mortgage rates for the first time since June 2023. China in an effort reduced the benchmark mortgage rates by 25 bps to support the economy. Further, depleting inventories in LME also supported its rise.
- NYMEX natural gas prices remained under pressure amid higher production and above average temperatures in US. The Energy Information Administration last week said inventories of the fuel stood at 2.54-trillion cubic feet, 15.9% above the five-year average.

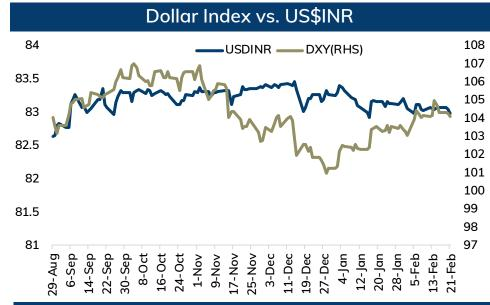
Price Performance				
Commodity	LTP (₹)	Change	LTP (\$)	Change
Gold	62167	0.26%	2024.41	0.36%
Silver	71255	-0.07%	23.00	-0.08%
Copper	725.2	0.69%	8500.00	0.78%
Aluminium	199.3	0.94%	2193.50	-0.16%
Zinc	212.1	-1.71%	2379.00	-0.94%
Lead	177.2	-0.17%	2048.00	0.24%
WTI Crude Oil	6430	-1.35%	78.18	-1.28%
US Nat Gas	138.9	0.51%	1.58	-2.05%

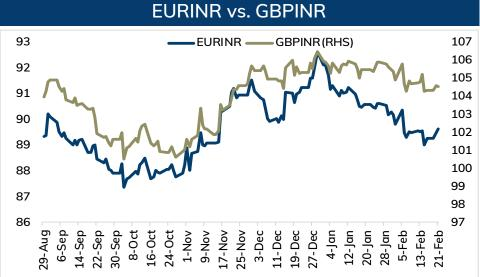
Domestic Currencies					
Close	% Change	Open Interest	Change in OI	Volume	Change in Vol
82.98	-0.07%	2484140	59494	1196014	349407
89.64	0.15%	142439	-7552	125633	-4752
104.56	-0.02%	187636	-4369	143257	-72184
	Close 82.98 89.64	Close % Change 82.98 -0.07% 89.64 0.15%	Close % Change Open Interest 82.98 -0.07% 2484140 89.64 0.15% 142439	Close % Change Open Interest Change in OI 82.98 -0.07% 2484140 59494 89.64 0.15% 142439 -7552	82.98 -0.07% 2484140 59494 1196014 89.64 0.15% 142439 -7552 125633

	D	aily St	rategy Fol	llow-up	)	
Commodity/Index	Expiry	Action	Entry	Target	Stoploss	Comment
Copper	February	Buy	717.50-718	725	714	Not Initiated
EURINR	February	Sell	89.48-89.50	89.10	89.70	Stoploss Triggered

## **Currency Outlook**







#### Rupee Outlook

- Rupee appreciated yesterday amid weak dollar and decline in US
  treasury yields. Further, rise in risk appetite in the domestic markets
  supported domestic currency. Meanwhile, dollar demand from
  importers capped sharp gains.
- Rupee is likely to appreciate today amid soft dollar and fall in US treasury yields. Dollar lost it strength after China cut interest rate in a bid to support economic growth, raising hopes of additional stimulus form China which would boost global growth. Additionally, investor will evaluate FOMC meeting minutes for new clues on when Fed is probable to begin cutting rates. Moreover, rupee may gain strength on likely inflows and optimistic domestic market sentiments. USDINR Feb may slip towards 82.85 levels as long as it sustains below 83.10 levels

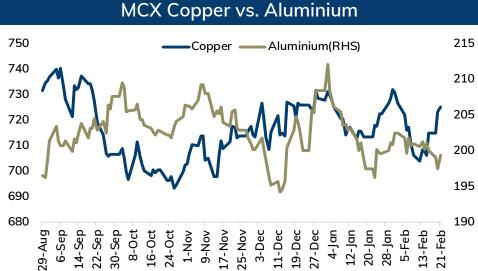
#### **Euro and Pound Outlook**

- Euro gained by 0.28% yesterday amid weak dollar and improved economic data from euro zone. Eurozone new car registrations increased in January and construction output rose by the most in 10 months in December. For today, EURUSD is likely to hold the support near 1.0770 level and rise towards 1.0850 level amid weak dollar and signs of economic strength in the Eurozone. EURINR Feb may rise towards 90.00 level as long as it trades above 89.35 levels
- Pound is expected to rise further towards 1.2700 level amid weak dollar and expectation of improved economic data from Britain. Meanwhile, sharp upside may be capped on dovish statement from BOE Governor Andrew Bailey. He said that he was comfortable with investors betting on interest rate cuts this year. GBPINR Feb is likely to move north towards 105.0 level as long as it stays above 104.40 levels

### Metal's Outlook







#### **Bullion Outlook**

- Spot gold is expected to consolidate in the range of \$2000 and \$2025 ahead of today's FOMC minutes. Further, investors will keep an eye on key comments from the Fed members to get more clarity on the timing of interest rate cut. While, demand for safe haven may rise due to the ongoing tension in the Middle east.
- MCX Gold April price is expected to face the resistance at 62,400 and weaken towards the immediate support at 61,800. Only close below 61,800 it would turn weaker and slide towards 61,400.
- MCX Silver is expected to face the hurdle near 72,200 and move lower towards 70,800. Only a sustained move below 70,800, would weaken further towards 70,400.

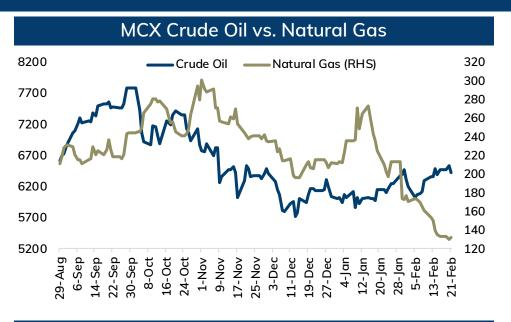
#### **Base Metal Outlook**

- Copper prices are expected to hold its gains and move higher amid tightness in the physical market. Further, hopes of fresh round of stimulus from China to support the struggling property sector would help the red metal to trade firm. Moreover, depleting stocks at LME registered warehouses and cut of 25 bps in 5-year lending rates by PBOC would also provide necessary support to the metal. Meanwhile, focus will remain on FOMC minutes, which may give some clues on timing of first interest rate cut.
- MCX Copper March is expected to hold the 20 day EMA at 724 and rise towards 734. Only a sustained move above 734 would push the price towards 739.
- Aluminum March future is expected to find support near 199 and move higher towards 203.50..

Source: Bloomberg, Reuters, ICICI Direct Research

## **Energy Outlook**





	Daily Commodity Pivot Levels					
Commodity	S2	S1	Pivot	R1	R2	
Gold	61792	61979	62119	62306	62446	
Silver	70752	71003	71277	71528	71802	
Copper	715.2	720.2	723.1	728.0	730.9	
Aluminium	193.9	196.6	198.4	201.1	202.8	
Zinc	209.4	210.7	212.9	214.2	216.4	
Lead	176.4	176.8	177.1	177.5	177.8	
Crude Oil	6298	6364	6444	6510	6590	
Nat Gas	135	137	139	141	143	

### **Energy Outlook**

- NYMEX Crude oil is expected to find support near \$75.50 and regain its strength towards \$78.50 amid increasing supply concerns due to unrest in the Mideast. Persistent attacks on the ships in the Red sea has kindled the tensions again, which might support the oil prices to stay above the \$75.50 mark. Meanwhile, uncertain demand outlook in the coming year due to higher interest rate stance and sluggish growth outlook in China would dent any major up move in price.
- MCX Crude oil March is expected to find support near 6300 and move higher towards 6520. Only a move above 6520 it would open the doors towards 6640. On the contrary, below 6300 it would slide towards 6200.
- MCX Natural gas is expected to find support near 128 and move higher towards 136. Its upside could be capped amid warm winter weather forecast.

Daily Currency Pivot Levels					
Futures	S2	S1	Pivot	R1	R2
US\$INR (Feb)	82.87	82.93	82.99	83.05	83.11
US\$INR (Mar)	82.96	83.01	83.07	83.13	83.19
EURINR (Feb)	89.26	89.45	89.58	89.77	89.91
EURINR (Mar)	89.42	89.60	89.73	89.91	90.04
GBPINR (Feb)	104.30	104.43	104.56	104.69	104.82
GBPINR (Mar)	104.40	104.52	104.65	104.77	104.89
JPYINR (Feb)	55.22	55.29	55.35	55.41	55.47
JPYINR (Mar)	55.57	55.64	55.69	55.76	55.81

# **Key Parameters**



	Major Currency	Pairs	
Currencies	Close	Pvs. Close	% Change
DXY	104.08	104.29	-0.20%
US\$INR	82.97	83.02	-0.05%
EURUSD	1.0808	1.0779	0.27%
EURINR	89.60	89.38	0.25%
GBPUSD	1.2623	1.2594	0.23%
GBPINR	104.57	104.48	0.09%

	10 year government - (	Global Bonds	Yields
Country	Close	Pvs. Close	Change
India	7.061	7.099	-0.038
US	4.275	4.279	-0.0039
Germany	2.373	2.411	-0.038
UK	4.041	4.108	-0.067
Japan	0.734	0.735	-0.001

	US Crude Stocks Ch	nange (Barrel	s)
Release Date	Time (IST)	Actual	Forecast
2/14/2024	9:00 PM	12.0M	3.3M
2/7/2024	9:00 PM	5.5M	1.7M
1/31/2024	9:00 PM	1.2M	-0.8M
1/24/2024	9:00 PM	-9.2M	-1.2M
1/18/2024	9:30 PM	-2.5M	-0.6M
1/10/2024	9:00 PM	1.3M	-0.2M
1/4/2024	9:00 PM	-5.5M	-3.2M

LME Warehouse Stocks (Tonnes)					
Commodity	Current Stock	Change in Stock	% Change		
Copper	125925	-2375	-1.85%		
Aluminium	564675	15075	2.74%		
Zinc	269400	-650	-0.24%		
Lead	178500	-1450	-0.81%		
Nickel	70320	-18	-0.03%		

## **Economic Calendar**



Date & Time (IST)	Country	Data & Events	Actual	Expected	Previous	Impact
Monday, February 19, 2024						
5:31 AM	UK	Rightmove HPI m/m	0.90%	-	1.30%	Medium
All Day	US	Bank Holiday	-	-	-	Medium
Tuesday, February 20, 2024						
6:45 AM	China	1-y Loan Prime Rate	3.45%	3.45%	3.45%	Medium
6:45 AM	China	5-y Loan Prime Rate	3.95%	4.10%	4.10%	Medium
3:45 PM	UK	Monetary Policy Report Hearings	-	-	-	Medium
Wednesday, February 21, 2024						
4:30 PM	UK	CBI Industrial Order Expectations	-	-27	-30	Medium
6:30 PM	US	FOMC Member Bostic Speaks	-	-	-	Medium
8:30 PM	Europe	Consumer Confidence	-	-16	-16	Medium
Thursday, February 22, 2024						
12:30 AM	US	FOMC Meeting Minutes	-	-	-	High
1:45 PM	Europe	French Flash Manufacturing PMI	-	43.5	43.1	High
2:00 PM	Europe	German Flash Manufacturing PMI	-	46.1	45.5	High
2:30 PM	Europe	Flash Manufacturing PMI	-	47	46.6	High
3:00 PM	UK	Flash Manufacturing PMI	-	47.5	47	High
7:00 PM	US	Unemployment Claims	-	217K	212K	High
8:15 PM	US	Flash Manufacturing PMI	-	50.1	50.7	High
8:15 PM	US	Flash Services PMI	-	52	52.5	High
8:30 PM	US	Existing Home Sales	-	3.97M	3.78M	Medium
9:00 PM	US	Natural Gas Storage	-	-	-49B	Medium
9:30 PM	US	Crude Oil Inventories	-	-	12.0M	Medium
Friday, February 23, 2024						
12:30 PM	Europe	German Final GDP q/q	-	-0.30%	-0.30%	Medium
2:30 PM	Europe	German ifo Business Climate	-	85.5	85.2	Medium





Pankaj Pandey Head – Research pankaj.pandey@icicisecurities.com

ICICI Direct Research Desk,

ICICI Securities Limited,

Third Floor, Brillanto House,

Road No 13, MIDC,

Andheri (East)

Mumbai – 400 093

research@icicidirect.com

### Disclaimer



I/We, Jay Thakkar MBA (Finance), Raj Deepak Singh BE, MBA (Finance), Saif Mukadam BSc, MMS (Finance), Anup Sahu BSc, MBA (Finance) Research Analysts, authors and the names subscribed to this report, hereby certify that all of the views expressed in this research report accurately reflect our views about the subject issuer(s) or securities. We also certify that no part of our compensation was, is, or will be directly or indirectly or indirectly created to the specific recommendation(s) or view(s) in this report. It is also confirmed that above mentioned Analysts of this report not received any compensation from the companies mentioned in the report in the preceding twelve months and do not serve a on officer, director or employee of the companies mentioned in the report in the

Terms & conditions and other disclosures:

ICICI Securities Limited (ICICI Securities) is a full-service, integrated investment banking and is, inter alia, engaged in the business of stock brokering and distribution of financial products.

ICICI Securities is Sebi registered stock broker, merchant banker, investment adviser, portfolio manager and Research Analyst. ICICI Securities is registered with Insurance Regulatory Development Authority of India Limited (IRDAI) as a composite corporate agent and with PFRDA as a Point of Presence. ICICI Securities Limited Research Analyst SEBI Registration Number – INH000000990. ICICI Securities Limited SEBI Registration is INZ00018361 for stock broker. Registered Office Address: ICICI Venture House, Appasaheb Marathe Marg, Prabhadevi, Mumbai – 400 025. CIN: L67120MH1995PLC086241, Tel: (91 22) 6807 7100. ICICI Securities is a subsidiary of ICICI Bank which is India's largest private sector bank and has its various subsidiaries engaged in businesses of housing finance, asset management, life insurance, general insurance, enter a variable on www.icicibank.com.

#### Investments in securities market are subject to market risks. Read all the related documents carefully before investing.

Registration granted by Sebi and certification from NISM in no way guarantee performance of the intermediary or provide any assurance of returns to investors. None of the research recommendations promise or guarantee any assured, minimum or risk-free return to the investors.

Name of the Compliance officer (Research Analyst): Mr. Atul Agrawal
Contact number: 022-40701000 E-mail Address: complianceofficer@icicisecurities.com

For any queries or grievances: Mr. Prabodh Avadhoot Email address: headservicequality@icicidirect.com Contact Number: 18601231122

ICICI Securities is one of the leading merchant bankers/ underwriters of securities and participate in virtually all securities trading markets in India. We and our associates might have investment banking and other business relationship with a significant percentage of companies covered by our Investment Research Department. ICICI Securities and its analysts, persons reporting to analysts and their relatives are generally prohibited from maintaining a financial interest in the securities or derivatives of any companies that the analysts cover.

Recommendation in reports based on technical and derivative analysis centre on studying charts of a stock's price movement, outstanding positions, trading volume etc as opposed to focusing on a company's fundamentals and, as such, may not match with the recommendation in fundamental reports. Investors may visit icicidirect.com to view the Fundamental and Technical Research Reports.

Our proprietary trading and investment businesses may make investment decisions that are inconsistent with the recommendations expressed herein.

The information and opinions in this report have been prepared by ICICI Securities and are subject to change without any notice. The report and information contained herein is strictly confidential and meant solely for the selected recipient and may not be altered in any way, transmitted to, copied or distributed, in part or in whole, to any other person or to the media or reproduced in any form, without prior written consent of ICICI Securities. While we would endeavour to update the information herein on a reasonable basis, ICICI Securities is under no obligation to update or keep the information current. Also, there may be regulatory, compliance or other reasons that may prevent ICICI Securities from doing so. Non-rated securities indicate that rating on a particular security has been suspended temporarily and such suspension is in compliance with applicable regulations and/or ICICI Securities policies, in circumstances where ICICI Securities might be acting in an advisory capacity to this company, or in certain other circumstances.

This report is based on information obtained from public sources and sources believed to be reliable, but no independent verification has been made nor is its accuracy or completeness guaranteed. This report and information herein is solely for informational purpose and shall not be used or considered as an offer document or solicitation of offer to buy or sell or subscribe for securities or other financial instruments. Though disseminated to all the customers simultaneously, not all customers may receive this report as a seme time. ICICI Securities will not treat recipients as customers by virtue of their receiving this report. Nothing in this report constitutes investment, legal, accounting and tax advice or a representation that any investments or strategy is suitable or propriate to your specific circumstances. The securities discussed and opinions expressed in this report may not be suitable for all investors, who must make their own investment deicisions, based on their own investment objectives, financial positions and needs of specific recipient. This may not be taken in substitution for the exercise of independent judgment by any recipient. The recipient should independently evaluate the investment risks. The value and return on investment may vary because of changes in interest rates, foreign exchange rates or any other reason. ICICI Securities accepts no liabilities whatsoever for any loss or damage of any kind arising out of the use of this report. Past performance is not necessarily a guide to future performance. Investors are advised to see Risk Disclosure Document to understand the risks associated before investing in the securities markets. Actual results may differ materially from those set forth in projections. Forward-looking statements are not predictions and may be subject to change without notice.

ICICI Securities or its associates might have managed or co-managed public offering of securities for the subject company or might have been mandated by the subject company for any other assignment in the past twelve months.

ICICI Securities or its associates might have received any compensation from the companies mentioned in the report during the period preceding twelve months from the date of this report for services in respect of managing or co-managing public offerings, corporate finance, investment banking or merchant banking, brokerage services or other advisory service in a merger or specific transaction.

ICICI Securities or its associates might have received any compensation for products or services other than investment banking or merchant banking or brokerage services from the companies mentioned in the report in the past twelve months.

ICICI Securities encourages independence in research report preparation and strives to minimize conflict in preparation of research report. ICICI Securities or its analysts did not receive any compensation or other benefits from the companies mentioned in the report or third party in connection with preparation of the research report. Accordingly, neither ICICI Securities nor Research Analysts and their relatives have any material conflict of interest at the time of publication of this report.

Compensation of our Research Analysts is not based on any specific merchant banking, investment banking or brokerage service transactions.

ICICI Securities or its subsidiaries collectively or Research Analysts or their relatives do not own 1% or more of the equity securities of the Company mentioned in the report as of the last day of the month preceding the publication of the research report.

### Disclaimer



Since associates of ICICI Securities and ICICI Securities as an entity are engaged in various financial service businesses, they might have financial interests or actual/ beneficial ownership of one percent or more or other material conflict of interest in various companies including the subject company/companies mentioned in this report.

ICICI Securities may have issued other reports that are inconsistent with and reach different conclusion from the information presented in this report.

Neither the Research Analysts nor ICICI Securities have been engaged in market making activity for the companies mentioned in the report.

We submit that no material disciplinary action has been taken on ICICI Securities by any Regulatory Authority impacting Equity Research Analysis activities.

This report is not directed or intended for distribution to, or use by, any person or entity who is a citizen or resident of or located in any locality, state, country or other jurisdiction, where such distribution, publication, availability or use would be contrary to law, regulation or which would subject ICICI Securities and affiliates to any registration or licensing requirement within such jurisdiction. The securities described herein may or may not be eligible for sale in all jurisdictions or to certain category of investors. Persons in whose possession this document may come are required to inform themselves of and to observe such restriction.