

March 1, 2024

Daily Currency & Commodities Outlook

		Daily Rec	ommendati	ons		
Commodity/Index	Expiry	Action	Entry	Target	Stop Loss	Time Frame
Gold Mini	April	Buy	62440-62450	62900	62200	Intraday
USDINR	March	Sell	82.97-82.98	82.82	83.07	Intraday

Research Analysts

Jay Thakkar jay.thakkar@icicisecurities.com Raj Deepak Singh rajdeepak.singh@icicisecurities.com

Saif Mukadam saif.mukadam@icicisecurities.com Anup Sahu anup.sahu@icicisecurities.com

Daily Snapshot



News and Developments

- Spot gold prices moved higher yesterday after the most awaited US PCE price index decelerated in January keeping the rate cut hopes alive. Last months headline price index was up 2.4% from previous reading of 2.6% and the core PCE price index up by 2.8% against 2.9% in December. Meanwhile, hawkish comments from the Fed officials checked its upside.
- The US dollar index rebounded towards the later part of the day amid hawkish Fed member's speech. The hawkish comments from San Francisco Fed President Daly and Atlanta Fed President Bostic pushed back the chances of Fed rate cuts until later this year. Earlier the dollar traded lower amid weaker economic numbers and slowest pace of rise in Jan core PCE index.
- US 10-year treasury yields dipped to 4.25% and the 2-year treasury yield, which typically moves in step with interest rate slide towards 4.64%.
- Crude oil prices remained steady as investors awaited the OPEC's
 decision on the extension of its current supply agreements.
 Meanwhile, stronger dollar and weaker economic numbers checked
 its upside. On the other hand persistence tension in the Mideast and
 attacks in the Red Sea supported the NYMEX crude to hold above the
 \$78 mark.
- Copper prices pared its earlier gains amid strong dollar and sluggish growth in the Chinese property sector. Meanwhile, hopes of fresh round of stimulus from China ahead of the next week's annual parliamentary meeting limited its downside.
- NYMEX natural gas prices pared its losses and moved towards \$1.85/MMBtu after the EIA reported a bigger than expected storage draw. US utilities pulled 96 (bcf) of gas out of storage last week, more than market expectations of a 88 bcf draw

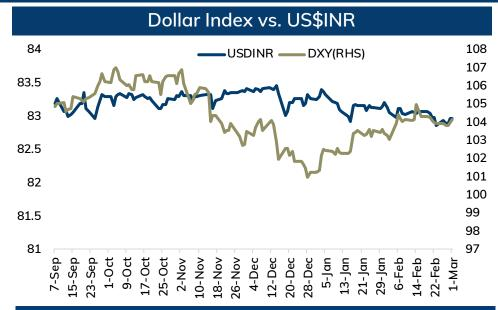
Price Performance				
Commodity	LTP (₹)	Change	LTP (\$)	Change
Gold	62567	0.51%	2044.30	0.48%
Silver	69665	1.40%	22.68	0.97%
Copper	733.1	1.03%	8493.50	0.53%
Aluminium	196.9	-1.48%	2228.00	1.71%
Zinc	216.5	1.60%	2426.00	0.48%
Lead	177.2	0.00%	2059.00	-1.15%
WTI Crude Oil	6513	-0.11%	78.26	-0.36%
US Nat Gas	157.1	0.26%	1.86	-1.33%

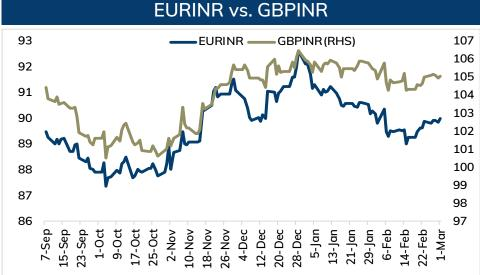
Domestic Currencies						
Futures	Close	% Change	Open Interest	Change in OI	Volume	Change in Vol
USDINR (26th Mar)	82.97	0.00%	2327889	158469	1606895	130012
EURINR (26th Mar)	90.02	0.19%	108545	1691	135979	-24143
GBPINR (26th Mar)	105.08	0.10%	197859	-1661	173845	-123633

		Daily St	rategy Fo	llow-up)	
Commodity/Index	Expiry	Action	Entry	Target	Stoploss	Comment
Crude Oil	March	Buy	6460-6450	6580	6380	Not Initiated
EURINR	March	Buy	89.80-89.82	90.20	89.60	Not Initiated

Currency Outlook







Rupee Outlook

- Rupee ended little changed yesterday amid dollar demand from importers. Moreover, investors remained cautious ahead of India's GDP data for the October-December quarter and the US personal consumption expenditures price index.
- Rupee is likely to appreciate today buoyed by softness in dollar and decline in US treasury yields. Yields slipped after data showed price gain in US were smallest in nearly 3 years, boosting market expectations that the Federal Reserve will start cutting interest rates in June. Additionally, upbeat economic data from India will support domestic pair. India's GDP registered robust growth of 8.4% in Q3FY24. Moreover, rise in risk appetite in the domestic market and FII inflows would aid rupee to gain further strength. USDINR March likely to slip towards 82.80 levels as long as it sustains below 83.07 levels

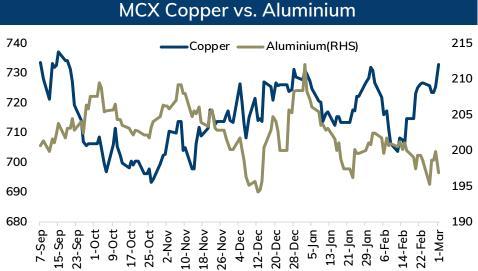
Euro and Pound Outlook

- Euro edged lower by 0.30% yesterday. Euro erased early gains and moved south amid recovery in dollar, unexpected decline in German Retail sales and ease in German CPI. For today, EURUSD is likely to hold the support near 1.0780 level and rise towards 1.0850 level amid expectation of correction in dollar and hawkish comments from ECB officials. Meanwhile, investors will remain cautious ahead of consumer price data from euro zone. Headline inflation is forecasted to ease to 2.5% YoY in February from 2.8% in January. EURINR March may rise towards 90.20 level as long as it trades above 89.60 levels
- Pound is expected to rise further towards 1.2670 level amid expectation of correction in dollar. Meanwhile, markets will remain cautious ahead of BOE officials comments to get fresh cues on rate trajectory and budget scheduled next week. GBPINR March is likely to move north towards 105.20 level as long as it stays above 104.70 levels

Metal's Outlook







Bullion Outlook

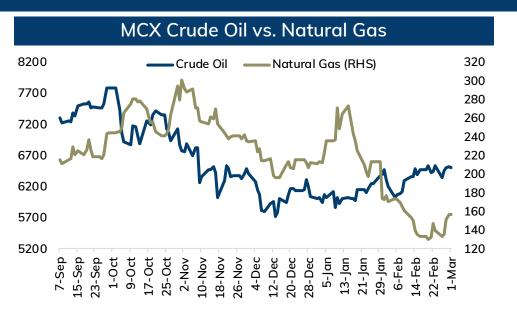
- Spot gold is expected to hold the support of \$2030 and rise towards \$2060, amid softness in the dollar. The dollar could trim its gains on expectation of contraction in the manufacturing PMI numbers. Further moderation in PCE price index, would keep the hopes of rate cut in June alive. Moreover, escalating tension in the Mideast and Ukraine would bring safe haven buying in to the bullions. The CME Fed-Watch tool indicates more than 52% probability of 25 bps rate cut in June. Meanwhile, comments from the Fed members would also be eyed.
- MCX Gold April price is expected to hold the support near 62100 and extend its rally towards 62900.
- MCX Silver May is likely to rise towards 72100, as long as it holds above the key support of 70,200.

Base Metal Outlook

- Copper prices are expected to remain in a tight range ahead of the next weeks annual parliamentary meeting from China. Meanwhile, contraction in the manufacturing activity in US and Europe would limit its upside. Whereas, expectation of fresh round of stimulus from the top metal consumer China and depleting LME inventories could provide some support to the red metal.
- MCX Copper March is expected to move in the band of 723 and 730.
 Only close below 723 it would turn weaker towards 719.
- Aluminum March future is expected to trade in the band of 198-202.
 Only a move above 202 would open the doors towards 204.50.

Energy Outlook





Daily Commodity Pivot Levels					
Commodity	S2	S1	Pivot	R1	R2
Gold	61888	62227	62458	62797	63028
Silver	68584	69124	69484	70024	70384
Copper	727.8	730.4	732.7	735.3	737.6
Aluminium	196.9	196.9	196.9	196.9	196.9
Zinc	215.7	216.1	216.4	216.8	217.2
Lead	177.2	177.2	177.2	177.2	177.2
Crude Oil	6420	6466	6518	6564	6616
Nat Gas	150	153	157	160	164

Energy Outlook

- NYMEX Crude oil is expected to face the hurdle near \$79.50 and dip towards the \$77 mark on expectation of weaker economic numbers from US. Further, sluggish growth in China and higher interest rate outlook by the Fed could hurt prices. On the other hand, expectation of further extension to the current supply agreement by OPEC+ in its next meeting would limit the downside in oil prices.
- MCX Crude oil March is expected to face the hurdle near 6600 and move lower towards 6450. Below 6450, 6350 holds key support.
- MCX Natural gas March futures is expected to hold the support near 150 and move higher towards 162. Only below 150 it would turn weaker.

	Daily C	Currency	Pivot Lev	/els	
Futures	S2	S1	Pivot	R1	R2
US\$INR (Mar)	82.90	82.93	82.97	83.00	83.04
US\$INR (Apr)	83.04	83.07	83.09	83.12	83.15
EURINR (Mar)	89.82	89.92	90.02	90.12	90.22
EURINR (Apr)	90.03	90.13	90.23	90.33	90.43
GBPINR (Mar)	104.95	105.01	105.09	105.16	105.24
GBPINR (Apr)	105.07	105.12	105.20	105.26	105.34
JPYINR (Mar)	55.48	55.54	55.64	55.70	55.81
JPYINR (Apr)	55.88	55.95	56.05	56.11	56.21

Key Parameters



Major Currency Pairs					
Currencies	Close	Pvs. Close	% Change		
DXY	104.16	103.98	0.17%		
US\$INR	82.91	82.93	-0.02%		
EURUSD	1.0805	1.0838	-0.30%		
EURINR	89.98	89.56	0.47%		
GBPUSD	1.2625	1.2662	-0.29%		
GBPINR	105.02	104.71	0.30%		

	10 year government - (Global Bonds	Yields
Country	Close	Pvs. Close	Change
India	7.078	7.066	0.012
US	4.250	4.264	-0.0137
Germany	2.411	2.459	-0.048
UK	4.124	4.185	-0.061
Japan	0.709	0.700	0.009

	US Crude Stocks Ch	nange (Barrel	s)
Release Date	Time (IST)	Actual	Forecast
2/28/2024	9:00 PM	4.2M	3.1M
2/22/2024	9:30 PM	3.5M	3.9M
2/14/2024	9:00 PM	12.0M	3.3M
2/7/2024	9:00 PM	5.5M	1.7M
1/31/2024	9:00 PM	1.2M	-0.8M
1/24/2024	9:00 PM	-9.2M	-1.2M
1/18/2024	9:30 PM	-2.5M	-0.6M

LME Warehouse Stocks (Tonnes)					
Commodity	Current Stock	Change in Stock	% Change		
Copper	122675	-2150	-1.72%		
Aluminium	589650	-2025	-0.34%		
Zinc	276100	8050	3.00%		
Lead	181225	11350	6.68%		
Nickel	72630	3300	4.76%		

Economic Calendar



Date & Time (IST)	Country	Data & Events	Actual	Expected	Previous	Impact
Monday, February 26, 2024						
8:30 PM	US	New Home Sales	661K	680K	664K	Medium
Tuesday, February 27, 2024						
12:30 PM	Europe	German GfK Consumer Climate	-29	-29	-29.7	Medium
7:00 PM	US	Durable Goods Orders m/m	-6.10%	-4.70%	0.00%	Medium
7:30 PM	US	S&P/CS Composite-20 HPI y/y	6.10%	6%	5.40%	Medium
8:30 PM	US	CB Consumer Confidence	106.7	114.8	114.8	High
8:30 PM	US	Richmond Manufacturing Index	-5	-4	-15	Medium
Wednesday, February 28, 2024						
7:00 PM	US	Prelim GDP q/q	3.20%	3.30%	3.30%	High
7:00 PM	US	Prelim GDP Price Index q/q	1.60%	1.50%	1.50%	High
9:00 PM	US	Crude Oil Inventories	4.2M	3.1M	3.5M	Medium
Thursday, February 29, 2024						
12:30 PM	Europe	German Retail Sales m/m	-0.40%	0.50%	-1.60%	Medium
All Day	Europe	German Prelim CPI m/m	0.40%	0.50%	0.20%	High
1:30 PM	Europe	Spanish Flash CPI y/y	2.80%	2.80%	3.40%	Medium
5:30 PM	India	GDP Annual Estimate YoY	7.60%	6.90%	7.30%	High
5:30 PM	India	GDP YoY	8.40%	6.50%	7.60%	High
7:00 PM	US	Core PCE Price Index m/m	0.40%	0.40%	0.20%	High
7:00 PM	US	Unemployment Claims	215K	209K	201K	High
7:00 PM	US	Personal Spending m/m	0.20%	0.20%	0.70%	Medium
8:15 PM	US	Chicago PMI	44	47.9	46	Medium
8:30 PM	US	Pending Home Sales m/m	-4.90%	1.50%	5.70%	Medium
9:00 PM	US	Natural Gas Storage	-96B	-	-60B	Medium
Friday, March 01, 2024						
7:00 AM	China	Manufacturing PMI	49.1	49.1	49.2	High
7:00 AM	China	Non-Manufacturing PMI	51.4	50.8	50.7	High
7:15 AM	China	Caixin Manufacturing PMI	50.9	50.7	50.8	High
3:30 PM	Europe	CPI Flash Estimate y/y	-	2.50%	2.80%	Medium
8:30 PM	US	ISM Manufacturing PMI	-	49.5	49.1	High
8:30 PM	US	Revised UoM Consumer Sentiment	-	79.6	79.6	High

Source: Bloomberg, Reuters, ICICI Direct Research





Pankaj Pandey Head – Research pankaj.pandey@icicisecurities.com

ICICI Direct Research Desk,

ICICI Securities Limited,

Third Floor, Brillanto House,

Road No 13, MIDC,

Andheri (East)

Mumbai – 400 093

research@icicidirect.com

Disclaimer



I/We, Jay Thakkar MBA (Finance), Raj Deepak Singh BE, MBA (Finance), Saif Mukadam BSc, MMS (Finance), Anup Sahu BSc, MBA (Finance) Research Analysts, authors and the names subscribed to this report, hereby certify that all of the views expressed in this research report accurately reflect our views about the subject issuer(s) or view(s) in this report, the also certify that no part of our compensation was, is, or will be directly or indirectly or indirectly related to the specific recommendation(s) or view(s) in this report have above mentioned and view or traceived any compensation from the componies mentioned in the report in the preceding twelve months and do not serve an officer, director or employee of the componies mentioned in the report in the

Terms & conditions and other disclosures:

ICICI Securities Limited (ICICI Securities) is a full-service, integrated investment banking and is, inter alia, engaged in the business of stock brokering and distribution of financial products.

ICICI Securities is Sebi registered stock broker, merchant banker, investment adviser, portfolio manager and Research Analyst. ICICI Securities is registered with Insurance Regulatory Development Authority of India Limited (IRDAI) as a composite corporate agent and with PFRDA as a Point of Presence. ICICI Securities Limited Research Analyst SEBI Registration Number – INH00000990. ICICI Securities Limited SEBI Registration is INZ000183631 for stock broker. Registered Office Address: ICICI Venture House, Appasaheb Marathe Marg, Prabhadevi, Mumbai – 400 025. CIN: L67120MH1995PLC086241, Tel: (91 22) 6807 7100. ICICI Securities is a subsidiary of ICICI Bank which is India's largest private sector bank and has its various subsidiaries engaged in businesses of housing finance, asset management, life insurance, general insurance, venture capital fund management, etc. ("associates"), the details in respect of which are available on www.icicibank.com.

Investments in securities market are subject to market risks. Read all the related documents carefully before investing.

Registration granted by Sebi and certification from NISM in no way guarantee performance of the intermediary or provide any assurance of returns to investors. None of the research recommendations promise or guarantee any assured, minimum or risk-free return to the investors.

Name of the Compliance officer (Research Analyst): Mr. Atul Agrawal
Contact number: 022-40701000 E-mail Address: complianceofficer@icicisecurities.com

For any queries or grievances: Mr. Prabodh Avadhoot Email address: headservicequality@icicidirect.com Contact Number: 18601231122

ICICI Securities is one of the leading merchant bankers/ underwriters of securities and participate in virtually all securities trading markets in India. We and our associates might have investment banking and other business relationship with a significant percentage of companies covered by our Investment Research Department. ICICI Securities and its analysts, persons reporting to analysts and their relatives are generally prohibited from maintaining a financial interest in the securities or derivatives of any companies that the analysts cover.

Recommendation in reports based on technical and derivative analysis centre on studying charts of a stock's price movement, outstanding positions, trading volume etc as opposed to focusing on a company's fundamentals and, as such, may not match with the recommendation in fundamental reports. Investors may visit icicidirect.com to view the Fundamental and Technical Research Reports.

Our proprietary trading and investment businesses may make investment decisions that are inconsistent with the recommendations expressed herein.

The information and opinions in this report have been prepared by ICICI Securities and are subject to change without any notice. The report and information contained herein is strictly confidential and meant solely for the selected recipient and may not be altered in any way, transmitted to, copied or distributed, in part or in whole, to any other person or to the media or reproduced in any form, without prior written consent of ICICI Securities. While we would endeavour to update the information herein on a reasonable basis, ICICI Securities is under no obligation to update or keep the information current. Also, there may be regulatory, compliance or other reasons that may prevent ICICI Securities from doing so. Non-rated securities indicate that rating on a particular security has been suspended temporarily and such suspension is in compliance with applicable regulations and/or ICICI Securities policies, in circumstances where ICICI Securities might be acting in an advisory capacity to this company, or in certain other circumstances.

This report is based on information obtained from public sources and sources believed to be reliable, but no independent verification has been made nor is its accuracy or completeness guaranteed. This report and information herein is solely for informational purpose and shall not be used or considered as an offer document or solicitation of offer to buy or sell or subscribe for securities or other financial instruments. Though disseminated to all the customers simultaneously, not all customers may receive this report as a seme time. ICICI Securities will not treat recipients as customers by virtue of their receiving this report. Nothing in this report constitutes investment, legal, accounting and tax advice or a representation that any investments or strategy is suitable or propriate to your specific circumstances. The securities discussed and opinions expressed in this report may not be suitable for all investors, who must make their own investment deicisions, based on their own investment objectives, financial positions and needs of specific recipient. This may not be taken in substitution for the exercise of independent judgment by any recipient. The recipient should independently evaluate the investment risks. The value and return on investment may vary because of changes in interest rates, foreign exchange rates or any other reason. ICICI Securities accepts no liabilities whatsoever for any loss or damage of any kind arising out of the use of this report. Past performance is not necessarily a guide to future performance. Investors are advised to see Risk Disclosure Document to understand the risks associated before investing in the securities markets. Actual results may differ materially from those set forth in projections. Forward-looking statements are not predictions and may be subject to change without notice.

ICICI Securities or its associates might have managed or co-managed public offering of securities for the subject company or might have been mandated by the subject company for any other assignment in the past twelve months.

ICICI Securities or its associates might have received any compensation from the companies mentioned in the report during the period preceding twelve months from the date of this report for services in respect of managing or co-managing public offerings, corporate finance, investment banking or merchant banking, brokerage services or other advisory service in a merger or specific transaction.

ICICI Securities or its associates might have received any compensation for products or services other than investment banking or merchant banking or brokerage services from the companies mentioned in the report in the past twelve months.

ICICI Securities encourages independence in research report preparation and strives to minimize conflict in preparation of research report. ICICI Securities or its analysts did not receive any compensation or other benefits from the companies mentioned in the report or third party in connection with preparation of the research report. Accordingly, neither ICICI Securities nor Research Analysts and their relatives have any material conflict of interest at the time of publication of this report.

Compensation of our Research Analysts is not based on any specific merchant banking, investment banking or brokerage service transactions.

ICICI Securities or its subsidiaries collectively or Research Analysts or their relatives do not own 1% or more of the equity securities of the Company mentioned in the report as of the last day of the month preceding the publication of the research report.

Disclaimer



Since associates of ICICI Securities and ICICI Securities as an entity are engaged in various financial service businesses, they might have financial interests or actual/ beneficial ownership of one percent or more or other material conflict of interest in various companies including the subject company/companies mentioned in this report.

ICICI Securities may have issued other reports that are inconsistent with and reach different conclusion from the information presented in this report.

Neither the Research Analysts nor ICICI Securities have been engaged in market making activity for the companies mentioned in the report.

We submit that no material disciplinary action has been taken on ICICI Securities by any Regulatory Authority impacting Equity Research Analysis activities.

This report is not directed or intended for distribution to, or use by, any person or entity who is a citizen or resident of or located in any locality, state, country or other jurisdiction, where such distribution, publication, availability or use would be contrary to law, regulation or which would subject ICICI Securities and affiliates to any registration or licensing requirement within such jurisdiction. The securities described herein may or may not be eligible for sale in all jurisdictions or to certain category of investors. Persons in whose possession this document may come are required to inform themselves of and to observe such restriction.