



Key Indices Update

Indices	Close	Change (%)
Nifty	19694.00	0.19 🗸
Sensex	65655.15	لا 0.21
Мідсар	41856.45	0.11 🗷
Smallcap	13872.80	لا 0.07

Trend Strength Indicator

Nifty 50 Stocks above 200 EMA	NSE Advance / Decline
41	1296/1186

Key Data

Data	Current	Previous
Dow Jones	35,151.0	34,947.3
U.S. Dollar Index	103.44	103.89
Brent Crude (USD/BBL)	82.03	80.84
US 10Y Bond Yield (%)	4.41	4.46
India 10Y Bond Yield (%)	7.25	7.21

Sectoral Data

Sector	Close	Change (%)
Banking	43571.70	لا 0.03
Auto	16775.50	لا 0.77
Energy	28298.65	لا 0.05
Finservice	20687.50	لا 0.12
FMCG	52543.95	0.40 🗵
IT	32373.20	0.57 🗷
Media	2263.90	لا 0.53 ك ا
Metal	6771.05	لا 0.48
Pharma	15816.10	0.07 🗷
Realty	692.30	لا 0.06

Flls F&O Data

Sector	Buy/Sell	Change in OI
Index Futures	26.99	-2.06%
Index Options	-17464.19	1.57%
Stock Futures	-1121.72	0.26%
Stock Options	-210.62	1.57%

FII & DII Cash Segment (₹ in cr)

Category	Amount	MTD	YTD
FII	-646	-7056	-58396
DII	78	9219	165439

Fundamental

Refer Page 02

NOV 21, 2023

Stock for Inv	estment/			
Stock Name	Sector	*CMP (₹)	TP (₹)	Upside (%)
HAVELLS	Consumer Electricals	1,276	1,551	21.6%

*CMP as on Nov 20, 2023

Top News

- + Tech Mahindra along with its subsidiary Tech Mahindra (Americas) has entered into collaboration with NEOM Tech and Digital.
- + Titagarh Rail Systems along with ABB have formed a strategic partnership to supply propulsion systems for metro rolling stock projects.

Technical

Refer Page 03-04

- + Nifty started the week on a subdued note and closed almost unchanged
- + Mixed trend was witnessed on the sectoral front wherein IT posted decent gains while auto and metal ended in the red.
- → We reiterate our **bullish view** and suggest continuing with the "buy on dips" approach.
- **→** Stock of the Day-BHARTIARTL.

Derivatives

Refer Page 05-06

- + No major activity by FIIs in index futures but they sold Index options worth INR 17K cr. Domestic retail participants have covered 8k Index shorts.
- → Nifty & Banknifty futures OI **reduced** by 4.2% & 1.3% respectively.
- Nifty 19,700 & above calls added noticeable OI; PCR-OI reduced to 0.91.
- → Banknifty 43,500 & 43,700 straddle added plentiful OI with other strike puts also adding some; PCR-OI at 0.69.
- + Shorts formed in **BALKRISIND**, **BAJFINANCE**, **ABFRL**, **BANDHANBNK**, **L&TFH & ASHOKLEY**.





Fundamental

Top **News**

01

Tech Mahindra announced that the company along with its subsidiary **Tech Mahindra** (Americas) has entered into collaboration with **NEOM Tech and Digital** to provide **technology and digital services** that support the **cognitive foundation** of cities and communities. The companies agreed to **provide product** and **platform development services** to **Tonomus** and other **NEOM group companies**.

- 02
- The Tata Power Company announced that its subsidiary Tata Power Renewable Energy has crossed the 1.4 GW capacity of group captive projects in last seven months. It is set to construct a 41MW captive solar plant for Tata Power's upcoming 4.3GW Solar cell & module manufacturing facility in Tamil Nadu.
- 03
- **Titagarh Rail Systems** announced that the company along with **ABB** have formed a **strategic partnership** to supply **propulsion systems** for **metro rolling stock projects**. The two companies came together to **build on their potential and synergy** to become an **established player** in the **Indian market** and **expand its market base** to other projects and countries.
- 04
- Container Corporation of India announced that the company along with Indraprastha Gas have signed a MoU to explore the possibility of setting up LNG/LCNG infrastructure within the premise of CONCOR terminals. The MoU signifies the commitment of companies to reduce carbon emissions and promote a cleaner, greener future for the transportation industry.
- 05

Karnataka Bank announced strategic corporate tie-up with HDFC Life Insurance to offer life insurance products to its customers. The bank is set to deliver a host of benefits to customers seeking financial security and life protection.

Stock for Investment

Havells India Ltd.

Stock Symbol	HAVELLS
Sector	Consumer
*CMP (₹)	1,276
Target Price (₹)	1,551
Upside %	21.6%

- + Havells has presence across a wide spectrum of industrial & domestic products such as wires & cables, fans and home appliances. Besides, it acquired Llyod business in 2017 which has healthy contribution in its revenue at ~21% as of H1FY24.
- + Its Q2FY24 revenue grew at a moderate pace of 6% YoY, impacted by lower demand in cables and other segments. EBITDA was Rs 372 Cr, up by 29.8% YoY with a margin of 9.5% which improved by 175bps YoY. PAT was reported at Rs 249 Cr, up by 33.8% YoY.
- + The company aims to increase its capacity and gain market share for its Llyod AC business over coming years. Additionally, it is expanding its capacity in the industrial wires and cables segment which will further add to the revenue growth.
- + The company is expected to benefit from stable commodity prices while festive period followed by seasonality of products shall enable the company to post healthy volume, revenue and margin expansion.
- + Financially, we estimate its **revenue/EBITDA/PAT** to grow at a CAGR of **14.2%/30.4%/34.7% over FY23-25E** and maintain a **Buy** rating with a target price of **Rs. 1,551.**

*CMP as on Nov 20, 2023





Technicals

Seeing time-wise correction. Maintain focus on stock selection.

NIFTY	S1	S2	R1	R2
19694.00 🗵 37.80 (0.19%)	19640	19500	19800	19880



- + Nifty started the week on a subdued note and closed almost unchanged
- Mixed trend was witnessed on the sectoral front wherein IT posted decent gains while auto and metal ended in the red.
- We reiterate our bullish view and suggest continuing with the "buy on dips" approach.
- Traders should stick with the other performing sectors and utilise this phase to gradually add quality names.

BANKNIFTY	S1	S2	R1	R2
43584.95 71.00 (0.00%)	43300	43000	43800	44100



- + Banking index remained volatile throughout the day and finally closed almost unchanged.
- + Mixed trend was witnessed among banking participants. Wherein Kotakbank, Indusind bank closed higher, while Axisbank and Bandhan bank remained subdued.
- + It has an intermediate hurdle around 43800 zone which coincides with moving average ribbon.
- + Traders should align their positions accordingly and focus on risk management.





Technicals

Stock of the day	Recom.	СМР (₹)	Range*	SL	Target
BHARTIARTL	BUY	963.75	960-965	938	1015



Note- * We may review initiation range based on opening

- + Bhartiartl has been in gradual uptrend from past more than 7 months and trading near life time highs.
- It has witnessed a fresh breakout from consolidation range with noticeable surge in volumes.
- + Stock is trading above all its key moving averages suggests bullish tone to continue.
- + We thus recommend creating fresh longs in the mentioned range.

' 0	Name	Price	Price %
Stocks	LATENTVIEW	450.50	9.25 🗷
n St ap	CYIENT	1834.50	5.84 7
Momentum Midcap	KPITTECH	1624.00	5.68 7
ome 1	GHCL	543.00	4.65 7
Š	EIHOTEL	243.30	4.65 7

K	Name	Price	Price %
Gainers	INDUSTOWER	192.20	3.00 ⊅
	PFC	324.25	2.53 🗷
5 F&O	RECLTD	346.75	2.05 🗷
	INDHOTEL	419.60	2.04 🗷
Тор	DIVISLAB	3672.95	2.00 7

	Name	Price	Price %
arts	INDUSTOWER	192.20	3.00 🗷
Charts	RECLTD	346.75	2.05 7
Bullish (CUB	150.00	1.80 7
Bu	BHARTIARTL	963.75	1.74 🗷
	METROPOLIS	1640.00	1.40 7

Name	Price	Price %	_
BHARTIARTL	963.75	1.74 🗷	Range Bred
ABB	4347.00	1.45 7	
INDIGO	2631.25	0.95 7	nge Break Breakdow
PEL	931.25	ע 0.67	Breakout, 1kdown
ADANIENT	2149.85	צ 2.67	

Name	Price	Price %	Top
BALKRISIND	2496.70	5.56 🗵	បា
IDEA	14.15	لا 2.75	F&O
ADANIENT	2149.85	ע 2.67	
RBLBANK	229.10	لا 2.43	Losers
RAMCOCEM	984.95	2.15 🗵	Ľ

Name	Price	Price %	_
BALKRISIND	2496.70	5.56 \(\right\)	Bearish
RBLBANK	229.10	צ 2.43	
MGL	1034.00	1.38 🗵	Charts
JUBLFOOD	521.25	וע 1.29	ırts
MOTHERSON	88.90	ו.28 צ	



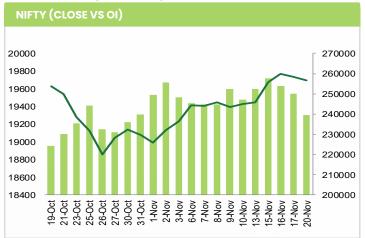


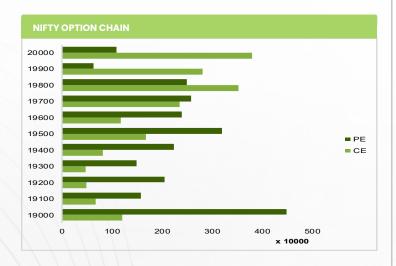
Derivatives

No major change in Data Points. Continue with Stock Specific Approach.

Nifty	
Nifty	19694.00
OI (In contracts)	239486
CHANGE IN OI (%)	-4.18
PRICE CHANGE (%)	-0.19
IMPLICATION	LONGTINMINDING

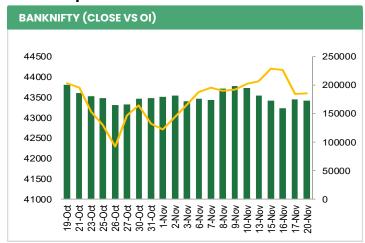
- Nifty futures closed below VWAP of 19,760 with a decline of 4.2% OI. 19,700 & above calls added meaningful OI; PCR-OI at 0.91.
- In continuation to the prevailing consolidation, Index ended marginally lower with decline of some OI. A mixed trend was witnessed on the sectoral front wherein IT posted gains whereas METAL & AUTO ended in red. With no major change in data points, we believe this consolidation might continue in the near term. It's Prudent to keep a Stock Specific Approach & Playing the Range: 19,550-19,850.

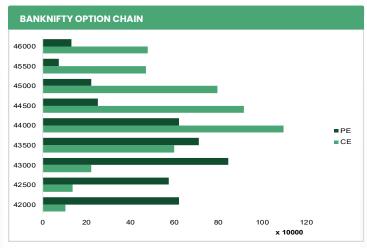






- Banknifty futures closed around VWAP of 43,742 with a decline of 1.3% OI. 43,500 straddle attracted significant OI.
- Trading indecisive, Banking index ended unchanged with decline of some OI. In line with the index, all majors ended on a flattish note wherein KOTAKBANK & INDUSINDBK closed in green. With the index failing to cross the hurdle at 43,600-800, it's reasonable to avoid Fresh Positional Longs, meanwhile Intraday, Look for SHORTING on bounce with 44,200 as Stop being Stock Specific.









Derivatives

Symbol		Price	Price %	OI	OI %
EXIDEIND		282.9	0.2	5640	12.8
COALIND	IA	348.5	0.9	32306	12.1
COFORGI	5	731.35	0.8	8504	10.7
CUB		150.6	2.0	7504	9.6
SAIL		90.65	1.4	17013	8.0

Symbol	Price	Price %	OI	OI %
BALKRISIND	2502.05	-5.7	7307	17.6
BAJFINANCE	7095.35	-2.1	55127	12.3
ABFRL	214.1	-0.9	13536	6.1
BANDHANBNK	214.5	-1.3	27223	5.6
L&TFH	140	-1.2	13979	5.4

Stock Dynamics

- + BALKRISIND added significant OI with fall in price from a key supply area near 2650. Maintain a negative bias with stop at 2650.
- + BAJFINANCE continued its downward move after failing to hold the 7200 levels. It added 12.3% OI and continues to look weak. Look to short near 7200.
- EXIDEIND added OI throughout the day without a clear direction in prices. Prudent to keep an eye and wait for a clear direction to emerge.
- + **COALINDIA** traded within a range while adding significant OI near a key resistance. Wait for breach of 344 levels before looking to go short.
- CUB traded on a positive note and added OI to the tune of around 9%. One can look to go long with a stop loss at 136.
- Consolidating in a range, ABFRL attracted plentiful OI. Do Wait & Watch in the stock.
- Finding resistance around 5700-5800 zone, COFORGE added meaningful OI. Look for Fresh Longs only above that.

Symbol	Price	Price %	OI	01%
ADANIENT	2153.3	-2.9	34697	3.3
ADANIPORTS	805.7	-0.9	72572	0.4
APOLLOHOSP	5481.9	-0.1	18020	-6.4
ASIANPAINT	3145.2	-1.1	27845	1.8
AXISBANK	992.3	-0.6	78617	2.2
BAJAJ-AUTO	5659.1	0.1	20745	-1.1
BAJAJFINSV	1597.9	-1.3	16949	-1.2
BAJFINANCE	7095.4	-2.1	55127	12.3
BHARTIARTL	964.1	1.4	39363	2.5
BPCL	392.4	0.4	15308	1.3
BRITANNIA	4723.6	-0.2	10022	-0.4
CIPLA	1249.6	-0.4	14480	-0.1
COALINDIA	347.9	0.7	31262	8.5
DIVISLAB	3686.3	2.0	13288	-0.9
DRREDDY	5613.7	-0.3	25050	-2.9
EICHERMOT	3849.4	-0.8	18041	0.1
GRASIM	1975.1	-0.2	21318	1.2
HCLTECH	1327.8	1.1	18861	2.3
HDFCBANK	1510.2	0.1	291973	0.8
HDFCLIFE	653.7	0.1	14489	0.0
HEROMOTOCO	3353.7	0.4	12638	-3.1
HINDALCO	499.2	-0.1	23761	1.5
HINDUNILVR	2512.6	-0.9	28205	0.0
ICICIBANK	924.4	-0.1	142516	1.6
INDUSINDBK	1506.9	0.4	48550	-1.1

Symbol	Price	Price %	OI	OI %
INFY	1441.9	-0.1	62380	2.1
ITC	438.0	-0.7	35049	1.8
JSWSTEEL	764.9	-0.9	26838	1.2
KOTAKBANK	1776.2	0.3	62653	-0.1
LT	3094.7	-0.7	28681	-0.9
LTIM	5576.3	0.7	9413	0.0
M&M	1557.2	-2.1	41394	0.1
MARUTI	10575.7	0.1	54262	-1.3
NESTLEIND	24362.5	-0.5	8510	-1.0
NTPC	251.3	-0.3	30782	-1.0
ONGC	198.1	0.5	15318	1.6
POWERGRID	210.1	0.0	17883	2.0
RELIANCE	2352.4	-0.5	177257	-0.5
SBILIFE	1390.1	-1.8	8769	-4.1
SBIN	565.8	0.1	78950	0.8
SUNPHARMA	1191.2	-0.5	32172	-1.0
TATACONSUM	934.2	-0.1	11664	1.6
TATAMOTORS	675.3	-1.2	48708	-0.9
TATASTEEL	124.6	-0.8	36051	-0.3
TCS	3521.2	0.3	72073	-1.0
TECHM	1213.3	0.6	25522	0.7
TITAN	3355.0	0.2	15129	-0.7
ULTRACEMCO	8693.6	-1.4	11592	-6.2
UPL	558.6	-1.0	24842	1.4
WIPRO	400.7	1.0	29452	0.6





Research Team

Name	Email ID
Siddarth Bhamre	siddarth.bhamre@religare.com
Ajit Mishra	ajit.mishra@religare.com
Manoj M Vayalar	manoj.vayalar@religare.com
Nirvi Ashar	nirvi.ashar@religare.com
Gaurav Arora	gaurav.arora3@religare.com
Akshay Tiwari	akshay.tiwari@religare.com
Abhijeet Banerjee	abhijeet.banerjee@religare.com
Gaurav Sharma	gauravsharma2@religare.com
Rohan Shah	rohan.shah@religare.com
Riddhika Mirajkar	riddhika.mirajkar@religare.com
Ashwani Harit	ashwani.harit@religare.com





Disclaimer

Before you use this research report, please ensure to go through the disclosure inter-alia as required under Securities and Exchange Board of India (Research Analysts) Regulations, 2014 and Research Disclaimer at the following link: https://www.religareonline.com/disclaimer

Specific analyst(s) specific disclosure(s) inter-alia as required under Securities and Exchange Board of India (Research Analysts) Regulations, 2014 is/are as under:

Statements on ownership and material conflicts of interest, compensation—Research Analyst (RA) [Please note that only in case of multiple RAs, if in the event answers differ inter-se between the RAs, then RA specific answer with respect to questions under F(a) to F(j) below, are given separately]:

S. No.	Statement	Ans	wer
		Yes	No
	I/we or any of my/our relative has any financial interest in the subject company? [If answer is yes, nature of Interest is given below this table]		No
	I/we or any of my/our relatives, have actual/beneficial ownership of one percent. or more securities of the subject company, at the end of the month immediately preceding the date of publication of the research report or date of the public appearance?		No
	I/we or any of my/our relative, has any other material conflict of interest at the time of publication of the research report or at the time of public appearance?		No
	I/we have received any compensation from the subject company in the past twelve months?		No
	I/we have managed or co-managed public offering of securities for the subject company in the past twelve months?		No
	I/we have received any compensation for brokerage services from the subject company in the past twelve months?		No
	I/we have received any compensation for products or services other than brokerage services from the subject company in the past twelve months?		No
	I/we have received any compensation or other benefits from the subject company or third party in connection with the research report?		No
	I/we have served as an officer, director or employee of the subject company?		No
	I/we have been engaged in market making activity for the subject company?		No

Nature of Interest if answer to F(a)	above is Yes:	Name(s	s) with S	3ignature(s) (of RA	.(s)
------------------------------------	----	---------------	--------	-----------	------------	------	-------	------

[Please note that only in case of multiple RAs and if the answers differ inter-se between the RAs, then RA specific answer with respect to questions under F(a) to F(j) above, are given below]

SS. No.	Name(s) of RA.	Signatures of RA	Serial Question of question which the signing RA needs to make a separate declaration / answer	Yes	No

Copyright in this document vests exclusively with RBL. This information should not be reproduced or redistributed or passed on directly or indirectly in any form to any other person or published, copied, in whole or in part, for any purpose, without prior written permission from RBL. We do not guarantee the integrity of any emails or attached files and are not responsible for any changes made to them by any other person.

No representations are being made about the performance or activities unless accompanied by data regarding performance, disclosures of all the risk factors, etc. and disclaimer that "Such representations are not indicative of future results