



9-Apr-25

Fundamental Outlook

Global Market Summary





9-Apr-25

- U.S. stocks dropped for a fourth straight trading day since Trump's tariffs announcements,
- 104% duties on imports from China will take effect even as the Trump administration moved to quickly start talks with other trading partners
- Global markets had previously posted gains on hopes that Trump might be willing to negotiate down the array of country and product-specific trade barriers
- European markets were down ~3-4%.
- Dow Futures is currently trading lower by 240 points (-0.6%), on hopes of trade negotiation
- Asian markets are trading lower with losses in the range of 3-5%.

Global Cues: Negative

Indian Market Summary





9-Apr-25

- Indian Equities ended with strong gains, recovering some of the losses from the previous trading session. This was on the back of gains in the Asian markets following a mild recovery in the US equities on Monday.
- Nifty50 rallied 1.7% to close at 22,536 level.
- Broader market reflected positive investor sentiments as Nifty Midcap100 and Smallcap100 indices gained over 2% each.
- FIIs: -Rs4,995 crore, DIIs +Rs3,097crore
- GIFT Nifty is trading lower by 163points (-0.7%)

Domestic Cues: Negative

News & Impact







Home First Finance Company India launched its Rs 1,250 crore QIP issue with a floor price set at Rs 1,019.25 per share as against yesterday closing price of Rs988.

Impact: Positive

Concord Biotech has received final approval from the USFDA to market its Teriflunomide tablets, which are available in 7 mg and 14 mg strengths. According to IQVIATM, the market size of Teriflunomide tablets is approximately \$402 million in the US, and the global market size is approximately \$908 million Impact: **Positive**

Signature Global: Best ever annual pre-sales of Rs102.9 bln in FY25, 42% growth YoY, surpassing FY25 guidance of Rs100 Bln. Achieved best ever annual collections of INR 43.8 bn in FY25, lower than it guidance of Rs60 bln. Pre-sales for March quarter was lower by 42% QoQ and 61% YoY while collection was higher by 8% and 16% respectively.

Impact: Neutral

Actionable Idea







Castrol CMP ₹194, TP ₹260, Upside 34%, Buy

- Brent Crude has fallen to its 3-year low on the back of concerns over global economic growth post US reciprocal tariffs and OPEC+ decision to increase output.
- This is beneficial for lubricant companies like Castrol, potentially leading to improved profit margins.
- Management is bullish on India's lubricant demand, given India's low car penetration, targeting above-industry growth (4-5%) and a 22-25% EBITDA margin.
- Castrol's focus on brand building, distribution expansion, and new product launches supports its market leadership.
- We expect ~23% EBITDA margin in both CY25 & CY26, reflecting confidence in its profitability and growth trajectory

View: Buy

Actionable Idea







Bajaj Finance CMP ₹8822

- Management has guided that its credit costs have peaked, it would look to accelerate AUM growth in the (Rural) B2C segment in the foreseeable future.
- In addition, BAF's partnership with Bharti Airtel has the potential to become huge over the medium term, given there are ~200m non-overlapping Airtel customers that can be targeted by BAF
- For FY26, management guided an AUM growth of ~25%, credit costs of <2%, and PAT growth of ~22-23%, contingent on a stable external environment.
- We estimate a CAGR of ~27%/23% in AUM/PAT over FY24-FY27 and expect BAF to deliver an RoA/ RoE of ~4.1%/21% in FY27.

View: Buy

Focus Ideas for the Month





9-Apr-25

Stock Name	Rating	CMP (Rs)	Target (Rs)	Upside (%)
SRF	Buy	2,756	3,540	28%
VBL	Buy	542	680	25%
Indian Hotels	Buy	772	960	24%
Amber Enterprise	Buy	6,448	7,800	21%
ICICI Bank	Buy	1,300	1,550	19%



9-Apr-25

Technical Outlook

Nifty Technical Outlook





9-Apr-25

NIFTY (CMP: 22535) Nifty immediate support is at 22350 then 22222 zones while resistance at 22700 then 22850 zones. Now it has to hold above 22500 zones for strength to commence towards 22700 and 22850 zones whereas supports have shifted higher to 22350 then 22222 zones.



Bank Nifty Technical Outlook





9-Apr-25

BANK NIFTY (CMP: 50511) Bank Nifty support is at 50000 then 49750 zones while resistance at 51000 then 51250 zones. Now it has to hold above 50250 zones for a bounce towards 51000 then 51250 levels while a hold below the same could see some weakness toward 50000 then 49750 zones.



Sectoral Performance





9-Apr-25

	Closing		% Cha	nge	
Indices	08-Apr	1-day	2-days	3-days	5-days
NIFTY 50	22536	1.69%	-1.6 <mark>1</mark> %	-3. <mark>07</mark> %	-2.7 <mark>2</mark> %
NIFTY BANK	50511	1.31%	-1.93%	-2.1 <mark>1</mark> %	-0.62%



I THE DATE OF THE STATE OF THE	3	1	1.4970	2.44	0.040
NIFTY MIDCAP 100	49838	2.11%	-1.60%	-4.4 <mark>6</mark> %	-2.7 <mark>2</mark> %
NIFTY SMALLCAP 250	14498	2.17%	-1.91%	-5.15%	-3. <mark>54</mark> %
NIFTY FINANCIAL SERVICES	24302	1.64%	-1.91%	-1.7 <mark>1</mark> %	-0.93%
NIFTY PRIVATE BANK	25083	1.27%	-2.25%	-2.3 <mark>7</mark> %	-1.34%
NIFTY PSU BANK	6250	2.64 <mark>%</mark>	-0.27%	-2. <mark>70</mark> %	-0.07%
NIFTY IT	33244	1.76%	-0.80%	-4 <mark>.35</mark> %	-7.6 <mark>0</mark> %
NIFTY FMCG	54300	1.99%	0.87%	0.92%	2.26%
NIFTY OIL & GAS	10068	2.20%	-0.6	-4 <mark>.40</mark> %	-4 <mark>.64</mark> %
NIFTY PHARMA	20378	1.91%	-0.89%	- <mark>4.88</mark> %	-1.9 <mark>0</mark> %
NIFTY AUTO	20138	1.63%	-2.21%	-4.8 <mark>5</mark> %	-5.1 <mark>7</mark> %
NIFTY METAL	7966	1.52 <mark>%</mark>	-5.3 <mark>3</mark> %	-11.5 <mark>4</mark> %	-11.6 <mark>6</mark> %
NIFTY REALTY	795	2.47%	-3 <mark>.36</mark> %	-6.8 <mark>4</mark> %	-3. <mark>57</mark> %
NIFTY INDIA DEFENCE	6118	2.44%	-2.28%	- <mark>5.35</mark> %	-3. <mark>44</mark> %
Inves	tment in securities market are subject t	o market risks, read all the related	documents carefully before investing	r.	

Technical Trading Idea





9-Apr-25

PIDILITIND

- Falling Trendline Breakout on daily scale.
- Strong Bullish Candlestick.
- Close above 50 DEMA.
- Rising volumes to support the up move.
- RSI indicator positively placed.
- We recommend to buy the stock at CMP ₹2930 with a SL of ₹2850 and a TGT of ₹3033.

RECOs	СМР	SL	TARGET	DURATION
Buy	2930	2850	3033	Weekly



Stocks On Radar





9-Apr-25

BERGEPAINT

(CMP: 535, Mcap 62,439 Cr.)

F&O Stock

- Consolidation Breakout on daily chart.
- Strong bullish candlestick.
- Holding 50 DEMA support zones.
- RSI indicator showing strength.
- Immediate support at 517.

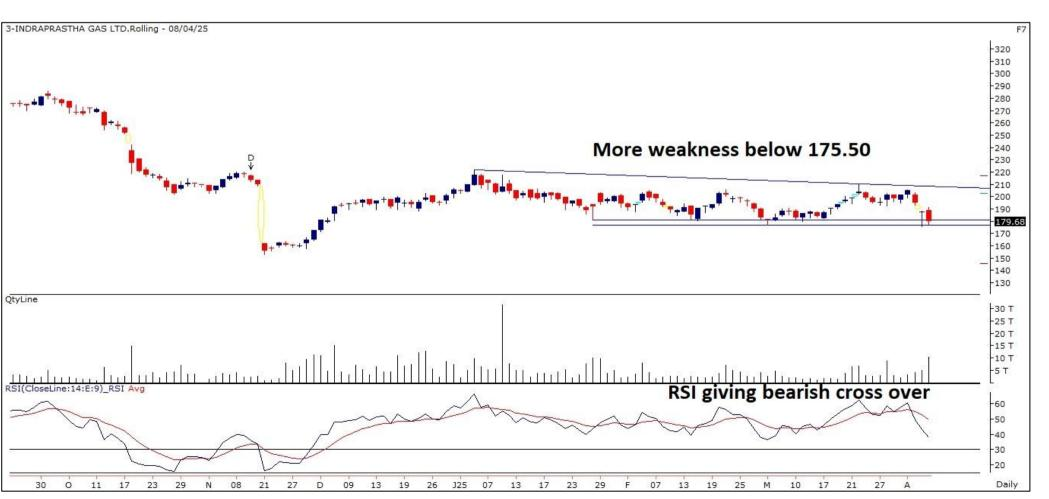
IGL 24th Apr FUT

(CMP: 179, Mcap 25,222 Cr.)

F&O Stock

- Range breakdown below 175.50.
- Rise in selling volumes visible.
- RSI giving bearish crossover.
- Immediate resistance at 186.





Investment in securities market are subject to market risks, read all the related documents carefully before investing



9-Apr-25

15

Derivative Outlook

Derivative Outlook





9-Apr-25

- Nifty April future closed at 22,630.35 with a premium of 94.50 point v/s 102.20 point premium in the last session.
- Nifty Put/Call Ratio (OI) increased from 0.72 to 0.84 level.
- India VIX decreased by 10.31% to 20.44 level.

Solid Research. Solid Relationships

FII Cash & Derivative Activity





9-Apr-25

- FIIs on Derivatives front: Position unwinding in index futures, call and put buying in index options
- In the cash market: FIIs were net sellers to the tune of 4994 Cr while DIIs were net buyers worth 3097 Cr.
- FIIs long short ratio: Decreased to 24.27%

INSTITUTIONAL DERIVATIVES ACTIVITY

Char	nge in OI in F	uture Index L	ong (in contr	acts)	Change in OI in Future Index Short (in contracts)				racts)	Change in Ol in Future Stock Long (in contracts)				Change in OI in Future Stock Short (in contracts)					
Date	Client	DII	FII	Pro	Date	Client	DII	FII	Pro	Date	Client	DII	FII	Pro	Date	Client	DII	FII	Pro
2-Apr-25	-6669	2233	4604	-1457	2-Apr-25	-665	250	355	-1229	2-Apr-25	-75974	6239	28009	-20901	2-Apr-25	-47914	26012	-39508	-1217
3-Apr-25	4125	7399	-1738	483	3-Apr-25	-1019	0	9123	2165	3-Apr-25	46046	4969	-18609	16400	3-Apr-25	8638	6785	23092	10291
4-Apr-25	7590	-672	4358	108	4-Apr-25	-2252	57	17760	-4181	4-Apr-25	23092	29084	-16528	35173	4-Apr-25	-5676	-21459	65468	32488
7-Apr-25	3107	-2946	-5425	18800	7-Apr-25	5666	-3842	15598	-3886	7-Apr-25	-87045	26994	39340	45964	7-Apr-25	-23994	55098	-8089	2238
8-Apr-25	-2551	2776	-2931	-4888	8-Apr-25	344	240	-1417	-6761	8-Apr-25	18478	15604	-9007	-4728	8-Apr-25	6803	-798	-992	15334

Change	e in OI in Opti	on Index Cal	l Long (in con	tracts)	Change in OI in Option Index Call Short (in contracts)				Change in OI in Option Index Put Long (in contracts)				Change in OI in Option Index Put Short (in contracts)						
Date	Client	DII	FII	Pro	Date	Client	DII	FII	Pro	Date	Client	DII	FII	Pro	Date	Client	DII	FII	Pro
2-Apr-25	-132038	27033	57324	131537	2-Apr-25	-91709	0	108390	67175	2-Apr-25	635490	9258	42278	231964	2-Apr-25	479294	0	148297	291400
3-Apr-25	-1275665	-27033	-250373	-461145	3-Apr-25	-1018980	0	-455599	-539636	3-Apr-25	-964574	-12496	-191019	-380637	3-Apr-25	-733713	0	-338680	-476334
4-Apr-25	1155741	0	334825	262077	4-Apr-25	1160968	0	279929	311744	4-Apr-25	269028	11390	187505	57996	4-Apr-25	424803	0	72626	28491
7-Apr-25	-215313	0	92445	252230	7-Apr-25	-145552	0	36424	238490	7-Apr-25	-301672	-15890	116976	114050	7-Apr-25	-281859	0	70171	125153
8-Apr-25	64542	150	197639	-39791	8-Apr-25	184355	0	5372	32814	8-Apr-25	339847	-1399	249760	46861	8-Apr-25	521666	0	44413	68988

										1					•				
1 .	ı		10	day's OI Chan	ges (in contra	acts)				l			Cumn	nulative Posit	ions (in contr	acts)	ı		
		Index Futures	:		Index Calls			Index Puts				Index Futures	;		Index Calls			Index Puts	
	Long	Short	Net	Long	Short	Net	Long	Short	Net		Long	Short	Net	Long	Short	Net	Long	Short	Net
Clients	-2551	344	-2895	64542	184355	-119813	339847	521666	-181819	Clients	138801	103741	35060	2514336	2901378	-387042	1868823	2480970	-612147
DII	2776	240	2536	150	0	150	-1399	0	-1399	DII	107388	28235	79153	220	0	220	55897	0	55897
FII	-2931	-1417	-1514	197639	5372	192267	249760	44413	205347	FII	51486	160615	-109129	1166267	636350	529917	1170381	562782	607599
Pro	-4888	-6761	1873	-39791	32814	-72605	46861	68988	-22127	Pro	31534	36618	-5084	1159617	1302712	-143095	957712	1009060	-51348

FII Deriva	tives Activity		sh n ' -
Segment	Net Amount (in Cr)	Index Long	Short Ratio
Index Futures	-331	Clients	57.23%
Index Options	66128	DII	79.18%
Stock Futures	-367	FII	24.27%
Stock Options	-751	Pro	46.27%

1	Institutions Activity in Cash Segment - Net Value (in Cr)												
	8-Apr-25	7-Apr-25	4-Apr-25	3-Apr-25	2-Apr-25	1-Apr-25	28-Mar-25						
FIIs	-4994.24	-9040.01	-3483.98	-2806	-1538.88	-5901.63	-4352.82						
DHs	3097.24	12122.45	-1720.32	221.47	2808.83	4322.58	7646.49						



Investments in securities markets are subject to market risks.

Please read all related documents carefully.

Nifty: Option Data







- Maximum Call OI is at 23500 then 23000 strike while Maximum Put OI is at 22500 then 22000 strike.
- Call writing is seen at 23300 then 23500 strike while Put writing is seen at 22500 then 22400 strike.
- Option data suggests a broader trading range in between 21800 to 23000 zones while an immediate range between 22200 to 22800 levels.



Option - Buying side strategy





9-Apr-25

Index	Single Leg Buying	Multi Leg Strategy
Nifty (Weekly)	22300 PE till it holds below 22500	Bear Put Spread (Buy 22400 PE and Sell 22200 PE) at net premium cost of 40-45 points
Sensex (Weekly)	72500 PE till it holds below 74000	Bear Put Spread (Buy 73800 PE and Sell 73600 PE) at net premium cost of 60-70 points
Bank Nifty (Monthly)	Need to watch 50250 levels in Bank Nifty for directional option buying	Bull Call Spread (Buy 51000 CE and Sell 51500 CE) at net premium cost of 200-220 points

Option - Selling side strategy





9-Apr-25

Index	Writing
Nifty (Weekly)	23200 CE
Sensex (Weekly)	79000 CE
Bank Nifty (Monthly)	54500 CE

n-		0.4 25	Weekly Expiry		0.4 25	D		1
Da	te	9-Apr-25	weeki	Expiry	9-Apr-25	Days to	weekly expiry	1
Nif	fty	22536	India	a VIX	20	.4		motilal oswal
Confidence	Desk skiller	% Away	Rar		nge		Total Premium	T (T d
Band	Probability	From Spot	Put	Premium	Call	Premium	(Put + Call)	Types of Trades
1.00	68%	± 1.5%	22200	71	22900	36	107	Aggressive
1.25	79%	± 1.9%	22100	55	23000	24	79	Less Aggressive
1.50	87%	± 2.2%	22050	49	23050	20	69	Neutral
1.75	92%	± 2.6%	21950	37	23150	15	51	Conservative
2.00	95%	± 3.0%	21850	30	23250	10	40	Most Conservative
Da	ite	9-Apr-25	Month	y Expiry	24-Apr-25	Days to	weekly expiry	9
Bank	Nifty	50511						
Confidence	Dechability	% Away		Ran	ge		Total Premium	Tunns of Tundos
Band	Probability	From Spot	Put	Premium	Call	Premium	(Put + Call)	Types of Trades
1.00	68%	± 3.8%	48600	328	52400	306	634	Aggressive
1.25	79%	± 4.8%	48100	268	52900	207	475	Less Aggressive
1.50	87%	± 5.8%	47600	219	53400	143	363	Neutral
1.75	92%	± 6.8%	47100	177	53900	95	271	Conservative
2.00	95%	± 7.5%	46700	151	54300	73	224	Most Conservative

Nifty Advance Decline & Ban update



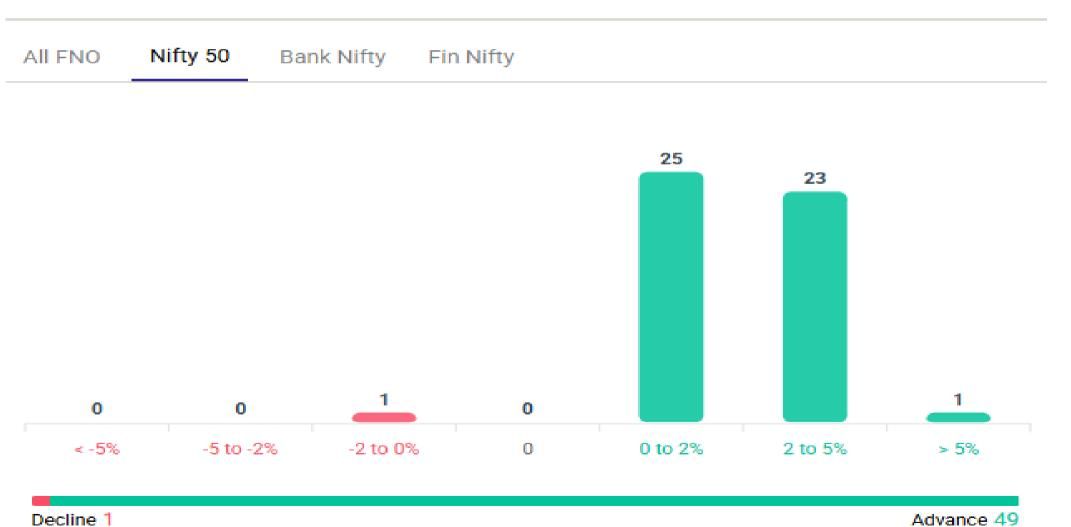


9-Apr-25

Stocks in Ban:

HINDCOPPER, BSOFT, MANAPPURAM

Advance & Decline



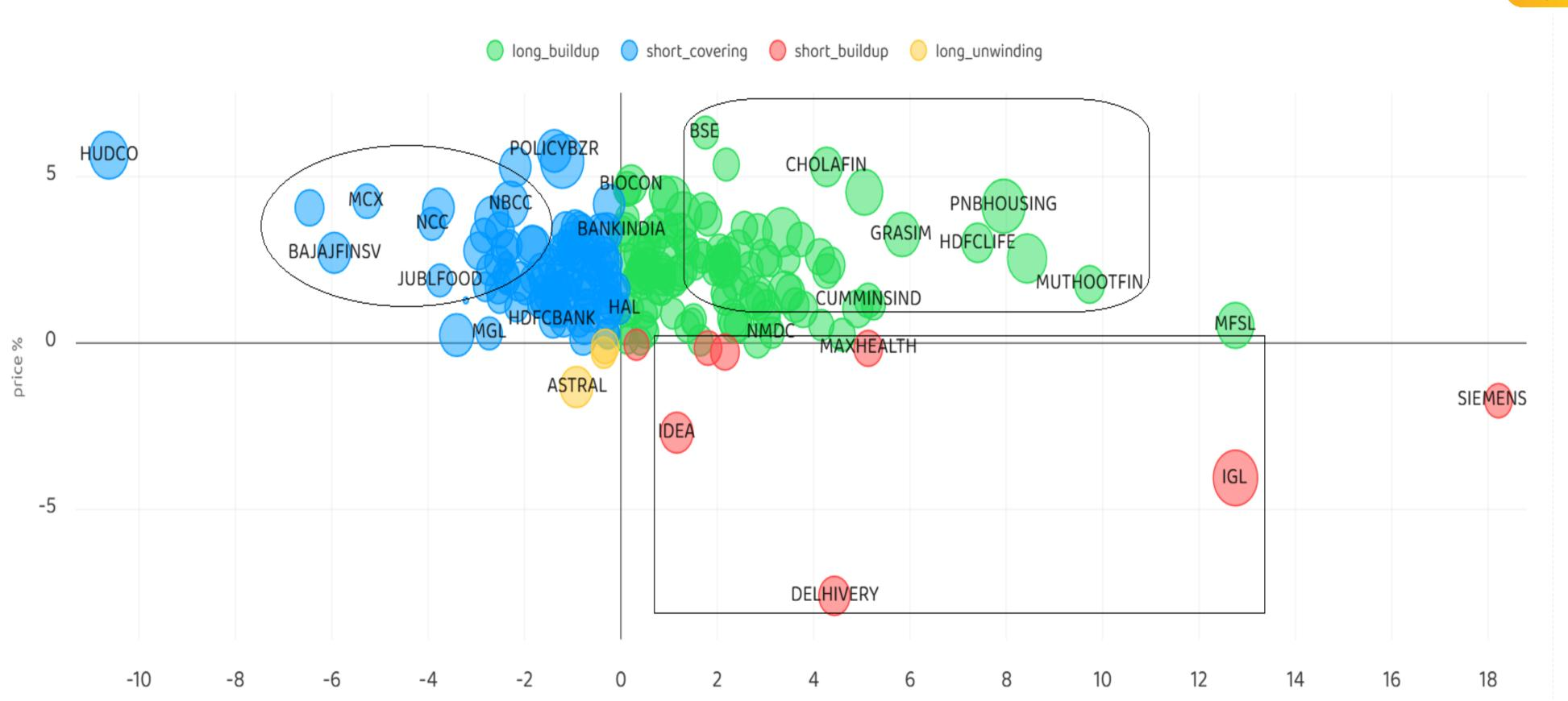
Investment in securities market are subject to market risks, read all the related documents carefully before investing

Stocks: Derivatives Outlook





9-Apr-25



Stocks: Options on radar





9-Apr-25

Stock	Call Strike	Trade	Buying Range	SL	TGT	Logic
INDIGO	5150 CE	Buy	164-166	149	197	Long Built up
PIDILITIND	2940 CE	Buy	62-63	52	82	Long Built up
HINDUNILVR	2300 CE	Buy	35-36	28	52	Long Built up
GODREJCP	1200 CE	Buy	34-35	29	45	Long Built up

Stock	Put Strike	Trade	Buying Range	SL	TGT	Logic
SIEMENS	2800 PE	Buy	163-165	130	235	Short Built up

MOSt Market Outlook



9-Apr-25

24

Quant Outlook

Investment in securities market are subject to market risks, read all the related documents carefully before investing.

Solid Research. Solid Relationships. ————— MOSt Market Outlook ————

Quant Intraday Sell Ideas







What is this?

Based on technical indicators this strategy gives 2 stocks that have a high likelihood to fall during the day (from open to close). This is an intraday Sell strategy which can provide a good cushioning during a black swan event.

Today's Sell Ideas:

Stock Names	Close Price	SL (1%)	TP (1%)
M&MFIN (Sell)	258.8	261.4	256.2
GRANULES (Sell)	444.4	448.8	439.9

What are the rules?

- Stock names will be given at market open (9:15 am)
- Recommended time to entry: between 9:15 to 9:30 am.
- Entry: We short 2 stocks daily (intraday)
- Exit: we will exit at 3:15 as this is an intraday call
- SL: is placed at 1% of the open.
- Book profit: At 1% fall since open.
- In special situations the book profit might be delayed if the stock is in free fall.

Siddhartha Khemka

Head - Retail Research

Chandan Taparia, CMT, CFTe

Head- Derivatives & Technical Analyst

Neil Jha

Head- Quant

Disclosures:

The following Disclosures are being made in compliance with the SEBI Research Analyst Regulations 2014 (herein after referred to as the Regulations).

Motilal Oswal Financial Services Ltd. (MOFSL) is a SEBI Registered Research Analyst having registration no. INH000000412. MOFSL is a defined in the Regulations, is engaged in the business of providing Stock broking services, Depository parti cip ant services & distribution of various financial products. MOFSL is a listed public company, the details in respect of which are available on www.motilaloswal.com/. MOFSL is a defined in the Regulations, is engaged in the business of providing Stock broking services, Depository parti cip ant services & distribution of various financial products. MOFSL is a defined in the Regulations, is engaged in the business of providing Stock broking services, Depository parti cip ant services & distribution of India (SEBI) and is a registered Research Analyst having registration no. INH000000412. MOFSL is a defined in the Begulations, is engaged in the business of providing Stock broking services & distribution of India (SEBI) and is a registered Research Analyst participant services & Exchange Depository parti cip ant services & Exchange Depository Proceedings of India (SEBI) and is a registered Research Analyst participant services & Exchange Financial Services & Exchange Depository Proceedings of Motilal Oswal Financial Products and India (SEBI) and is a registered Research Analyst products. MOFSL is a service & Exchange Depository Proceedings of Motilal Oswal Financial Products and India (SEBI) and is a registered Research Analyst products. MOFSL is a service & Exchange Financial Services & Exchange Financial Products & Exchange Financial Products & Exchange Financial Services & Exchange Financial Products & Exchange Financial Pro

MOFSL, it's associates, Research Analyst or their relatives may have any financial interest in the subject company. MOFSL and/or its associates and/or Research Analyst or their relatives may have any financial interest in the subject company. MOFSL and for more securities in the subject company at the end of the month immediately preceding the date of publication of the Research Report or date of the p ubl ic appearance. MOFSL and its associate company(ies), their directors and Research Analyst and their relatives may have any other potential conflict of interests at the time of publication of the research report or at the time of public appearance, however the same shall have no bearing whatsoever on the specific recommendations made by the analyst(s), as the recommendations made by the analyst(s) are completely independent of the views of the associates of MOFSL even though there might exist an inherent conflict of interest in some of the stocks mentioned in the research report.

In the past 12 months, MOFSL or any of its associates may have:

- a. Received any compensation/other benefits from the subject company of this report
- b. Managed or co managed public offering of securities from subject company of this research report,
- c. Received compensation for investment banking or merchant banking or brokerage services from subject company of this research report,
- d. Received compensation for products or services other than investment banking or merchant banking or brokerage services from the subject company of this research report.
- MOFSL and it's associates have not received any compensation or other benefits from the subject company or third party in con n ection with the research report.
- Subject Company may have been a client of MOFSL or its associates during twelve months preceding the date of distribution of t he research report.
- Research Analyst may have served as director/officer/employee in the subject company.
- MOFSL and research analyst may engage in market making activity for the subject company.

MOFSL and its associate company(ies), and Research Analyst and their relatives from time to time may

a) a long or short position in, act as principal in, and buy or sell the securities or derivatives thereof of companies mentioned herein.

(b) be engaged in any other transaction involving such securities and earn brokerage or other compensation or act as a market

maker in the financial instruments of the company(ies) discussed herein or act as an advisor or lender/borrower to such ies) or may have any other potential conflict of interests with respect to any recommendation and other related information and opi nions.; however the same shall have no bearing whatsoever on the specific recommendations made by the analyst(s), as the recommendations made by the analyst (are completely independent of the views of the associates of MOFSL even though there might exist an inherent conflict of interest in some of the stocks mentioned in the research report.

Above disclosures include beneficial holdings lying in demat account of MOFSL which are opened for proprietary investments only. While calculating beneficial holdings, It does not consider demat accounts which are opened in name of MOFSL for other purposes (i.e holding client securities, collaterals, error trades etc.). MOFSL also earns DP income from clients which are not considered in above disclosures.

To enhance transparency, MOFSL has incorporated a Disclosure of Interest Statement in this document. This should, however, not be treated as endorsement of the views expressed in the report. MOFSL and / or its affiliates do and seek to do business including investment banking with companies covered in its research reports. As a result, the recipients of this report should be aware that MOFSL may have a potential conflict of interest that may affect the objectivity of this report.

Terms & Conditions:

This report has been prepared by MOFSL and is meant for sole use by the recipient and not for circulation. The report and inform ation contained herein is strictly confidential and may not be altered in any way, transmitted to, copied or distributed, in par t or in whole, to any other person or to the media or reproduced in any form, without prior written consent of MOFSL. The rep ort is based on the facts, figures and information that are considered true, correct, reliable and accurate. The information is obtained from publicly available media or other sources believed to be reliable. Such information has not be en independently verified and no guaranty, representation of warranty, express or implied, is made as to its accuracy, completeness or correctness. All such information and opinions are subject to change without notice. The report is prepared solely for informational purpose and do es not constitute an offer document or solicitation of offer to buy or sell or subscribe for securities or other financial instruments for the clients. Though disseminated to all the customers may receive this report at the same time. MOFSL will not treat recipients as customers by virtue of their receiving this report.

Analyst Certification

The views expressed in this research report accurately reflect the personal views of the analyst(s) about the subject securities or issues, and no part of the compensation of the research analyst(s) was, is, or will be directly or indirectly related to the specific recommendations and views expressed by research analyst(s) in this report. Disclosure of Interest Statement

Analyst ownership of the stock No

A graph of daily closing prices of securities is available at www.bseindia.com, www.nseindia.com, <a href="www.nseindia.co

Regional Disclosures (outside India)

This report is not directed or intended for distribution to or use by any person or entity resident in a state, country to law, regulation or which would su bje ct MOFSL & its group companies to registration or

licensing requirements within such jurisdictions. For Hong Kong:

This report is distributed in Hong Kong by Motilal Oswal capital Markets (Hong Kong) Private Limited, a licensed corporation (CE AYY 301) licensed and regulated by the Hong Kong Securi ties and Futures Commission (SFC) pursuant to the Securities and Futures Ordinance (Chapter 571 of the Laws of Hong Kong) "SFO". As per SEBI (Research Analyst Regulations) 2014 Motilal Oswal Financial Services Limited (SEBI Reg No. INH000000412) has an agreement with Motilal Oswal capital Markets (Hong Kong) Private Limited for distribution of research report in Hong Kong. This report is intended for distribution only to "Professional Investors" as defined in Part I of Schedule 1 to SFO. Any investment or investment activity to whi ch this document relates is only available to professional investors." Nothing here is an offer or solicitation of these securities, products and services in any jurisdiction where the ir offer or sale is not qualified or exempt from registration. The Indian Analyst(s) who compile this report is/are not located in Hong Kong.

For U.S.

MOTILAL Oswal Financial Services Limited (MOFSL) is not a registered broker - dealer under the U.S. Securities Exchange Act of 1940, as amended (the "1934 act") and under applicable state laws in the United States. In addition MOFSL is not a registered investment adviser under the U.S. Investment Advisers Act of 1940, as amended (the "Advisers Act" and together with the 1934 Act, the "Acts), and under applicable state laws in the United States. Accordingly, in the absence of specific exemption under the Acts, any brokerage and investment services provided by MOFSL, including the products and services described herein are not available to or intended for U.S. persons. This report is intended for distribution only to "Major Institutional Investors" as defined by Rule 15a-6(b)(4) of the Exchange Act and interpretations thereof by SEC (henceforth referred to as "major institutional investors"). This document must not be acted on or relied on by persons who are not major institutional investors. Any investment activity to which this document relates is only available to major institutional investors and will be engaged in only with major institutional investors. In reliance on the exemption provided by Rule 15a-6 of the U.S. Securities Exchange Act of 1934, as amended (the "Exchange Act") and interpretations thereof by the U.S. Securities and Exchange Commission ("SEC") in order to conduct business with Institutional Investors based in the U.S., MOFSL has entered into a chaperoning agreement with a U.S. registered broker-dealer, Motilal Oswal Securities International Private Limited. ("MOSIPL"). Any business interaction pursuant to this report will have to be executed within the provisions of this chaperoning agreement.

The Research Analysts contributing to the report may not be registered /qualified as research analyst with FINRA. Such research analyst may not be associated persons of the U.S. registered broker-dealer, MOSIPL, and therefore, may not be subject to NASD rule 2711 and NYSE Rule 472 restrictions on communication with a subject company, public appearances and trading securities held by a research analyst account.

For Singapore

In Singapore, this report is being distributed by Motilal Oswal Capital Markets Singapore Pte Ltd ("MOCMSPL") (Co.Reg. NO. 201129401Z) which is a holder of a capital markets services license and an exempt financial adviser in Singapore, as per the approved agreement under Paragraph 9 of Third Schedule of Securities and Futures Act (CAP 289) and Paragraph 11 of First Schedule of Financial Advisors Act (CAP 110) provided to MOCMSPL by Monetary Authority of Singapore should contact MOCMSPL in respect of any matter arising from, or in connection with this report/publication/communication. This report is distributed solely to persons who qualify as "Institutional Investors", of which some of whom may consist of "accredited" institutional investors as defined in section 4A(1) of the Securities and Futures Act, Chapter 289 of Singapore ("the SFA").

Accordingly, if a Singapore person is not or ceases to be such an institutional investor, such Singapore Person must immediately discontinue any use of this Report and inform MOCMSPL.

Disclaimer:

This report is intended for distribution to Retail Investors.

The report and information contained herein is strictly confidential and meant solely for the selected recipient and may not be altered in any way, transmitted to, copied or distributed, in part or in whole, to any other person or to the media or reproduced in any form, without prior with prior with

This report is meant for the clients of Motilal Oswal only.

Investment in securities market are subject to market risks. Read all the related documents carefully before investing.

Registration granted by SEBI and certification from NISM in no way guarantee performance of the intermediary or provide any assurance of returns to investors.

Registered Office Address: Motilal Oswal Tower, Rahimtullah Sayani Road, Opposite Parel ST Depot, Prabhadevi, Mumbai-400025; Tel No.: 022 - 71934200 / 71934263; www.motilaloswal.com. Correspondence Address: Palm Spring Centre, 2nd Floor, Palm Court Complex, New Link Road, Malad (West), Mumbai-400 064. Tel No: 022 - 71881000. Details of Compliance Officer: Neeraj Agarwal, Email Id: na@motilaloswal.com, Contact No.:022-40548085.

Grievance Redressal Cell:

Contact Person Contact No. Email ID

Ms. Hemangi Date 022 40548000 / 022 67490600 query@motilaloswal.com

Ms. Kumud Upadhyay 022 40548082 servicehead@motilaloswal.com

Mr. Ajay Menon 022 40548083 am@motilaloswal.com

Registration details of group entities.: Motilal Oswal Financial Services Ltd. (MOFSL): INZ000158836 (BSE/NSE/MCX/NCDEX); CDSL and NSDL: IN-DP-16-2015; Research Analyst: INH000000412 . AMFI: ARN .: 146822. IRDA Corporate Agent — CA0579. Motilal Oswal Financial Services Ltd. is a distributor of Mutual Funds, PMS, Fixed Deposit, Insurance, Bond, NCDs and IPO products.

Customer having any query/feedback/ clarification may write to query@motilaloswal.com. In case of grievances@motilaloswal.com, for DP to dpgrievances@motilaloswal.com.