EVENING ROUNDUP

A Daily Evening Report on Bullion, Base Metals and Energy Commodities

Thursday, May 30, 2024



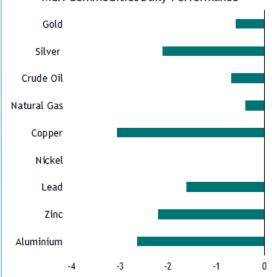
- Gold spot dropped to its lowest point in three weeks earlier today and revived, exhibiting moderate move as investors await the release of U.S. GDP data due later today that could provide some insights on the U.S. Federal Reserve's interest rate move for this year.
- India's silver imports in the first four months of the year exceeded the entirety of 2023, driven by increased demand from the solar panel sector and investors' preference for silver over gold. During January to April, India imported a historic 4,172 metric tons of silver, a significant surge from 455 tons during the same period last year.
- The International Monetary Fund upgraded its forecast for China's 2023 growth to 5% following a strong first quarter, but anticipates slower expansion in the years ahead, citing an ageing population and reduced productivity growth.
- Crude oil prices extended gains ahead of OPEC+ output policy revision due
 this weekend on hopes of extending deeper cuts from major oil producers to
 balance the oil market. OPEC+ coalition will hold a virtual ministerial meeting on June 2nd, Sunday to discuss output levels for the second half of this
 year.
- Asia's imports of crude oil rose to yearly high in May, with the strength being driven by India as the region's second-biggest buyer is on track to see record arrivals. The world's top crude importing region is expected to have arrivals of 27.81 million barrels per day, up from 26.89 million bpd in April. Meanwhile, imports by China, the world's biggest crude importer, continued to trend weaker, with May arrivals slated at 10.72 million bpd, down from 10.93 million bpd in April.
- China's primary aluminum production increased by 7.2% year on year in April, driven by higher prices for the metal both domestically and internationally. According to data from the National Bureau of Statistics (NBS), the world's largest aluminum producer generated 3.58 million metric tons of primary aluminum during April. The average daily output for April stood at 119,333 tons, a rise from 115,806 tons in March.

Events In Focus	Priority	
US GDP Q1-2024 Second Estimate @ 6:00pm	Very High	
US Weekly Jobless Claims @ 6:00pm	High	
US EIA Natural Gas Storage Change @ 8:00pm	Very High	
US EIA Crude oil Inventories @ 8:30pm	Very High	

International Commodity Prices

Commodity	Rate	%.Chg.
Gold Spot (\$/oz)	2333.31	-0.23
Silver Spot (\$/oz)	31.3507	-1.89
NYMEX Crude (\$/bbl)	78.95	-0.35
NYMEX NG (\$/mmBtu)	2.645	-0.79
SHFE Copper (CNY/T)	82630	-2.32
SHFE Nickel (CNY/T)	150890	-2.35
SHFE Lead (CNY/T)	18725	-0.85
SHFE Zinc (CNY/T)	24670	-1.44
SHFE Aluminium (CNY/T)	21530	1.39

MCX Commodities Daily Performance



Global Commodities in MCX

Commodity	Last	%.Chg.
Gold (Rs/10grams)	71760	-0.60
Silver (Rs/1kilogram)	94136	-2.11
Crude Oil (Rs/barrel)	6578	-0.69
Natural Gas (Rs/mmBtu)	222	-0.49
Copper (Rs/Kilogram)	876.35	-3.01
Nickel (Rs/Kilogram)	0	0
Lead (Rs/Kilogram)	191.5	-1.62
Zinc (Rs/Kilogram)	269.7	-2.19
Aluminium (Rs/Kilogram)	243.5	-2.64

*Prices of most active Commodity futures contracts



BULLION

Gold Mini MCX Jul Technical Levels R 3 75310 R 2 73620/74400 R 1 72750/73200 Turnaround 71480 S 1 71030/70690 S 2 70160/69450

69000/68580



Technical View



S 3

MACD Bearish divergence suggest possibility of mild weakness. To extend the recovery, prices need to surge above 72750.

Silver Mini MCX Jun **Technical Levels** R 3 98930 **R 2** 96020/97500 R 1 95800 **Turnaround** 93100 S 1 92730 S 2 91100/90250 S 3 89530



Technical View



Range bound moves may be seen in the current session. Corrective dip below 93100 could offer further downside.



ENERGY

Crude Oil MCX Jun Technical Levels R 3 7040 R 2 6910/6980 R 1 6740/6820 Turnaround 6640 S 1 6500 S 2 6430/6370

6300



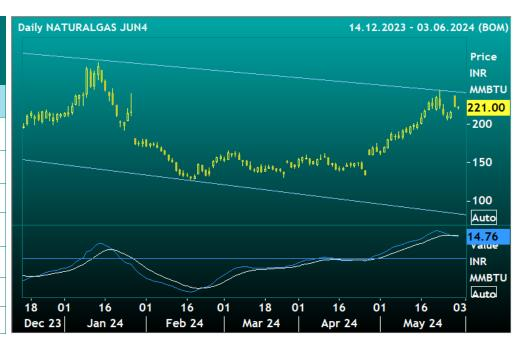
Technical View



S 3

Mild correction may witness in the current session, but the possibility of major weakness could be ruled out unless the support of 6500 is breached. Rebound may strengthen above 6640.

Natural Gas MCX Jun **Technical Levels R** 3 239 R 2 233 229 R 1 **Turnaround** 225 S 1 216 S 2 211 S 3 205



Technical View

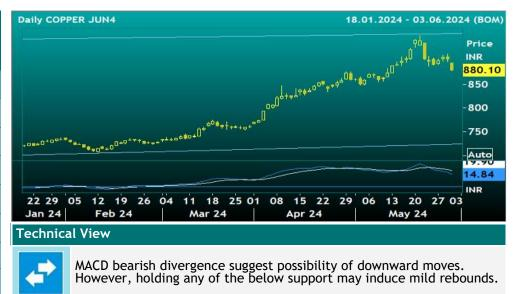


Corrective moves may extend further if prices fall below 216, while holding the same level may induce mild rebounds.

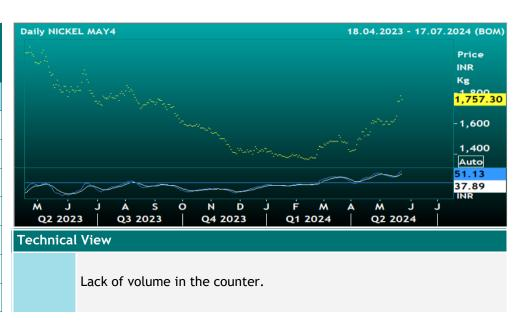


BASE METALS

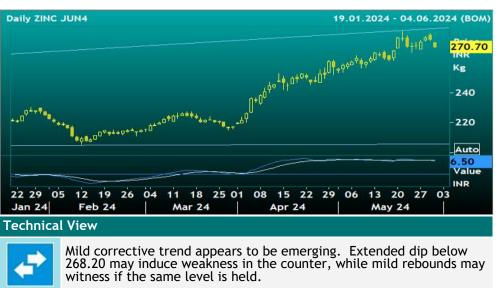
Copper MCX Jun			
Technical Levels			
R 3	930		
R 2	914/920		
R 1	898/910		
Turnaround	888		
S 1	876		
S 2	865/858		
S 3	848.70		



Nickel MCX Jun			
Technical Levels			
R 3	1800		
R 2	1640		
R 1	1510		
Turnaround	1460		
S 1	1380		
S 2	1300		
S 3	1200		



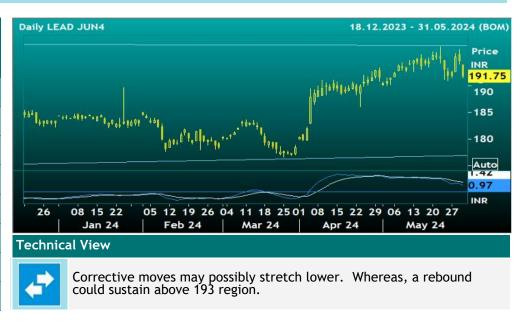
Zinc MCX Jun		
Technical Levels		
R 3	277.60	
R 2	275.50	
R 1	274.70	
Turnaround	273.80	
S 1	268.20	
S 2	267/265.30	
S 3	264.60	



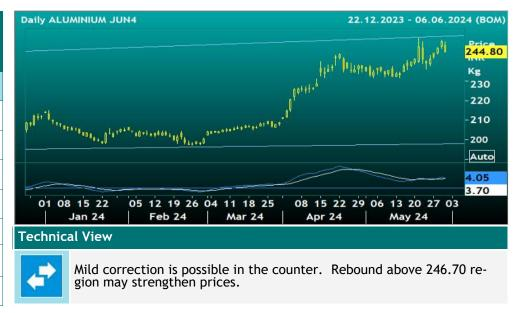


BASE METALS

Lead MCX Jun		
Technical Levels		
R 3	196.20	
R 2	195.40	
R 1	194.20	
Turnaround	193	
S 1	190.80	
S 2	189.90	
S 3	188.40	



Aluminium MCX Jun **Technical Levels R** 3 252.70 R 2 250.20 R 1 247.20 **Turnaround** 246.70 S 1 243.60 S 2 241.40 S 3 240.60





Bullish Sentiments



Neutral/Sideways



Bearish Sentiments



Mild Bullish Sentiments



Mild Bearish Sentiments

S1/S2/S3 -Support level - Price points where buying pressure thought to be strong enough to counter selling pressure.

R1/R2/R3 -Resistance level - - Price points where selling pressure thought to be strong enough to counter buying pressure.



ECONOMIC CALENDAR

Time	Country	Importance	Data/Events	Actual	Forecast	Previous
	Monday, 27 May 2024					
	US		Holiday-Memorial Day			
07:00	China	High	Industrial profit YTD	4.3%		4.3%
	Tuesday, 28 May 2024					
19:30	United States	High	Consumer Confidence		96.0	97.0
Wednesday, 29 May 2024						
			No Major US Economic Data			
			Thursday, 30 May 2024			
18:00	United States	Very High	GDP Q1-2024 Second Estimate		1.4%	1.6%
18:00	United States	High	Initial Jobless Claim		219K	215k
18:00	United States	High	Continuing Jobless Claim			1.794M
20:00	United States	Very High	EIA-Natural Gas Chg Bcf			78B
20:30	United States	Very High	EIA Weekly Crude Stock			1.825M
20:30	United States	Very High	EIA Weekly Distillate Stock			0.379M
20:30	United States	Very High	EIA Weekly Gasoline Stock			-0.945M
			Friday, 31 May 2024			
07:00	China	High	NBS Manufacturing PMI		50.5	50.4
18:00	United States	High	Personal Income MM		0.3%	0.5%
18:00	United States	High	Consumption, Adjusted MM		0.3%	0.8%



GENERAL DISCLOSURES & DISCLAIMERS:

CERTIFICATION

I, Manu Jacob, an employee of Geojit Financial Services Limited, a public listed Company with Corporate Identification Number (CIN): L67120KL1994PLC008403 and SEBI Registration Number - Research Entity: INH200000345, having its registered office at 11th Floor, 34/659 - P, Civil Line Road, Padivattom, Kochi - 682024, Kerala, India (hereinafter referred to as "GFSL") and author of this report, hereby certify that all the views expressed in this research report (report) reflect my personal views about any or all of the subject issuer or securities/ commodities.

DISCLAIMER

This report has been prepared by GFSL and the report & its contents are the exclusive property of GFSL and the recipient cannot tamper with the report or its contents in any manner and the said report, shall in no case, be further distributed to any third party for commercial use, with or without consideration.

GFSL has taken steps to ensure that facts in this report are based on reliable information but cannot testify, nor make any representation or warranty, express or implied, to the accuracy, contents or data contained within this report. It is hereby confirmed that wherever GFSL has employed a rating system in this report, the rating system has been clearly defined including the time horizon and benchmarks on which the rating is based.

Descriptions of any Commodity or Commodities mentioned herein are not intended to be complete and this report is not, and should not be construed as an offer or solicitation of an offer, to buy or sell any commodity or other financial instruments. GFSL has not taken any steps to ensure that the commodity/(ies) referred to in this report are suitable for any particular investor. This Report is not to be relied upon in substitution for the exercise of independent judgment. Opinions or estimates expressed are current opinions as of the original publication date appearing on this Report and the information, including the opinions and estimates contained herein, are subject to change without notice. GFSL is under no duty to update this report from time to time.

Registration granted by SEBI, membership of BASL (in case of IAs) and certification from NISM in no way guarantee performance of the intermediary or provide any assurance of returns to investors.

RISK DISCLOSURE

Geojit Financial Services Limited and/or its Affiliates and its officers, directors and employees including the analyst/ authors shall not be in any way be responsible for any loss or damage that may arise to any person from any inadvertent error in the information contained in this report. Investors may lose his/her entire investment under certain market conditions so before acting on any advice or recommendation in these material, investors should consider whether it is suitable for their particular circumstances and, if necessary, seek professional advice. This report does not take into account the specific investment objectives, financial situation/circumstances and the particular needs of any specific person who may receive this document. The user assumes the entire risk of any use made of this information. Each recipient of this report should make such investigation as it deems necessary to arrive at an independent evaluation of an investment in the Commodity/(ies) referred to in this report (including the merits and risks involved). The price, volume and income of the investments referred to in this report may fluctuate and investors may realize losses that may exceed their original capital.

The investments or services contained or referred to in this report may not be suitable for all equally and it is recommended that an independent investment advisor be consulted. In addition, nothing in this report constitutes investment, legal, accounting or tax advice or a representation that any investment or strategy is suitable or appropriate to individual circumstances or otherwise constitutes a personal recommendation of GFSL.



REGULATORY DISCLOSURES:

Geojit Financial Services Limited's Associates consists of companies such as Geojit Technologies Private Limited (GTPL-Software Solutions provider), Geojit Credits Private Limited (GCPL-NBFC Services provider). In the context of the SEBI Regulations on Research Analysts (2014), Geojit Financial Services Limited affirms that we are a SEBI registered Research Entity and we issue research reports /research analysis etc that are prepared by our Research Analysts. We also affirm and undertake that no disciplinary action has been taken against us or our Analysts in connection with our business activities.

In compliance with the above mentioned SEBI Regulations, the following additional disclosures are also provided which may be considered by the reader before making an investment decision:

1. Disclosures regarding Ownership:

GFSL confirms that:

It/its associates have no financial interest or any other material conflict in relation to the subject Commodity futures covered herein at the time of publication of this report.

Further, the Research Analyst confirms that:

He, his associates and his relatives have no financial interest in the subject Commodity futures covered herein, and they have no other material conflict in the subject Commodity at the time of publication of this report.

2. Disclosures regarding Compensation:

During the past 12 months, GFSL or its Associates have not received any compensation or other benefits from any entity/third party in connection with the Commodity futures mentioned in this report.

3. Disclosure regarding the Research Analyst's connection with the Commodity futures:

It is affirmed that I, Manu Jacob, employed as Research Analyst by GFSL and engaged in the preparation of this report have no substantial ownership or financial interest over any Commodity futures mentioned in the report.

4. Disclosure regarding Market Making activity:

Neither GFSL nor its Research Analysts have engaged in market making activities for the subject Commodity futures. Copyright in this report vests exclusively with GFSL

In case you have any grievance, please contact the below mentioned:

Compliance Officer

Ms. Indu K.

Geojit Financial Services Limited, 34/659 P, Civil Lane Road, Padivattom, Kochi - 682024

Tele: 0484 -2901367

Email: compliance@geojit.com

Grievance Officer

Mr Nitin K

Geojit Financial Services Limited, 34/659 P, Civil Lane Road, Padivattom, Kochi - 682024

Tele: 0484-2901363

Email: grievances@geojit.com

STANDARD WARNING

Investment in securities market are subject to market risks. Read all the related documents carefully before investing.



