

Market Radiance Click : Read : Repeat

Key Indices Update

Indices	Close	Change (%)
Nifty	22055.05	لا 0.64
Sensex	72623.09	ע 0.59
Midcap	48630.50	لا 1.25
Smallcap	16004.85	لا 1.04

Trend Strength Indicator

Nifty 50 Stocks above 200 EMA	NSE Advance / Decline
200 EMA	Decline
42	849/ <mark>1634</mark>

Key Data

Data	Current	Previous
Dow Jones	38,612.2	38,563.8
U.S. Dollar Index	104.01	104.08
Brent Crude (USD/BBL)	83.15	82.34
US 10Y Bond Yield (%)	4.32	4.28
India 10Y Bond Yield (%)	7.05	7.06

Sectoral Data

Sector	Close	Change (%)
Banking	46933.90	ע 0.34
Auto	20243.05	ע 0.55
Energy	39267.45	וע 1.72
Finservice	22329.30	ע 0.94
FMCG	53804.45	ע 0.14
IT	37362.75	لا 1.75
Media	2115.85	4.82 ¥
Metal	7977.30	0.27 7
Pharma	18897.60	ע 0.50
Realty	904.40	1.96 7

Flls F&O Data

Sector	Buy/Sell	Change in OI
Index Futures	627.43	4.22%
Index Options	-14792.28	-31.52%
Stock Futures	-280.36	0.00%
Stock Options	104.26	1.76%

Fll & Dll Cash Segment (₹ in cr)

Category	Amount	MTD	YTD
FII	285	-16242	-52220
DII	-412	20113	46856

				FEB 22, 2024
Fundamental			F	Refer Page 02
Stock for Investr	ment			
Stock Name	Sector	*CMP (₹)	^TP (₹)	Upside
MCDOWELL-N	Beverages	1,141	1,351	18.4%
^Time horizon - 9-12 Months			*(CMP as on Feb 21, 2024

Top News

- + Home First Finance Company India informed IRDAI has approved and granted the Corporate Agent license.
- + Brigade Enterprises informed that it has signed a joint development agreement with PVP Ventures to develop 2.5 Mn sq.ft project in Chennai.

_								
т	0	\sim	h	n	ĩ.	0		
	e	C.					al	

Refer Page 03-04

- Nifty took a breather after six days of advance and shed over half a percent.
- + Most sectors traded in sync with the benchmark and edged lower on profit taking wherein IT and energy were among the top losers.
- + While **banking is showing strength now**, profit taking in other key sectors is **capping the momentum**.
- + Stock of the Day ITC.

Derivatives + Long formation of 7.5k contracts by FIIs as they bought Index futures worth INR 627 cr.

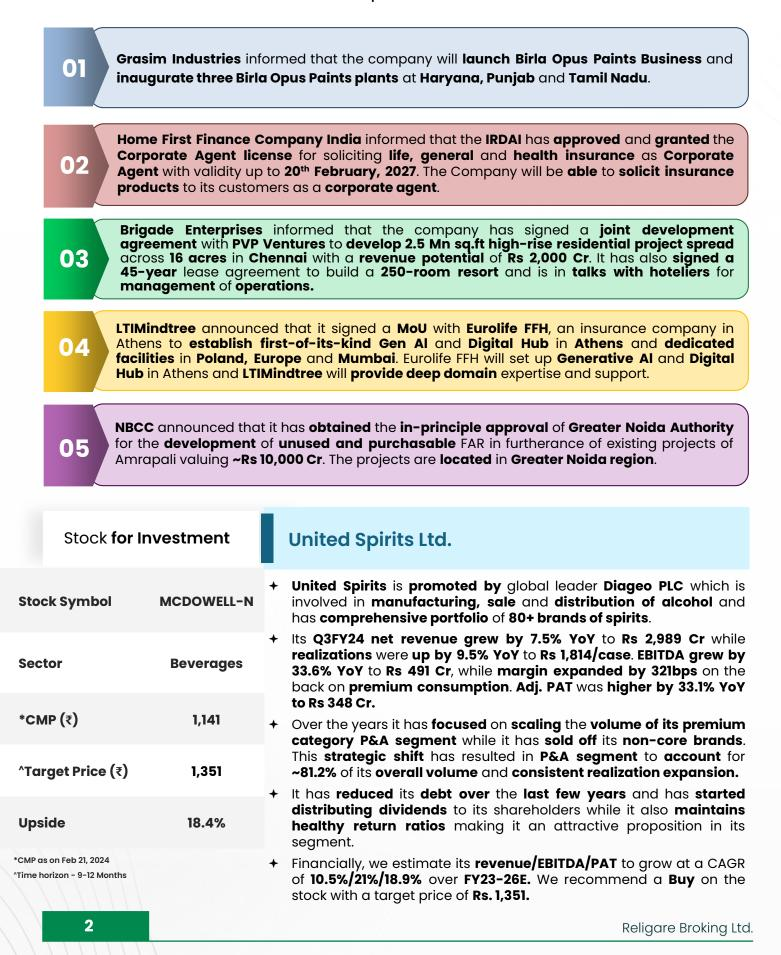
- + Nifty & Banknifty futures **added** 1% & 3.5% in their OI respectively.
- Nifty 22,000 and above strike calls **added** plentiful OI reducing PCR-OI to 0.85.
- + Long unwinding seen in names like **GMRINFRA**, **METROPOLIS**, **NATIONALUM**, **GNFC** & **TATACOMM**.
- + Shorts formed in NMDC, ASHOKLEY, ABFRL & NAVINFLOUR.



Market Radiance

Fundamental

Top News







Technicals

Breather after recent advance. Continue "buy on dips"

NIFTY	S1	S2	RI	R2
22055.05 🛛 141.90 (0.64%)	21930	21820	22150	22300



- Nifty took a breather after six days of advance and shed over half a percent.
- Most sectors traded in sync with the benchmark and edged lower on profit taking wherein IT and energy were among the top losers.
- While banking is showing strength now, profit taking in other key sectors is capping the momentum.
- Traders should continue with a "buy on dips" approach, with a focus on stock selection.

BANKNIFTY	S1	S2	RI	R2
47019.70 🏼 74.50 (0.16%)	46600	46350	47400	47750



- + Banking index outperformed the benchmark index and traded range bound to close the day on a flat note.
- Mixed trend was witnessed among the banking names. Wherein SBIN and ICICI bank capped the downside. While HDFC Bank and Kotak Bank remained under pressure.
- + Going ahead, **46600 to act an intermediate support zone** in the banking index in near term.
- Thus traders should maintain Buy on
 Dips approach and focus on risk management.



Market Radiance Click : Read : Repeat

Technicals

Stock of the day	Recom.	СМР (₹)	Range*	SL	Target
ІТС	BUY 400 PE	5.40	5-6	2	12



- + ITC has been under selling pressure and underperforming the benchmark index from past more than five weeks.
- + It has witnessed a **decisive breakdown** from the prolong consolidation zone with noticeable surge in volumes.
- + Stock has slipped below all its key moving averages indicates bearish tone to continue.
- + We thus recommend creating shorts through the Put option.

Name	Price	Price %
STLTECH	144.85	7.74 7
SOBHA	1480.00	6.72 7
RAYMOND	1873.70	5.79 7
GAEL	403.50	4.51 7
GICRE	425.20	4.33 7

Name	Price	Price %	-
ICICIBANK	1051.95	0.31 7	B
KOTAKBANK	1746.10	لا 0.93	ge B reak
TECHM	1296.60	ע 1.81	Range Breako Breakdown
ABFRL	226.65	الا 3.64	/n /n
ZEEL	164.60	لا 14.56	

Name	Price	Price %	Тор
ZEEL	164.60	لا 14.56	σ
GMRINFRA	86.25	لا 4.80	F&O
MPHASIS	2654.35	لا 4.00	
BHEL	221.90	ע 3.90	Losers
IDEA	15.35	لا 3.76	Ľ

Name	Price	Price %	_
ABFRL	226.65	لا 3.64	Bearish
IRCTC	925.75	ע 2.75	
JUBLFOOD	495.25	ע 2.45	Charts
LTTS	5276.55	ע 2.48	rts
ZEEL	164.60	لا 14.56	

Momentum Stocks Midcap

Bullish Charts

Name	Price	Price %
ABB	4984.70	10.17 7
PEL	922.35	4.04 7
DLF	886.85	2.66 7
TATASTEEL	143.90	2.02 7
GODREJPROP	2343.35	1.91 7

Name	Price	Price %
PEL	922.35	4.04 7
DLF	886.85	2.66 7
GUJGASLTD	565.55	1.90 7
INDHOTEL	557.00	1.52 7
TATASTEEL	143.90	2.02 7



Market Radiance

Derivatives

Expect Index Consolidation with Stock Specific action !!

Nifty	
Nifty	22070.15
OI (In contracts)	271466
CHANGE IN OI (%)	1.00
PRICE CHANGE (%)	-0.70
IMPLICATION	SHORT BUILDUP

- Nifty futures closed below VWAP of 22,158 with 1% OI addition. 22,000 and above calls added substantial OI.
- Engulfing its previous session's gains, the index ended losing two-third of a percent. Marginal OI addition was seen in its futures. Almost all sectors witness profit taking wherein IT & ENERGY faces the maximum heat. With FIIs shifting their bias, we continue to believe that BUYING THE DIPS would reward. It's Prudent to Stick with that keeping 21,750 as a Stop.

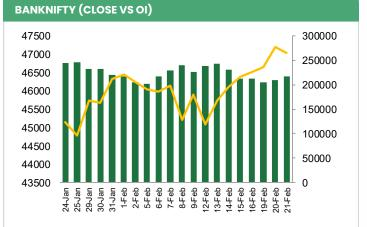


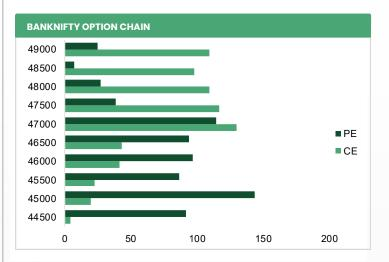
22500 22400 22300 22200 22100 22000 PF 21900 CE 21800 21700 21600 21500 0 1000000 2000000 3000000 4000000 5000000

Banknifty

Banknifty	47024.85
OI (In lakhs)	216410
CHANGE IN OI (%)	3.50
PRICE CHANGE (%)	-0.30
IMPLICATION	SHORT BUILDUP

- Banknifty futures closed below VWAP of 47,142 with an addition of 3.5% OI. After a day of rise, a similar fall in PCR-OI was seen.
- Witnessed some profit taking at higher levels, Index ended marginally lower on weekly expiry day. Marginal OI addition was seen in its futures. A mixed participation from the majors where SBIN was the top gainer. Going forward, we believe after some consolidation, Index might resume its upward journey. Its Prudent to Look for BUYING THE DIPS with a Stop at 45,800.







Derivatives

Symbol	Price	Price %	OI	OI %
ABB	4999.8	10.3	14363	11.6
PEL	921.9	3.6	17951	8.8
PVRINOX	1380.9	0.2	18292	7.6
SRF	2398.9	0.5	11142	4.3
BERGEPAINT	559.25	0.6	13046	4.1
	ABB PEL PVRINOX SRF	ABB 4999.8 PEL 921.9 PVRINOX 1380.9 SRF 2398.9	ABB 4999.8 10.3 PEL 921.9 3.6 PVRINOX 1380.9 0.2 SRF 2398.9 0.5	ABB 4999.8 10.3 14363 PEL 921.9 3.6 17951 PVRINOX 1380.9 0.2 18292 SRF 2398.9 0.5 11142

	Symbol	Price	Price %	OI	OI %
5	ASHOKLEY	171.2	-1.6	25423	20.4
	ABFRL	226.65	-3.9	18690	12.4
	NMDC	232.35	-3.7	21769	8.6
	NAVINFLUOR	3164.3	-1.6	13154	8.3
	SBICARD	734.05	-0.5	34510	7.4

Short Buildup

Symbol	Price	Price %	OI	OI %
ADANIENT	3229.2	-0.4	50655	-1.4
ADANIPORTS	1290.4	-1.1	47899	-1.6
APOLLOHOSP	6753.9	-0.1	14938	-3.9
ASIANPAINT	3000.4	-0.4	41692	-2.1
AXISBANK	1082.9	-0.6	74923	-3.1
BAJAJ-AUTO	8167.4	-0.6	18194	-1.1
BAJAJFINSV	1587.2	-1.3	19536	1.2
BAJFINANCE	6685.8	-1.2	68595	2.2
BHARTIARTL	1142.8	-0.3	35851	0.4
BPCL	634.7	-4.0	19024	3.5
BRITANNIA	4934.4	0.0	12742	0.0
CIPLA	1443.4	-0.4	14571	0.7
COALINDIA	434.1	-3.0	32503	7.0
DIVISLAB	3649.0	-2.0	18313	1.7
DRREDDY	6336.8	-0.5	14911	1.9
EICHERMOT	3828.2	0.1	20746	0.4
GRASIM	2199.2	0.1	18037	1.3
HCLTECH	1639.1	-1.4	19259	-0.1
HDFCBANK	1439.3	-1.1	401266	-1.3
HDFCLIFE	578.1	-1.9	29154	1.8
HEROMOTOCO	4542.9	-2.8	13308	-0.5
HINDALCO	512.6	0.0	34918	4.0
HINDUNILVR	2406.0	0.1	39748	-2.3
ICICIBANK	1052.7	0.3	115136	-5.4
INDUSINDBK	1516.5	0.5	53181	-3.0

Stock Dynamics

- ABB witnessed a surge in prices with substantial OI addition, probably Longs. Maintain Positive bias in the stock.
- + **PEL** added 9% of OI during the day. For a fresh long entry wait for stock to sustain above 930.
- + **PVRINOX** traded range bound while adding sizable OI. Wait for trend clarity in the stock.
- + **SRF** witnessed a breakout along with 4.3% OI addition. Continue holding longs with a stop at 2340.
- + **BERGEPAINT** continued to trade in a broad range with significant OI addition. Wait for stock to sustain above 578.
- + **ASHOKLEY** faced stiff resistance near the 177 levels and traded lower. Wait for 169 levels to be breached for a fresh shorting opportunity.
- + **ABFRL** witnessed a sharp correction in prices with 12.4% OI addition. Avoid Fresh Longs in the stock.

Symbol	Price	Price %	OI	01 %
INFY	1655.9	-1.8	61089	4.2
ITC	451.8	-0.8	77360	3.7
JSWSTEEL	844.1	0.8	24349	-0.7
KOTAKBANK	1846.5	-1.2	84048	-0.3
LT	3397.2	-1.7	53879	1.7
LTIM	5726.9	-1.5	16187	7.4
M&M	1675.6	0.1	33903	-4.0
MARUTI	10655.9	0.1	46847	-0.6
NESTLEIND	24935.7	0.1	14770	-2.3
NTPC	286.4	-2.5	29636	-0.8
ONGC	196.9	-1.5	26903	1.0
POWERGRID	229.8	-2.5	17083	3.3
RELIANCE	2465.1	-0.2	145994	2.5
SBILIFE	1470.1	-0.7	9918	-4.8
SBIN	616.8	1.4	70093	-0.7
SUNPHARMA	1239.6	0.4	26337	0.5
TATACONSUM	952.7	0.8	12706	-1.0
TATAMOTORS	718.8	-0.6	47671	-0.3
TATASTEEL	130.0	1.7	36022	-2.4
TCS	3644.5	-0.8	69455	0.8
TECHM	1232.2	-1.9	22172	-1.9
TITAN	3645.2	-0.9	28954	-2.2
ULTRACEMCO	9422.7	-0.2	18967	-0.5
UPL	587.1	-1.1	32404	-0.2
WIPRO	425.0	-2.1	36506	4.8



Market Radiance

Research Team

Name	Email ID
Siddarth Bhamre	siddarth.bhamre@religare.com
Ajit Mishra	ajit.mishra@religare.com
Manoj M Vayalar	manoj.vayalar@religare.com
Nirvi Ashar	nirvi.ashar@religare.com
Gaurav Arora	gaurav.arora3@religare.com
Akshay Tiwari	akshay.tiwari@religare.com
Abhijeet Banerjee	abhijeet.banerjee@religare.com
Gaurav Sharma	gauravsharma2@religare.com
Rohan Shah	rohan.shah@religare.com
Riddhika Mirajkar	riddhika.mirajkar@religare.com
Ashwani Harit	ashwani.harit@religare.com



Market Radiance Click : Read : Repeat

Disclaimer

Before you use this research report, please ensure to go through the disclosure inter-alia as required under Securities and Exchange Board of India (Research Analysts) Regulations, 2014 and Research Disclaimer at the following link: <u>https://www.religareonline.com/disclaimer</u>

Specific analyst(s) specific disclosure(s) inter-alia as required under Securities and Exchange Board of India (Research Analysts) Regulations, 2014 is/ are as under:

Statements on ownership and material conflicts of interest, compensation- Research Analyst (RA) [Please note that only in case of multiple RAs, if in the event answers differ inter-se between the RAs, then RA specific answer with respect to questions under F(a) to F(j) below, are given separately]:

S. No.	Statement	Answer	
		Yes	No
	I/we or any of my/our relative has any financial interest in the subject company? [If answer is yes, nature of Interest is given below this table]		No
	I/we or any of my/our relatives, have actual/beneficial ownership of one percent. or more securities of the subject company, at the end of the month immediately preceding the date of publication of the research report or date of the public appearance?		No
	I/we or any of my/our relative, has any other material conflict of interest at the time of publication of the research report or at the time of public appearance?		No
	I/we have received any compensation from the subject company in the past twelve months?		No
	I/we have managed or co-managed public offering of securities for the subject company in the past twelve months?		No
	I/we have received any compensation for brokerage services from the subject company in the past twelve months?		No
	I/we have received any compensation for products or services other than brokerage services from the subject company in the past twelve months?		No
	I/we have received any compensation or other benefits from the subject company or third party in connection with the research report?		No
	I/we have served as an officer, director or employee of the subject company?		No
	I/we have been engaged in market making activity for the subject company?		No

Nature of Interest if answer to F(a) above is Yes:

[Please note that only in case of multiple RAs and if the answers differ inter-se between the RAs, then RA specific answer with respect to questions under F(a) to F(j) above, are given below]

SS. No.	Name(s) of RA.	Signatures of RA	Serial Question of question which the signing RA needs to make a separate declaration / answer	Yes	No

Copyright in this document vests exclusively with RBL. This information should not be reproduced or redistributed or passed on directly or indirectly in any form to any other person or published, copied, in whole or in part, for any purpose, without prior written permission from RBL. We do not guarantee the integrity of any emails or attached files and are not responsible for any changes made to them by any other person.

No representations are being made about the performance or activities unless accompanied by data regarding performance, disclosures of all the risk factors, etc. and disclaimer that "Such representations are not indicative of future results