

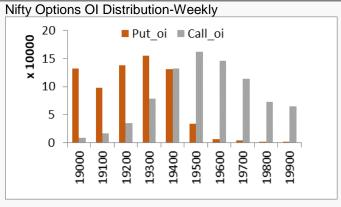
Daily Derivative Report

08TH Nov 2023

Nifty Futures	View
Nifty Active Futures	19477.00
Nifty Active Futures OI	1,10,36,700
Change in OI	-48950
Premium / Discount	70.00
Inference	Long Unwinding

Volatility								
India VIX Index	11.19							
Nifty ATM Call IV	10.11							
Nifty ATM Put IV	10.27							
PCR Index Options	1.07							
PCR F&O Total	0.96							

BankNifty Futures \	/iew
BankNifty Active Futures	43927.00
BankNifty Active Futures OI	24,19,380
Change in OI	-31935
Premium / Discount	189.00
Inference	Short Covering



HIGHLIGHTS:

Nifty futures yesterday closed at 19477 on a negative note with 0.44% Decrease in the open interest indicating Long Unwinding.

Nifty Futures yesterday closed at a premium of 70 points compared to it's previous day premium of <u>75</u> points.

BankNifty yesterday closed at 43927 on a positive note with 1.30% Decrease in open interest indicating Short Covering.

BankNifty Futures yesterday closed at a premium of 189 points compared to its previous day premium of 220 points.

In Yesterday Trading Session FII's

Bought Index Futures to the tune of 125 CR,

Bought Index Option worth 4185 CR

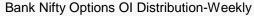
Bought Stock Futures to the tune of 940 CR

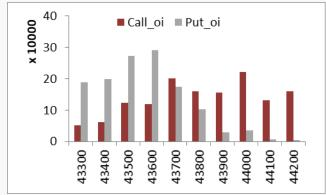
Net Buyers in the derivative segment to the tune of 5273 crores.

While in Cash Segment

FII Sold 497.21 CR & DII Bought 700.28 CR

India VIX index is at 11.19 v/s 11.10 ATM CE IV 10.11 & PE IV 10.27





Yesterday Index options PCR is at 1.07 as compared to 1.14

Nifty Put options OI distribution shows that 19300 has highest OI concentration followed by 19200 & 19000 which may act as support for current expiry.

Nifty Call strike 19500 followed by 19600 witnessed significant OI concentration and may act as resistance for current expiry.

BankNifty Put options OI distribution shows that 43600 has highest OI concentration followed 43500 which may act as support for current expiry.

BankNifty Call strike 44000 followed by 43700 witnessed significant OI concentration and may act as resistance for current expiry.

SECURITIES IN BAN PERIOD: GNFC

Stock Futures - Long Build

Symbol	Fut Price	% Chg	Open Interest	% Chg
IOC	104.35	4.93%	160855500.00	12.27%
TRENT	2440.95	9.08%	3667200.00	10.32%
ONGC	193.50	0.29%	38773350.00	8.78%
ESCORTS	3136.90	1.27%	2166175.00	6.97%

Stock Futures - Short Build Up

Symbol	Fut Price	% Chg	Open Interest	% Chg
APOLLOTYRE	384.40	-2.36%	14749200.00	18.82%
BATAINDIA	1528.65	-1.37%	1989750.00	12.42%
BANKBARODA	192.40	-1.84%	151848450.00	11.44%
ATUL	6511.50	-2.95%	439050.00	11.08%



Nifty 50 Open Interest (OI) Dashboard

HIGHES	ST OPEN INTER	REST IN NIFT	Γ <u>Υ 50 – STC</u>	CKS CE & P	<u>E</u>
NIFTY 50	CE STRIKE	CE OI	СМР	PE Strike	PE OI
ADANIENT	2300	1196100	2245.5	1900	563700
ADANIPORTS	800	1566400	802.1	800	1289600
APOLLOHOSP	5200	152625	5165.45	5100	150625
ASIANPAINT	3200	421600	3043.3	2800	321000
AXISBANK	1000	2948750	1023.4	1000	1673125
BAJAJ-AUTO	5500	170750	5437.05	5000	126625
BAJAJFINSV	1600	992500	1573.55	1500	388500
BAJFINANCE	8000	600750	7524.15	7500	383250
BHARTIARTL	930	5769350	941.75	850	2048200
BPCL	365	3342600	374.35	360	1895400
BRITANNIA	4600	355000	4674.55	4500	205800
CIPLA	1250	544700	1219.25	1200	399100
COALINDIA	320	7486500	314.8	290	4273500
DIVISLAB	3600	283000	3492.55	3300	342200
DRREDDY	5600	177125	5427.8	5300	72500
EICHERMOT	3600	135975	3527.45	3400	159250
GRASIM	2000	305425	1930	1800	136800
HCLTECH	1290	1564500	1278.55	1200	497700
HDFCBANK	1500	7872150	1494.5	1400	3207600
HDFCLIFE	650	885500	624.4	600	503800
HEROMOTOCO	3200	616800	3147.35	3000	236700
HINDALCO	500	2850400	487.25	450	1124200
HINDUNILVR	2600	685800	2508.25	2500	517800
ICICIBANK	950	3577000	950.4	900	1928500
INDUSINDBK	1500	2006500	1493.8	1400	1184500

HIGHE	ST OPEN INTE	REST IN NIF	TY 50 - STC	CKS CE & P	E
NIFTY 50	CE STRIKE	CE OI	СМР	PE Strike	PE OI
INFY	1400	2646000	1407.65	1400	915200
ITC	450	6147200	435	430	2699200
JSWSTEEL	800	839025	752.75	750	662175
KOTAKBANK	1800	1504000	1756	1700	798800
LT	3000	1056900	2970.5	2900	585300
LTIM	5100	168450	5197.75	5000	77100
M&M	1500	941150	1485	1500	585200
MARUTI	11000	837700	10307.4	10000	177450
NESTLEIND	25000	30160	24494.8	24000	30440
NTPC	235	24015000	239.7	235	6579000
ONGC	190	20774600	193.5	190	5216750
POWERGRID	210	6159600	206.7	200	3726000
RELIANCE	2400	4434750	2335.65	2300	1414000
SBILIFE	1360	1107000	1346.1	1300	186000
SBIN	600	11656500	581.2	550	4084500
SUNPHARMA	1150	3698800	1173.15	1100	1546300
TATACONSUM	950	857700	925.45	900	728100
TATAMOTORS	700	9875250	648.5	650	3478425
TATASTEEL	120	18392000	120.2	115	13431000
TCS	3400	1336125	3388.15	3400	738500
TECHM	1200	777600	1151.85	1100	567000
TITAN	3300	727500	3288.2	3100	484875
ULTRACEMCO	8800	70000	8704.35	8500	63300
UPL	600	2460900	554.85	500	1614600
WIPRO	400	5532000	385.25	390	1494000

Participant wise Change in Open Interest for Today.

FII	TODAY	PREV DAY	NET	Net 1 Day Ago	DII	TODAY	PREV DAY	NET	Net 1 Day Ago
INDEX FUT	989	15324	-125793	-126782	INDEX FUT	126	9618	16925	16799
INDEX CALL	-42	-9950	-96136	-96094	INDEX CALL	0	0	0	0
INDEX PUT	1764	-99884	7363	5599	INDEX PUT	0	2500	76002	76002
STK FUT	11150	9682	-79398	-90548	STK FUT	-6946	-3133	-1791889	-1784943
CLIENTS	TODAY	PREV DAY	NET	Net 1 Day Ago	PRO	TODAY	PREV DAY	NET	Net 1 Day Ago
CLIENTS INDEX FUT	TODAY -6453	PREV DAY -17163	NET 93217	Net 1 Day Ago 99670	PRO INDEX FUT	TODAY 5338	PREV DAY -7779	NET 15651	Net 1 Day Ago 10313
				, ,	_	_			
INDEX FUT	-6453	-17163	93217	99670	INDEX FUT	5338	-7779	15651	10313

Inference:

Bought 989 Lots of Index Future,
Sold 42 Lots of Index Calls,
Bought 1764 Lots of Index Puts,
Bought 11,150 Lots of Stock Future,

Daily Derivative Report

08TH Nov 2023

Disclosures:

The following Disclosures are being made in compliance with the SEBI Research Analyst Regulations 2014 (herein after referred to as the Regulations).

- 1. Axis Securities Ltd. (ASL) is a SEBI Registered Research Analyst having registration no. INH000000297. ASL, the Research Entity (RE) as defined in the Regulations, is engaged in the business of providing Stock broking services, Depository participant services & distribution of various financial products. ASL is a subsidiary company of Axis Bank Ltd. Axis Bank Ltd. is a listed public company and one of India's largest private sector bank and has its various subsidiaries engaged in businesses of Asset management, NBFC, Merchant Banking, Trusteeship, Venture Capital, Stock Broking, the details in respect of which are available on www.axisbank.com.
- 2. ASL is registered with the Securities & Exchange Board of India (SEBI) for its stock broking & Depository participant business activities and with the Association of Mutual Funds of India (AMFI) for distribution of financial products and also registered with IRDA as a corporate agent for insurance business activity.
- 3. ASL has no material adverse disciplinary history as on the date of publication of this report.
- 4. I/We, authors (Research team) and the name/s subscribed to this report, hereby certify that all of the views expressed in this research report accurately reflect my/our views about the subject issuer(s) or securities. I/We (Research Analyst) also certify that no part of my/our compensation was, is, or will be directly or indirectly related to the specific recommendation(s) or view(s) in this report. I/we or my/our relative or ASL or its Associate does not have any financial interest in the subject company. Also I/we or my/our relative or ASL or its Associates may have beneficial ownership of 1% or more in the subject company at the end of the month immediately preceding the date of publication of the Research Report. Since associates of ASL are engaged in various financial service businesses, they might have financial interests or beneficial ownership in various companies including the subject company/companies mentioned in this report. I/we or my/our relative or ASL or its associate does not have any material conflict of interest. I/we have not served as director / officer, employee, etc. in the subject company in the last 12-month period.

Research Team

Sr. No	Name	Designation	E-mail
1	Rajesh Palviya Technical & Derivative Analyst - (Head)		rajesh.palviya@axissecurities.in
2	Rahil Vora	Derivative Analyst	rahil.vora@axissecurities.in
3	Hemang.Gor	Derivative Analyst	hemang.gor@axissecurities.in

- 5. ASL or its Associates has not received any compensation from the subject company in the past twelve months. I/We or ASL or its Associate has not been engaged in market making activity for the subject company.
- 6. In the last 12-month period ending on the last day of the month immediately preceding the date of publication of this research report, ASL or any of its associates may have:
 - i. Received compensation for investment banking, merchant banking or stock broking services or for any other services from the subject company of this research report and / or;
 - ii. Managed or co-managed public offering of the securities from the subject company of this research report and / or;
 - iii. Received compensation for products or services other than investment banking, merchant banking or stock broking services from the subject company of this research report;

ASL or any of its associates have not received compensation or other benefits from the subject company of this research report or any other third-party in connection with this report.

Term& Conditions:

This report has been prepared by ASL and is meant for sole use by the recipient and not for circulation. The report and information contained herein is strictly confidential and may not be altered in any way, transmitted to, copied or distributed, in part or in whole, to any other person or to the media or reproduced in any form, without prior written consent of ASL. The report is based on the facts, figures and information that are considered true, correct, reliable and accurate. The intent of this report is not recommendatory in nature. The information is obtained from publicly available media or other sources believed to be reliable. Such information has not been independently verified and no guaranty, representation of warranty, express or implied, is made as to its accuracy, completeness or correctness. All such information and opinions are subject to change without notice. The report is prepared solely for informational purpose and does not constitute an offer document or solicitation of offer to buy or sell or subscribe for securities or other financial instruments for the clients. Though disseminated to all the customers simultaneously, not all customers may receive this report at the same time. ASL will not treat recipients as customers by virtue of their receiving this report.

Daily Derivative Report

08TH Nov 2023

Disclaimer:

Nothing in this report constitutes investment, legal, accounting and tax advice or a representation that any investment or strategy is suitable or appropriate to the recipient's specific circumstances. The securities and strategies discussed and opinions expressed, if any, in this report may not be suitable for all investors, who must make their own investment decisions, based on their own investment objectives, financial positions and needs of specific recipient.

This report may not be taken in substitution for the exercise of independent judgment by any recipient. Each recipient of this report should make such investigations as it deems necessary to arrive at an independent evaluation of an investment in the securities of companies referred to in this report (including the merits and risks involved), and should consult its own advisors to determine the merits and risks of such an investment. Certain transactions, including those involving futures, options and other derivatives as well as non-investment grade securities involve substantial risk and are not suitable for all investors. ASL, its directors, analysts or employees do not take any responsibility, financial or otherwise, of the losses or the damages sustained due to the investments made or any action taken on basis of this report, including but not restricted to, fluctuation in the prices of shares and bonds, changes in the currency rates, diminution in the NAVs, reduction in the dividend or income, etc. Past performance is not necessarily a guide to future performance. Investors are advised to see Risk Disclosure Document to understand the risks associated before investing in the securities markets. Actual results may differ materially from those set forth in projections. Forward-looking statements are not predictions and may be subject to change without notice.

ASL and its affiliated companies, their directors and employees may; (a) from time to time, have long or short position(s) in, and buy or sell the securities of the company(ies) mentioned herein or (b) be engaged in any other transaction involving such securities or earn brokerage or other compensation or act as a market maker in the financial instruments of the company(ies) discussed herein or act as an advisor or investment banker, lender/borrower to such company(ies) or may have any other potential conflict of interests with respect to any recommendation and other related information and opinions. Each of these entities functions as a separate, distinct and independent of each other. The recipient should take this into account before interpreting this document.

ASL and / or its affiliates do and seek to do business including investment banking with companies covered in its research reports. As a result, the recipients of this report should be aware that ASL may have a potential conflict of interest that may affect the objectivity of this report. Compensation of Research Analysts is not based on any specific merchant banking, investment banking or brokerage service transactions. ASL may have issued other reports that are inconsistent with and reach different conclusion from the information presented in this report.

Neither this report nor any copy of it may be taken or transmitted into the United State (to U.S. Persons), Canada, or Japan or distributed, directly or indirectly, in the United States or Canada or distributed or redistributed in Japan or to any resident thereof. If this report is inadvertently sent or has reached any individual in such country, especially, USA, the same may be ignored and brought to the attention of the sender. This report is not directed or intended for distribution to, or use by, any person or entity who is a citizen or resident of or located in any locality, state, country or other jurisdiction, where such distribution, publication, availability or use would be contrary to law, regulation or which would subject ASL to any registration or licensing requirement within such jurisdiction. The securities described herein may or may not be eligible for sale in all jurisdictions or to certain category of investors.

The Disclosures of Interest Statement incorporated in this document is provided solely to enhance the transparency and should not be treated as endorsement of the views expressed in the report. The Company reserves the right to make modifications and alternations to this document as may be required from time to time without any prior notice. The views expressed are those of the analyst(s) and the Company may or may not subscribe to all the views expressed therein.

Copyright in this document vests with Axis Securities Limited.

Axis Securities Limited, SEBI Single Reg. No.- NSE, BSE & MSEI – INZ000161633, ARN No. 64610, CDSL-IN-DP-CDSL-693-2013, SEBI-Research Analyst Reg. No. INH 000000297, SEBI Portfolio Manager Reg. No.- INP000000654, Main/Dealing off.- Axis Securities Ltd, Unit No.1001, 10th Floor, Level-6, Q2 Building, Aurum, Q Parc, Plot No. 4/1, TTC, Thane – Belapur Road, Ghansoli, Navi Mumbai. – 400 710., Regd. off.- Axis House,8th Floor, Wadia International Centre, PandurangBudhkar Marg, Worli, Mumbai – 400 025. Compliance Officer: Jatin Sanghani, Email: compliance.officer@axisdirect.in, Tel No: 022-49212706



