

February 20, 2024

Daily Currency & Commodities Outlook

		Daily Rec	ommendati	ons		
Commodity/Index	Expiry	Action	Entry	Target	Stop Loss	Time Frame
Copper	February	Buy	717.50-718	725	714	Intraday
EURINR	February	Sell	89.48-89.50	89.10	89.70	Intraday

Research Analysts

Jay Thakkar jay.thakkar@icicisecurities.com Raj Deepak Singh rajdeepak.singh@icicisecurities.com

Saif Mukadam saif.mukadam@icicisecurities.com Anup Sahu anup.sahu@icicisecurities.com

Daily Snapshot



News and Developments

- Spot gold prices ended the day with marginal gains as conflict in the Middle East buoyed bullion's safe haven appeal. Meanwhile, focus shifts towards this weeks FOMC minutes which could give more clarity on the timing of first interest rate cut by the Fed.
- The US dollar index edged higher to 104.34 on Monday. Trading activity was low as US markets are closed for the President's day holiday.
- US 10-year treasury yields rose to 4.298% on Friday and 2-year treasury yield, which typically moves in step with interest rate edged past 4.64%.
- As per CME Fed-watch tool, expectations for Fed to cut rate in March dipped to 8.5% and prospects of rate cut in May jumped to 31% against 28% a day ago
- Crude oil prices fluctuated in a range on Monday as persistence geopolitical risk in the Mideast countered the demand concerns. Fresh attacks on the vessels in the Red Sea supported the NYMEX crude oil futures to rise above the \$78 mark.
- Copper prices slipped on Monday after China's central bank left key policy rates on medium-term loans unchanged. Meanwhile, depleting Copper inventories in LME to its lowest in six-months supported the red metal to trim its losses.
- NYMEX natural gas prices fell below the \$1.6/MMBtu for the first time since June 2020 amid higher production and above average temperatures in US. Gas output in February increased to an average of 105.8 billion cubic feet per day (bcfd) compared to 102.1 bcfd in January.

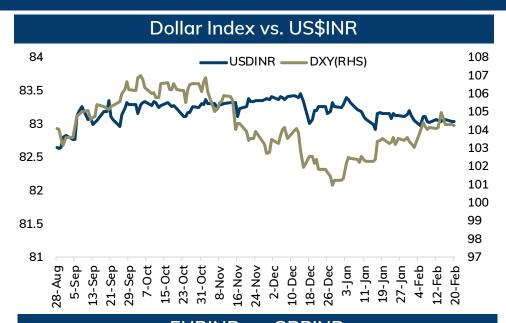
	Price Pe	erformance		
Commodity	LTP (₹)	Change	LTP (\$)	Change
Gold	62004	0.20%	2017.21	0.18%
Silver	71306	-1.12%	23.02	-1.70%
Copper	720.2	-0.42%	8434.50	-0.64%
Aluminium	197.5	-0.80%	2197.00	-0.95%
Zinc	215.8	0.68%	2401.50	0.69%
Lead	177.5	-0.81%	2043.00	-1.02%
WTI Crude Oil	6518	-0.31%	79.19	1.49%
US Nat Gas	138.2	-1.50%	1.61	1.77%

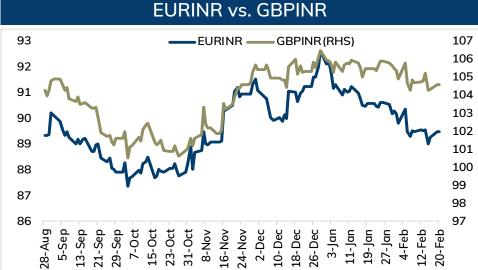
Domestic Currencies					
Close	% Change	Open Interest	Change in OI	Volume	Change in Vol
83.04	-0.04%	2424646	53764	846607	-34073
89.50	0.27%	149991	-7893	130385	-4877
104.58	0.26%	192005	-21991	215441	59243
	Close 83.04 89.50	Close % Change 83.04 -0.04% 89.50 0.27%	Close % Change Open Interest 83.04 -0.04% 2424646 89.50 0.27% 149991	83.04 -0.04% 2424646 53764 89.50 0.27% 149991 -7893	Close % Change Open Interest Change in OI Volume 83.04 -0.04% 2424646 53764 846607 89.50 0.27% 149991 -7893 130385

		aily St	rategy Fo	llow-u	р	
Commodity/Index	Expiry	Action	Entry	Target	Stoploss	Comment
Copper	February	Buy	718.50-719	726	715	Exit in Profit

Currency Outlook







Rupee Outlook

- Rupee on Friday hovered in a tight range and ended little changed as dollar demand from importers worn the impact of supportive global cues.
- Rupee is likely to depreciate today amid firm dollar and rise in US treasury yields. Dollar is moving north as hotter than expected CPI and PPI data last week from US scaled back market expectations of early rate cut by US Fed. Moreover, investors now expects around 90bps rate cut this year, down sharply from 160 bps at the end of last year. Additionally, risk aversion in the global markets and surge in crude oil prices may hurt rupee. USDINR Feb likely to rise towards 83.15 levels as long as it sustains above 82.90 levels

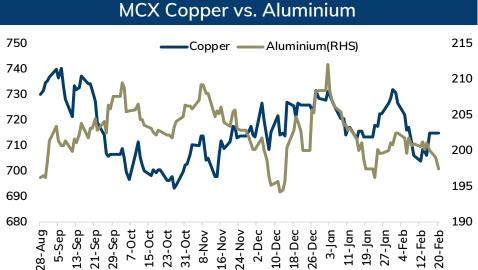
Euro and Pound Outlook

- Euro gained by 0.02% yesterday as hawkish comments from ECB official continued to support single currency. For today, EURUSD is likely to face the hurdle near 1.0790 level and slip further towards 1.0720 level amid strong dollar and pessimistic global market sentiments. Further, economic concerns would weigh on single currency. EURINR Feb may slip towards 88.90 level as long as it trades below 89.70 levels
- Pound is expected to slip further towards 1.2530 level amid firm dollar and risk aversion in the global markets. Further, disappointing economic data from Britain has raised the concern over economic health of the country. Meanwhile, investors will remain cautious ahead of Monetary policy report hearings to get fresh cues on interest rate outlook. GBPINR Feb is likely to move south towards 104.10 level as long as it stays below 104.70 levels

Metal's Outlook







Bullion Outlook

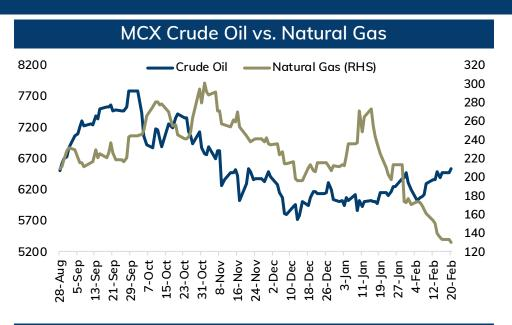
- Spot gold is likely to face stiff resistance near \$2030 and weaken further towards \$2000 on diminishing prospects of early cut to interest rates by the Fed. Strong US dollar and higher US treasury yields would check the upside in the bullions. However, sharp fall in prices may be cushioned as demand for safe haven may rise on ongoing tension in the Middle east. Meanwhile, focus will shift towards this week's key FOMC meeting minutes.
- MCX Gold April price is expected to face the resistance at 62,200 and weaken further towards the immediate support at 61,600. Only close below 61,600 it would turn weaker and slide towards 61200.
- MCX Silver is expected to face the hurdle near 72,200 and move lower towards 70,800. Only a sustained move below 70,800, would weaken further towards 70,400.

Base Metal Outlook

- Copper prices are expected to find support and move north amid tightness in the physical market. Further, 25 bps cut in 5 year loan prime rate by PBOC would brighten hopes of more stimulus measure from China to support economic growth. Moreover, depleting stocks at LME registered warehouses and hopes of fresh demand from China after New year holiday would support the metals to hold its ground. Meanwhile, strong dollar could restrict the upside in the red metal.
- MCX Copper is expected to hold the 20 day EMA at 718 and rise towards 726. Only a sustained move above 726 would push the price towards 730.
- Aluminum is expected to find support near 196 and trim its earlier losses. On the upside 199 would act as immediate resistance.

Energy Outlook





Daily Commodity Pivot Levels					
Commodity	S2	S1	Pivot	R1	R2
Gold	61801	61902	62005	62106	62209
Silver	70910	71108	71379	71577	71848
Copper	716.7	718.4	720.5	722.2	724.3
Aluminium	195.5	196.5	197.9	198.8	200.2
Zinc	212.6	214.2	215.3	216.9	218.1
Lead	175.9	176.7	177.7	178.5	179.5
Crude Oil	6418	6468	6500	6550	6582
Nat Gas	136	137	138	140	141

Energy Outlook

- NYMEX Crude oil is likely to hold its gains amid increasing supply concerns due to unrest in the Mideast. Recent attacks on the Red sea has ignited the tensions again, which might push the oil prices to the key resistance zone at \$79-\$80. Meanwhile, uncertain demand outlook in the coming year amid higher interest rate outlook would limit the NYMEX crude to go beyond the \$80 mark. Further, higher crude oil production from US would also limit its upside.
- MCX Crude oil March is likely to move in the range of 6400 and 6550.
 Only a move above 6550 it would open the doors towards 6640. On the contrary, below 6400 it would again slide towards 6250.
- MCX Natural gas is expected to remain under pressure and move towards 125, as long as it trades under 136. Higher US production and forecast of mild winter in US would check upside in gas prices.

Daily Currency Pivot Levels					
Futures	S2	S1	Pivot	R1	R2
US\$INR (Feb)	83.01	83.02	83.04	83.06	83.08
US\$INR (Mar)	83.09	83.10	83.12	83.14	83.16
EURINR (Feb)	89.30	89.40	89.46	89.56	89.62
EURINR (Mar)	89.39	89.52	89.59	89.72	89.80
GBPINR (Feb)	104.29	104.43	104.57	104.71	104.85
GBPINR (Mar)	104.41	104.54	104.67	104.80	104.93
JPYINR (Feb)	55.31	55.36	55.40	55.44	55.48
JPYINR (Mar)	55.68	55.72	55.75	55.79	55.83

Key Parameters



	Major Currency	Pairs	
Currencies	Close	Pvs. Close	% Change
DXY	104.29	104.28	0.02%
US\$INR	83.02	83.04	-0.03%
EURUSD	1.0779	1.0777	0.02%
EURINR	89.38	89.14	0.27%
GBPUSD	1.2594	1.2602	-0.06%
GBPINR	104.48	104.26	0.22%

	10 year government - 0	Global Bonds	Yields
Country	Close	Pvs. Close	Change
India	7.099	7.088	0.011
US	4.279	4.230	0.0492
Germany	2.411	2.402	0.009
UK	4.108	4.108	0
Japan	0.735	0.735	0

	US Crude Stocks Ch	nange (Barrel	s)
Release Date	Time (IST)	Actual	Forecast
2/14/2024	9:00 PM	12.0M	3.3M
2/7/2024	9:00 PM	5.5M	1.7M
1/31/2024	9:00 PM	1.2M	-0.8M
1/24/2024	9:00 PM	-9.2M	-1.2M
1/18/2024	9:30 PM	-2.5M	-0.6M
1/10/2024	9:00 PM	1.3M	-0.2M
1/4/2024	9:00 PM	-5.5M	-3.2M

	LME Warehouse St	ocks (Tonnes)
Commodity	Current Stock	Change in Stock	% Change
Copper	128300	-2375	-1.82%
Aluminium	549600	14675	2.74%
Zinc	270050	5225	1.97%
Lead	179950	2375	1.34%
Nickel	70338	-1206	-1.69%

Economic Calendar



Date & Time (IST)	Country	Data & Events	Actual	Expected	Previous	Impact
Monday, February 19, 2024						
5:31 AM	UK	Rightmove HPI m/m	0.90%	-	1.30%	Medium
All Day	US	Bank Holiday	-	-	-	Medium
Tuesday, February 20, 2024						
6:45 AM	China	1-y Loan Prime Rate	3.45%	3.45%	3.45%	Medium
6:45 AM	China	5-y Loan Prime Rate	3.95%	4.10%	4.10%	Medium
3:45 PM	UK	Monetary Policy Report Hearings	-	-	-	Medium
Wednesday, February 21, 2024						
4:30 PM	UK	CBI Industrial Order Expectations	-	-27	-30	Medium
6:30 PM	US	FOMC Member Bostic Speaks	-	-	-	Medium
8:30 PM	Europe	Consumer Confidence	-	-16	-16	Medium
Thursday, February 22, 2024						
12:30 AM	US	FOMC Meeting Minutes	-	-	-	High
1:45 PM	Europe	French Flash Manufacturing PMI	-	43.5	43.1	High
2:00 PM	Europe	German Flash Manufacturing PMI	-	46.1	45.5	High
2:30 PM	Europe	Flash Manufacturing PMI	-	47	46.6	High
3:00 PM	UK	Flash Manufacturing PMI	-	47.5	47	High
7:00 PM	US	Unemployment Claims	-	217K	212K	High
8:15 PM	US	Flash Manufacturing PMI	-	50.1	50.7	High
8:15 PM	US	Flash Services PMI	-	52	52.5	High
8:30 PM	US	Existing Home Sales	-	3.97M	3.78M	Medium
9:00 PM	US	Natural Gas Storage	-	-	-49B	Medium
9:30 PM	US	Crude Oil Inventories	-	-	12.0M	Medium
Friday, February 23, 2024						
12:30 PM	Europe	German Final GDP q/q	-	-0.30%	-0.30%	Medium
2:30 PM	Europe	German ifo Business Climate	-	85.5	85.2	Medium





Pankaj Pandey Head – Research pankaj.pandey@icicisecurities.com

ICICI Direct Research Desk,

ICICI Securities Limited,

Third Floor, Brillanto House,

Road No 13, MIDC,

Andheri (East)

Mumbai – 400 093

research@icicidirect.com

Disclaimer



I/We, Jay Thakkar MBA (Finance), Raj Deepak Singh BE, MBA (Finance), Saif Mukadam BSc, MMS (Finance), Anup Sahu BSc, MBA (Finance) Research Analysts, authors and the names subscribed to this report, hereby certify that all of the views expressed in this research report accurately reflect our views about the subject issuer(s) or securities. We also certify that no part of our compensation was, is, or will be directly or indirectly or indirectly created to the specific recommendation(s) or view(s) in this report. It is also confirmed that above mentioned Analysts of this report not received any compensation from the companies mentioned in the report in the preceding twelve months and do not serve a on officer, director or employee of the companies mentioned in the report in the

Terms & conditions and other disclosures:

ICICI Securities Limited (ICICI Securities) is a full-service, integrated investment banking and is, inter alia, engaged in the business of stock brokering and distribution of financial products.

ICICI Securities is Sebi registered stock broker, merchant banker, investment adviser, portfolio manager and Research Analyst. ICICI Securities is registered with Insurance Regulatory Development Authority of India Limited (IRDAI) as a composite corporate agent and with PFRDA as a Point of Presence. ICICI Securities Limited Research Analyst SEBI Registration Number – INH000000990. ICICI Securities Limited SEBI Registration is INZ00018361 for stock broker. Registered Office Address: ICICI Venture House, Appasaheb Marathe Marg, Prabhadevi, Mumbai – 400 025. CIN: L67120MH1995PLC086241, Tel: (91 22) 6807 7100. ICICI Securities is a subsidiary of ICICI Bank which is India's largest private sector bank and has its various subsidiaries engaged in businesses of housing finance, asset management, life insurance, general insurance, enter a variable on www.icicibank.com.

Investments in securities market are subject to market risks. Read all the related documents carefully before investing.

Registration granted by Sebi and certification from NISM in no way guarantee performance of the intermediary or provide any assurance of returns to investors. None of the research recommendations promise or guarantee any assured, minimum or risk-free return to the investors.

Name of the Compliance officer (Research Analyst): Mr. Atul Agrawal
Contact number: 022-40701000 E-mail Address: complianceofficer@icicisecurities.com

For any queries or grievances: Mr. Prabodh Avadhoot Email address: headservicequality@icicidirect.com Contact Number: 18601231122

ICICI Securities is one of the leading merchant bankers/ underwriters of securities and participate in virtually all securities trading markets in India. We and our associates might have investment banking and other business relationship with a significant percentage of companies covered by our Investment Research Department. ICICI Securities and its analysts, persons reporting to analysts and their relatives are generally prohibited from maintaining a financial interest in the securities or derivatives of any companies that the analysts cover.

Recommendation in reports based on technical and derivative analysis centre on studying charts of a stock's price movement, outstanding positions, trading volume etc as opposed to focusing on a company's fundamentals and, as such, may not match with the recommendation in fundamental reports. Investors may visit icicidirect.com to view the Fundamental and Technical Research Reports.

Our proprietary trading and investment businesses may make investment decisions that are inconsistent with the recommendations expressed herein.

The information and opinions in this report have been prepared by ICICI Securities and are subject to change without any notice. The report and information contained herein is strictly confidential and meant solely for the selected recipient and may not be altered in any way, transmitted to, copied or distributed, in part or in whole, to any other person or to the media or reproduced in any form, without prior written consent of ICICI Securities. While we would endeavour to update the information herein on a reproduced in any form, without prior written consent of ICICI Securities. While we would endeavour to update the information current. Also, there may be regulatory, compliance or other reasons that may prevent ICICI Securities from doing so. Non-rated securities indicate the applicable regulations and/or ICICI Securities policies, in circumstances where ICICI Securities might be acting in an advisory capacity to this company, or in retrain other circumstances.

This report is based on information obtained from public sources and sources believed to be reliable, but no independent verification has been made nor is its accuracy or completeness guaranteed. This report and information herein is solely for informational purpose and shall not be used or considered as an offer document or solicitation of offer to buy or sell or subscribe for securities or other financial instruments. Though disseminated to all the customers simultaneously, not all customers may receive this report as a seme time. ICICI Securities will not treat recipients as customers by virtue of their receiving this report. Nothing in this report constitutes investment, legal, accounting and tax advice or a representation that any investments or strategy is suitable or propriate to your specific circumstances. The securities discussed and opinions expressed in this report may not be suitable for all investors, who must make their own investment deicisions, based on their own investment objectives, financial positions and needs of specific recipient. This may not be taken in substitution for the exercise of independent judgment by any recipient. The recipient should independently evaluate the investment risks. The value and return on investment may vary because of changes in interest rates, foreign exchange rates or any other reason. ICICI Securities accepts no liabilities whatsoever for any loss or damage of any kind arising out of the use of this report. Past performance is not necessarily a guide to future performance. Investors are advised to see Risk Disclosure Document to understand the risks associated before investing in the securities markets. Actual results may differ materially from those set forth in projections. Forward-looking statements are not predictions and may be subject to change without notice.

ICICI Securities or its associates might have managed or co-managed public offering of securities for the subject company or might have been mandated by the subject company for any other assignment in the past twelve months.

ICICI Securities or its associates might have received any compensation from the companies mentioned in the report during the period preceding twelve months from the date of this report for services in respect of managing or co-managing public offerings, corporate finance, investment banking or merchant banking, brokerage services or other advisory service in a merger or specific transaction.

ICICI Securities or its associates might have received any compensation for products or services other than investment banking or merchant banking or brokerage services from the companies mentioned in the report in the past twelve months.

ICICI Securities encourages independence in research report preparation and strives to minimize conflict in preparation of research report. ICICI Securities or its analysts did not receive any compensation or other benefits from the companies mentioned in the report or third party in connection with preparation of the research report. Accordingly, neither ICICI Securities nor Research Analysts and their relatives have any material conflict of interest at the time of publication of this report.

Compensation of our Research Analysts is not based on any specific merchant banking, investment banking or brokerage service transactions.

ICICI Securities or its subsidiaries collectively or Research Analysts or their relatives do not own 1% or more of the equity securities of the Company mentioned in the report as of the last day of the month preceding the publication of the research report.

Disclaimer



Since associates of ICICI Securities and ICICI Securities as an entity are engaged in various financial service businesses, they might have financial interests or actual/ beneficial ownership of one percent or more or other material conflict of interest in various companies including the subject company/companies mentioned in this report.

ICICI Securities may have issued other reports that are inconsistent with and reach different conclusion from the information presented in this report.

Neither the Research Analysts nor ICICI Securities have been engaged in market making activity for the companies mentioned in the report.

We submit that no material disciplinary action has been taken on ICICI Securities by any Regulatory Authority impacting Equity Research Analysis activities.

This report is not directed or intended for distribution to, or use by, any person or entity who is a citizen or resident of or located in any locality, state, country or other jurisdiction, where such distribution, publication, availability or use would be contrary to law, regulation or which would subject ICICI Securities and affiliates to any registration or licensing requirement within such jurisdiction. The securities described herein may or may not be eligible for sale in all jurisdictions or to certain category of investors. Persons in whose possession this document may come are required to inform themselves of and to observe such restriction.