EVENING ROUNDUP

A Daily Evening Report on Bullion, Base Metals and Energy Commodities

Tuesday, August 27, 2024

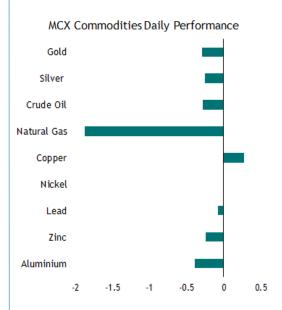


- Gold prices hover above USD2500 a troy ounce aided by a softer U.S. dollar as dovish remarks from U.S. Federal Reserve Chair Jerome Powell cemented expectations for a September rate cut.
- Fed Chair Jerome Powell's remarks at the Jackson Hole Symposium marked a significant shift in tone, endorsing an imminent start to interest rate cuts and declaring further job market cooling would be unwelcome.
- India's silver imports are on course to nearly double this year due to rising demand from photovoltaic solar panel and electronics manufacturers. India's silver imports in the first half of 2024 jumped to 4,554 tonnes compared to the total imports 3,625 metric tonnes of the white metal in 2023. This year's purchases projected to rise to between 6,500 and 7,000 tonnes due to the rising industrial demand.
- China's industrial profits in July jumped 4.1% from a year earlier following a 3.6% rise in June.
- NYMEX crude oil prices eased moderately following the last three sessions surge. Prices are still bolstered by supply fears stemming from widening Middle East conflict and potential shutdown of Libyan oil fields.
- The global refined copper market showed a 95,000 metric tonnes surplus in June, compared with a 63,000 metric tonnes surplus in May, the International Copper Study Group (ICSG) said. In the first half of 2024, the market was in a 488,000 metric tonnes surplus compared with a 115,000 metric tonnes surplus in the same period a year earlier. World refined copper output in June was 2.31 million metric tonnes, while consumption was 2.21 million metric tonnes.
- The global lead market deficit eased to 7,000 metric tonnes in June from a deficit of 13,500 tonnes in May, International Lead and Zinc Study Group (ILZSG) said. ILZSG data showed a surplus of 15,000 tonnes of the battery metal in the first half of 2024 versus a deficit of 46,000 tonnes in the same period of 2023.

Events In Focus	Priority	
US Consumer Confidence @ 7:30 pm	High	

International Commodity Prices

Commodity	Rate	%.Chg.
Gold Spot (\$/oz)	2508.25	-0.34
Silver Spot (\$/oz)	29.88	-0.07
NYMEX Crude (\$/bbl)	76.66	-0.98
NYMEX NG (\$/mmBtu)	1.917	-1.99
SHFE Copper (CNY/T)	74920	0.74
SHFE Nickel (CNY/T)	131790	1.23
SHFE Lead (CNY/T)	17695	0.43
SHFE Zinc (CNY/T)	24035	-0.27
SHFE Aluminium (CNY/T)	19855	-0.03



Global Commodities in MCX

Commodity	Last	%.Chg.	
Gold (Rs/10grams)	71850	-0.26	
Silver (Rs/1kilogram)	85468	-0.23	
Crude Oil (Rs/barrel)	6464	-0.29	
Natural Gas (Rs/mmBtu)	161.6	-1.88	
Copper (Rs/Kilogram)	816.05	0.27	
Nickel (Rs/Kilogram)	0	0	
Lead (Rs/Kilogram)	188.05	-0.08	
Zinc (Rs/Kilogram)	269.6	-0.2	
Aluminium (Rs/Kilogram)	231.5	-0.39	

^{*}Prices of most active Commodity futures contracts



BULLION

Gold Mini MCX Sep

	2eh
-	Technical Levels
R 3	73100
R 2	72400
R 1	71780
Turnaround	70760
S 1	70300
S 2	69860/69415
S 3	69000



Technical View



 \mbox{MACD} bullish divergence suggest the prevalence of positivity. Mild correction may seen below the EMA Support at 70760 region.

Silver Mini MCX Nov

	1107
-	Technical Levels
R 3	90800
R 2	90000
R 1	89420
Turnaround	87650
S 1	86680
S 2	85900
S 3	84770



Technical View



Prices appear firmer as the MACD bullish divergence suggests, while a correction below EMA support of 87650 can induce mild weakness.



ENERGY

Crude Oil MCX Sep

	эср
٦	Technical Levels
R 3	6810
R 2	6630/6720
R 1	6500/6580
Turnaround	6300
S 1	6230/6140
S 2	6090/6000
S 3	5940



Technical View



Sustained trades above EMA resistance of 6500 can strengthen the momentum. Or else, mild correction is possible in the current session.

Natural Gas MCX Sep

Technical Levels		
R 3	204	
R 2	196	
R 1	187	
Turnaround	181	
S 1	172	
S 2	169/162	
S 3	159	



Technical View

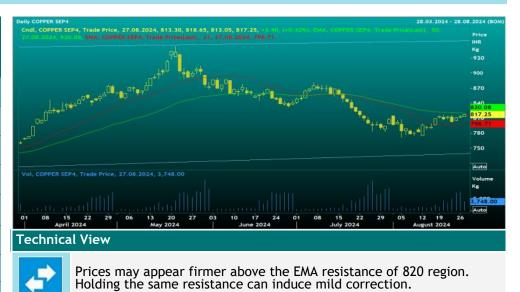


Prices expected to exhibit mild weakness in the current session. Weakness may extend if prices breach the trend line support at 172. Holding the same support can induce mild rebounds.

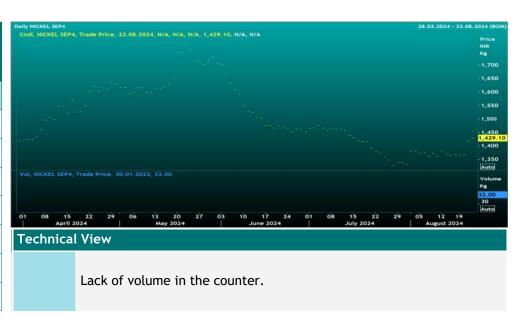


BASE METALS

Copper MCX Sep **Technical Levels R** 3 834 R 2 825 R 1 820 **Turnaround** 806 S 1 798 S 2 789 S 3 785



Nickel MCX Sep		
Technical Levels		
R 3	-	
R 2	-	
R 1	-	
Turnaround	-	
S 1	-	
S 2	-	
S 3	-	



Zinc MCX Sep				
Technical Levels				
R 3 277.60				
R 2 274.80				
R 1 272/273.30				
Turnaround 268				
S 1	267.30			
S 2 264.60				
S 3 262.20				





BASE METALS

Lead MCX Sep			
Technical Levels			
R 3 192.70			
R 2	191		
R 1 189.90			
Turnaround 189			
S 1 186.40			
S 2 184.90			
S 3	183.60		



Aluminium MCX

	Зер
٦	Fechnical Levels
R 3	240
R 2	238.80
R 1	236.60
Turnaround	234.20
S 1	230.40/228.60
S 2	227.20
S 3	225





Bullish Sentiments



Neutral/Sideways



Bearish Sentiments



Mild Bullish Sentiments



Mild Bearish Sentiments

S1/S2/S3 -Support level - Price points where buying pressure thought to be strong enough to counter selling pressure.

R1/R2/R3 -Resistance level - - Price points where selling pressure thought to be strong enough to counter buying pressure.



ECONOMIC CALENDAR

Time	Country	Importance	Data/Events	Actual	Forecast	Previous
	Monday, 26 Aug					
18:00	United States	Moderate	Durable Goods		5.0%	-6.7%
			Tuesday, 27 Aug			
07:00	China	High	Industrial profit YTD			3.5%
19:30	United States	High	Consumer Confidence		100.6	100.3
			Wednesday, 28 Aug			
20:00	United States	Very High	EIA Weekly Crude Stock			-4.649M
20:00	United States	Very High	EIA Weekly Distillate Stock			-3.312M
20:00	United States	Very High	EIA Weekly Gasoline Stock			-1.606M
			Thursday, 29 Aug			
18:00	United States	Very High	GDP Q2-2024 Second Estimate		2.8%	2.8%
18:00	United States	Moderate	Wholesale Inventories			0.2%
18:00	United States	High	Initial Jobless Claim		234k	232k
18:00	United States	High	Continuing Jobless Claim		1.870M	1.863M
20:00	United States	Very High	EIA-Natural Gas Chg Bcf			35B
	Friday, 30 Aug					
18:00	United States	High	Personal Income MM		0.2%	0.2%
18:00	United States	High	Consumption MM		0.5%	0.3%



GENERAL DISCLOSURES & DISCLAIMERS:

CERTIFICATION

I, Manu Jacob., an employee of Geojit Financial Services Limited, a public listed Company with Corporate Identification Number (CIN): L67120KL1994PLC008403 and SEBI Registration Number – Research Entity: INH200000345, having its registered office at 11th Floor, 34/659 – P, Civil Line Road, Padivattom, Kochi - 682024, Kerala, India (hereinafter referred to as "GFSL") and author of this report, hereby certify that all the views expressed in this research report (report) reflect my personal views about any or all of the subject issuer or securities/ commodities.

COMPANY OVERVIEW

Geojit Financial Services Limited, a public listed company, with Corporate Identification Number (CIN): L67120KL1994PLC008403 and SEBI Registration Number – Research Entity: INH200000345, having its registered office at 11th Floor, 34/659 – P, Civil Line Road, Padivattom, Kochi, Kerala, India, 682024 is engaged in the services of retail broking, depository services, portfolio management and marketing investment products including mutual funds, insurance, etc. Geojit Financial Services Limited as a SEBI registered Research Entity, prepares and shares research data and reports periodically with clients, investors, stake holders and public in compliance with Securities and Exchange Board of India Act, 1992, Securities and Exchange Board of India (Research Analysts) Regulations, 2014 and/or any other applicable directives, instructions or guidelines issued by the Regulators from time to time.

DISCLAIMER

This report has been prepared by GFSL and the report & its contents are the exclusive property of GFSL and the recipient cannot tamper with the report or its contents in any manner and the said report, shall in no case, be further distributed to any third party for commercial use, with or without consideration.

GFSL has taken steps to ensure that facts in this report are based on reliable information but cannot testify, nor make any representation or warranty, express or implied, to the accuracy, contents or data contained within this report. It is hereby confirmed that wherever GFSL has employed a rating system in this report, the rating system has been clearly defined including the time horizon and benchmarks on which the rating is based.

Descriptions of any Commodity or Commodities mentioned herein are not intended to be complete and this report is not and should not be construed as an offer or solicitation of an offer, to buy or sell any commodity or other financial instruments. GFSL has not taken any steps to ensure that the commodity/(ies) referred to in this report are suitable for any particular investor. This Report is not to be relied upon in substitution for the exercise of independent judgment. Opinions or estimates expressed are current opinions as of the original publication date appearing in this Report and the information, including the opinions and estimates contained herein, are subject to change without notice. GFSL is under no duty to update this report from time to time.

Registration granted by SEBI, membership of BASL (in case of IAs) and certification from NISM in no way guarantee performance of the intermediary or provide any assurance of returns to investors.

RISK DISCLOSURE

Geojit Financial Services Limited and/or its Affiliates and its officers, directors and employees including the analyst/authors shall not be in any way be responsible for any loss or damage that may arise to any person from any inadvertent error in the information contained in this report. Investors may lose his/her entire investment under certain market conditions so before acting on any advice or recommendation in these material, investors should consider whether it is suitable for their particular circumstances and, if necessary, seek professional advice. This report does not take into account the specific investment objectives, financial situation/circumstances and the particular needs of any specific person who may receive this document. The user assumes the entire risk of any use made of this information. Each recipient of this report should make such investigation as it deems necessary to arrive at an independent evaluation of an investment in the Commodity/ (ies) referred to in this report (including the merits and risks involved). The price, volume and income of the investments referred to in this report may fluctuate and investors may realize losses that may exceed their original capital.

The investments or services contained or referred to in this report may not be suitable for all equally and it is recommended that an independent investment advisor be consulted. In addition, nothing in this report constitutes investment, legal, accounting or tax advice or a representation that any investment or strategy is suitable or appropriate to individual circumstances or otherwise constitutes a personal recommendation of GFSL.





REGULATORY DISCLOSURES:

Geojit Financial Services Limited's subsidiaries consists of companies such as Geojit Technologies Private Limited (GTPL- Software Solutions provider), Geojit Credits Private Limited (GCPL- NBFC Services provider), Geojit Techloan Private Limited, Geojit IFSC Limited, Geojit Investments Limited and Qurum Business Group Geojit Securities LLC. The Associate Companies of Geojit Financial Services Limited include Barjeel Geojit Financial Services LLC, Aloula Geojit Capital Company and BBK Geojit Business Consultancy and Information KSC (C). In the context of the SEBI Regulations on Research Analysts (2014), Geojit Financial Services Limited affirms that we are a SEBI registered Research Entity and we issue research reports /research analysis etc that are prepared by our Research Analysts. We also affirm and undertake that no disciplinary action has been taken against us or our Analysts in connection with our business activities.

In compliance with the above mentioned SEBI Regulations, the following additional disclosures are also provided which may be considered by the reader before making an investment decision:

1. Disclosures regarding Ownership:

GFSL confirms that:

It/its associates have no financial interest or any other material conflict in relation to the subject Commodity futures covered herein.

Further, the Research Analyst confirms that:

He, his associates and his relatives have no financial interest in the subject Commodity futures covered herein, and they have no other material conflict in the subject Commodity at the time of publication of this report.

2. Disclosures regarding Compensation:

During the past 12 months, GFSL or its Associates have not received any compensation or other benefits from any entity/ third party in connection with the Commodity futures mentioned in this report.

3. Disclosure regarding the Research Analyst's connection with the Commodity futures:

It is affirmed that I, Manu Jacob, employed as Research Analyst by GFSL and engaged in the preparation of this report have no substantial ownership or financial interest over any Commodity futures mentioned in the report.

4. Disclosure regarding Market Making activity:

Neither GFSL nor its Research Analysts have engaged in market making activities for the subject Commodity futures. Copyright in this report vests exclusively with GFSL

In case you have any grievance, please contact the below mentioned:

Compliance Officer

Ms. Indu K.

Geojit Financial Services Limited,

34/659 P, Civil Lane Road, Padivattom, Kochi - 682 024

Tele: 0484 2901367 Fax: 0484 2979695

Email: indu_k@geojit.com

Grievance Officer

Mr Nitin K.

Geojit Financial Services Limited,

34/659 P, Civil Lane Road, Padivattom, Kochi – 682024

Tele: 0484-2901363

Email: grievances@geojit.com

STANDARD WARNING

Investment in securities market are subject to market risks. Read all the related documents carefully before investing.



