

Key Indices Update

Indices	Close	Change (%)
Nifty	23883.45	וע 1.07
Sensex	78675.18	ע 1.03
Midcap	55257.50	וע 1.07
Smallcap	17991.60	اد 1.28

Trend Strength Indicator

Nifty 50 Stocks above 200 EMA	NSE Advance / Decline
200 LIMA	Decime
31	674 /2117

Key Data

Data	Current	Previous
Dow Jones	43,907.4	44,285.4
U.S. Dollar Index	105.90	105.50
Brent Crude (USD/BBL)	72.05	71.86
US 10Y Bond Yield (%)	4.42	4.33
India 10Y Bond Yield (%)	6.83	6.83

Sectoral Data

Sector	Close	Change (%)
BANKNIFTY	51,157.80	ע 1.39
NIFTYAUTO	23,269.10	ע 1.94
NIFTYENERGY	37,705.65	וע 1.42
NIFTYFINSRV	25,519.35	ע 1.57
NIFTYFMCG	56,902.55	ע 1.63
NIFTYIT	42,609.55	0.05 7
NIFTYMEDIA	1,923.50	ע 0.60
NIFTYMETAL	9,078.50	ע 1.49
NIFTYPHARMA	22,151.60	لا 0.86
NIFTYREALTY	967.95	0.18 7

Flls F&O Data

Sector	Buy/Sell	Change in OI
Index Futures	-734.24	3.56%
Index Options	16931.26	10.81%
Stock Futures	-3534.61	0.47%
Stock Options	-538.04	5.32%

Fll & Dll Cash Segment (₹ in cr)

Category	Amount	MTD	YTD
FII	-3024.31	-25325	-230487
DII	1854.46	16147	154041

				NOVEMBER 13, 202 4
Fundamente	al			Refer Page 02
Stock for Inves	tment			
Stock Name	Sector	*CMP (₹)	^TP (₹)	Upside
UNITDSPR	Beverages	1,449	1,655	14.3%
			*CI	MP as on Nov. 12, 2024

Top News

- Tata Chemicals Limited has approved the proposal of capital investment of £60 million (~Rs. 655 crore) to build a 1,80,000 tons per annum pharmaceutical grade sodium bicarbonate plant.
- Varun Beverages Limited (VBL) has acquired 100% share capital of SBC Tanzania Limited and SBC Beverages Ghana Limited for INR 13,040 Million and INR 1,271 Million respectively.

Tec			
Iec	nn	ICO	
		100	

Refer Page 03-04

- + NIFTY remained under pressure, shedding over a percent, extending the ongoing correction phase.
- Most sectors, including auto, FMCG, and metal, faced losses in line with the benchmark indices.
- + Participants should adjust their positions accordingly and **prioritize selective stock picking.**
- + Stock of the day COROMANDEL.

Derivatives

Refer Page 05-06

- + We saw an **addition in OI** for both Nifty and Banknifty by **3.60%** and **15.20%**.
- + **Rise in IV** was seen in both the indices; Nifty at **13.3** and Banknifty at **15.30**.
- + FIIs remained **sellers in both** Index futures and stock futures worth INR **734cr** and INR **3534cr**.
- + Shorts formed in names like **DEEPAKNTR, MARICO, CROMPTON, & CIPLA.**
- + Long formations seen in RAMCOCEM, ONGC, AUBANK, ASTRAL & DALBHARAT.



Market Radiance Click : Read : Repeat

Fundamental

Top News

01 and SBC Beverages G VBL also plans to acq	ited (VBL) has acquired 100% share capital of SBC Tanzania Limited Shana Limited for INR 13,040 Million and INR 1,271 Million respectively. uire the remaining 39.93% of Lunarmech Technologies Private Limited aking it a wholly-owned subsidiary.
02 INŘ 28.85 crore in its will be used for tert sewage water instead	ers & Chemicals Ltd (GSFC) has approved an investment of up to subsidiary, Vadodara Jal Sanchay Private Limited (VJSPL). The funds tiary treatment of wastewater, enabling industrial use of treated d of fresh water. This is an in-principle approval, and further details will transaction takes place.
103 from Stable by ICRA.	mited (FCL) received an upgraded credit rating outlook to Positive This reflects strong demand for FCL's products, anticipated growth in ealthy profit margins. FCL's creditworthiness is expected to remain y recent fund-raising and robust cash generation. The upgrade ade in 2023
04 contract from NTPC L	cals Ltd. (BHEL) has emerged as the successful bidder for a major .td. The contract is for the establishment of the main plant package .na Stage-II supercritical thermal power plant.
05 (~Rs. 655 crore) to bicarbonate plant in	ted has approved the proposal of capital investment of £60 million build a 1,80,000 tons per annum pharmaceutical grade sodium Northwich, United Kingdom. This new plant will triple TCEL's production eutical grade sodium bicarbonate in UK.
Stock for Investment	United Spirits Ltd.
Stock Symbol UNITDSPR	 United Spirits is promoted by global leader Diageo PLC which is involved in manufacturing, sale and distribution of alcohol and has comprehensive portfolio of 80+ brands of spirits.
Sector Beverages	Its Q2FY25 consolidated revenue was Rs 2,843cr, up by 20.9% QoQ. EBITDA during the quarter increased by 10.7% QoQ to Rs 507cr while PAT was Rs 335cr increasing by 12% QoQ. Prestige & above reported volume growth of 22.3% QoQ while popular segment decreased by 10.8% QoQ.
*CMP (₹) 1,449	+ The company continues to maintain double digit growth guidance and going forward aims to improve its brand presence which shall drive consumers preference in the long run. It is experimenting with new product launches and expects that the
^Target Price (₹) 1,655	market share will increase.
Upside 14.3%	 We continue to remain positive on the growth prospects of the company as it aims to launch new products, focus on premiumization and adopt new marketing initiatives which will drive top-line & margin.
*CMP as on Nov. 12, 2024 ^Time horizon - upto 11 Months	 Financially, we expect its revenue/EBITDA/PAT to increase by 15.5%/24.4%/25.3% CAGR over FY24-26E and maintain Buy rating with a target price of Rs 1,655.





Technicals

Indications are pointing towards further fall. Align trades accordingly.

NIFTY	S1	S2	RI	R2
23883.45 🎽 257.85 (1.07%)	23650	23540	24000	24150



- + NIFTY remained under pressure, shedding over a percent, extending the ongoing correction phase.
- + Major Sectoral outlook: Most sectors, including auto, FMCG, and metal, faced losses in line with the benchmark indices.
- + Nifty previous swing low are around 23800,
- + Current signals suggest a **potential test** of the long-term moving average at the **200 DEMA level, around 23,540**
- + Participants should adjust their positions accordingly and **prioritize selective stock picking.**

BANKNIFTY	SI	S2	RI	R2
51157.80 🎽 718.95 (1.39%)	50800	50400	51600	52200



- + Banknifty **failed to sustain at higher levels**, and profit taking throughout the day was seen, closing negative around 1.4%.
- + Day closed below 100 EMA, which is not a good sign; **bias turned negative.**
- + Banknifty has formed a bulky bearish engulfing candle; follow-on selling could further extend to the 50,000 mark.
- + Exhibits weakness in the trend; a fresh **downside is more likely.**
- + Traders are recommended to **stay with negative bias below 51500** and continue selling on bounce below the same for 50000 as the first target.



Market Radiance

Technical

Stock of the day	Recom.	СМР (₹)	Range*	SL	Target
COROMANDEL	BUY	1730	1725-1735	1658	1890



Momentum Stocks Midcap	Name	Price	Price %
	KIOCL	390.00	8.80 7
	EPL	263.55	4.29 7
	LODHA	1235.80	4.07 7
	TRITURBINE	650.00	3.94 7
	JYOTHYLAB	439.90	ע 7.89

S
<u> </u>
Ð
_
·=
0
(D
<u> </u>
0
X
8
ш.
D
0
0

Bullish Charts

 $\mathbf{\nabla}$

Name	Price	Price %
JUBLFOOD	638.85	6.12 7
RAMCOCEM	907.10	4.21 7
LTTS	5270.25	3.11 7
UPL	527.90	2.48 7
IPCALAB	1561.00	1.94 7

Price %

6.12 7

4217

0.18 7

0.15 7

0.09 7

- + COROMANDEL is trading keeping up the positive bias.
- + Previously, stock has given **breakout over** its falling trend line and has managed to sustain the same.
- + Stock has been under a **clear uptrend**, trading above its important moving averages, **keeping up the positive bias**.
- + Recommendation: maintain buy on COROMANDEL for medium term above its 100 EMA.
- + Traders are also recommended to **accumulate the stock** in the mentioned range for new highs to achieve, which look more likely.

Name	Price	Price %	-
RAMCOCEM	907.10	4.21 7	Ranç Bi
FORTIS	639.00	2.41 7	ge B reak
GODREJIND	937.15	لا 4.40	ange Breakou Breakdown
GESHIP	1127.30	لا 4.53	n (out
JYOTHYLAB	439.90	لا 7.89	

Name	Price	Price %	Тор
BRITANNIA	5037.95	لا 7.30	σ
MOTHERSON	163.96	ב 6.21	F&O
МСХ	6094.90	لا 4.84	
HAL	4233.25	ע 4.74	Losers
BOSCHLTD	33390.00	لا 4.58	Ľ

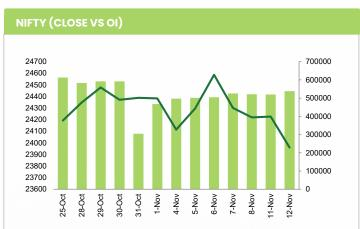
Name	Price	Price %	
GAIL	194.15	4.33 کا	Bearish
TATAPOWER	413.00	ע 4.29	
NAVINFLUOR	3316.20	4.19 ¥	Charts
BHEL	229.40	ע 11.1	rts
ABB	6942.00	ע 4.09	



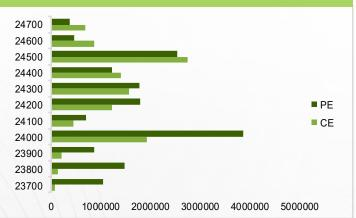
INDEX FUTURES CONTINUED TO DRIFT BELOW SUPPORT LEVELS. AVOID FRESH LONGS!

Nifty	
Nifty	23959.60
OI (In contracts)	538509
CHANGE IN OI (%)	3.60
PRICE CHANGE (%)	-1.10
IMPLICATION	SHORT BUILDUP

- Nifty futures closed below the VWAP of 24,065 with OI addition of 3.60%. Rise in IV was seen now at 13.3 and PCR – OI fall to 0.72.
- Index failed to sustain at higher levels, it ended on a negative note with significant addition in its OI. We saw outperformance from the CONSTRUCTION & IT named as LTTS, LTIM & LODHA wherein profit taking was seen from AUTOMOBILE, PSU BANK & CONSUMER GOOD. Going forward, we believe that index has strong resistance around 24450-24550; holding below that one should continue look for SELL ON RISE.



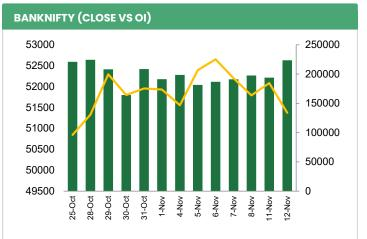
NIFTY OPTION CHAIN

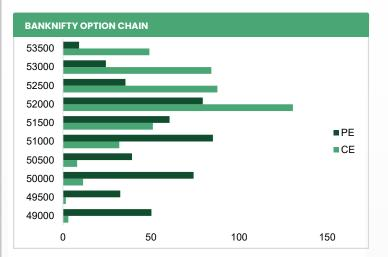


Banknifty

Banknifty	51373.85
OI (In lakhs)	223423
CHANGE IN OI (%)	15.20
PRICE CHANGE (%)	-1.40
IMPLICATION	SHORT BUILDUP

- Banknifty futures closed below the VWAP of 51666 with OI addition of 15.20%. Rise in IV was seen now at 15.30 and PCR – OI fall to 0.59.
- Banking Index witnessed pressure throughout the session and lost over 700 points. 15.20% OI addition was also seen in its futures. All majors ended in red wherein AUBANK & ICICIBANK ended green. Going ahead 51,000 would be the immediate support and only a decisive close below it would bring more downside. Avoid fresh longs and for existing longs hold with a stop at 51,000.





Religare Broking Ltd.

RELIGÂRE | BROKING

Derivatives

Long Buildup	Symbol	Price	Price %	OI	OI %
	RAMCOCEM	913.9	5.3	10227	13.7
	ONGC	257.2	0.3	60634	2.0
	AUBANK	580.85	0.7	22384	0.8
	ASTRAL	1746.2	1.8	12647	0.4
	DALBHARAT	1791.25	1.7	8216	0.4

dn	Symbol	Price	Price %	OI	OI %
	DEEPAKNTR	2553.8	-2.5	6801	20.4
short Buildup	BANKNIFTY	51373.85	-1.4	223423	15.2
ort	MARICO	597.75	-3.5	16776	9.7
She	CROMPTON	392	-0.1	15982	8.8
	CIPLA	1531.2	-1.8	41409	6.4

Symbol	Price	Price %	01	01 %
ADANIENT	2872.2	-1.5	68795	-0.1
ADANIPORTS	1329.5	-1.5	67781	-0.2
APOLLOHOSP	7030.8	-2.1	15876	1.9
ASIANPAINT	2477.9	-2.4	79349	4.9
AXISBANK	1160.2	-1.2	99109	2.5
BAJAJ-AUTO	9714.8	-2.1	34328	2.4
BAJFINANCE	6651.0	-2.2	79175	3.4
BAJAJFINSV	1698.1	-1.6	21257	1.0
BEL	291.1	-3.2	45770	-1.9
BPCL	310.5	-1.0	36534	-0.1
BHARTIARTL	1558.0	-0.6	100846	-1.7
BRITANNIA	5039.4	-7.5	29574	-0.5
CIPLA	1531.2	-1.8	41409	6.4
COALINDIA	415.7	-1.8	60017	-0.3
DRREDDY	1267.4	-1.6	15073	-1.7
EICHERMOT	4750.0	-1.0	22636	0.6
GRASIM	2525.9	-0.1	35909	1.8
HCLTECH	1874.6	0.3	35683	-2.2
HDFCBANK	1723.5	-2.6	286908	3.1
HDFCLIFE	700.8	-0.8	17367	0.7
HEROMOTOCO	4720.2	-0.8	35202	-0.9
HINDALCO	653.0	-0.7	38640	-0.2
HINDUNILVR	2465.1	-1.2	53241	2.2
ICICIBANK	1274.5	0.0	137589	7.5
ITC	473.3	-0.9	70459	-1.5

Stock Dynamics

- + **ONGC** has taken a reversal from its support of 250 after its fall with OI addition of 2%.
- + MARICO continued to drift lower with OI addition of 9.7%. The immediate support for the stock lies at 585.
- + **DEEPAKNTR** plunged sharply with OI addition of 20.4%. Avoid fresh longs as we may see further downside.
- + **ASTRAL** has taken a reversal from its support of 1735 with OI addition 0.4%.
- + MCX saw a trending session with OI addition 6.3%. Major support for the stock lies at 6060.
- + **CIPLA** broke below previous support of 1540 with OI addition of 6.4%.
- + **DALBHARAT** saw positive momentum after taking support from 1780 with OI addition of 0.4%.

Symbol	Price	Price %	OI	OI %
INDUSINDBK	1061.5	-0.3	90307	0.9
INFY	1870.5	0.4	113407	-1.2
JSWSTEEL	х	-2.0	37123	-0.3
KOTAKBANK	1723.9	-1.4	110437	2.4
LT	3595.8	-1.1	109320	-1.9
M&M	2899.7	-1.2	123957	-2.0
MARUTI	11182.2	-2.0	64205	1.6
NTPC	381.8	-3.2	77359	1.4
NESTLEIND	2255.9	-1.1	40597	0.8
ONGC	257.2	0.3	60634	2.0
POWERGRID	318.7	-2.2	55954	3.0
RELIANCE	1277.5	-0.1	341632	0.5
SBILIFE	1564.9	-0.5	26458	0.0
SHRIRAMFIN	2940.4	-2.4	54760	0.9
SBIN	829.5	-2.6	163628	2.8
SUNPHARMA	1802.2	0.0	48812	-0.7
TCS	4201.1	-0.1	79036	-2.1
TATACONSUM	968.6	-1.2	27118	1.2
TATAMOTORS	787.8	-2.5	182657	0.9
TATASTEEL	144.3	-0.7	51281	-0.5
TECHM	1693.3	-0.8	19031	-0.3
TITAN	3201.3	-0.3	61712	-2.2
TRENT	6532.2	0.6	41964	-4.5
ULTRACEMCO	10914.3	-0.8	51021	0.6
WIPRO	572.8	-0.5	28810	0.1

Nifty 50



Market Radiance Click : Read : Repeat

Research Team

Name	Email ID
Ajit Mishra	ajit.mishra@religare.com
Abhijeet Banerjee	abhijeet.banerjee@religare.com
Gaurav Sharma	gauravsharma2@religare.com
Ashwani Harit	ashwani.harit@religare.com
Divya Parmar	divya.parmar@religare.com
Vinay Kalani	vinay.kalani1@religare.com
Aniket Varshney	aniket.varshney@religare.com



Market Radiance

Disclaimer

Before you use this research report, please ensure to go through the disclosure inter-alia as required under Securities and Exchange Board of India (Research Regulations, 2014 and Research Disclaimer at the following link: https://www.religareonline.com/disclaimer Analysts)

Specific analyst(s) specific disclosure(s) inter-alia as required under Securities and Exchange Board of India (Research Analysts) Regulations, 2014 is/ are as under:

Statements on ownership and material conflicts of interest, compensation- Research Analyst (RA) [Please note that only in case of multiple RAs, if in the event answers differ inter-se between the RAs, then RA specific answer with respect to questions under F(a) to F(j) below, are given separately]:

S. No.	tatement		Answer	
		Yes	No	
	I/we or any of my/our relative has any financial interest in the subject company? [If answer is yes, nature of Interest is given below this table]		No	
	I/we or any of my/our relatives, have actual/beneficial ownership of one percent. or more securities of the subject company, at the end of the month immediately preceding the date of publication of the research report or date of the public appearance?		No	
	I/we or any of my/our relative, has any other material conflict of interest at the time of publication of the research report or at the time of public appearance?		No	
	I/we have received any compensation from the subject company in the past twelve months?		No	
	I/we have managed or co-managed public offering of securities for the subject company in the past twelve months?		No	
	I/we have received any compensation for brokerage services from the subject company in the past twelve months?		No	
	I/we have received any compensation for products or services other than brokerage services from the subject company in the past twelve months?		No	
	I/we have received any compensation or other benefits from the subject company or third party in connection with the re- search report?		No	
	I/we have served as an officer, director or employee of the subject company?		No	
	I/we have been engaged in market making activity for the subject company?		No	

[Please note that only in case of multiple RAs and if the answers differ inter-se between the RAs, then RA specific answer with respect to questions under F(a) to F(j) above, are given below]

SS. No.	Name(s) of RA.	Signatures of RA	Serial Question of question which the signing RA needs to make a separate declaration / answer	Yes	No

Copyright in this document vests exclusively with RBL. This information should not be reproduced or redistributed or passed on directly or indirectly in any form to any other person or published, copied, in whole or in part, for any purpose, without prior written permission from RBL. We do not guarantee the integrity of any emails or attached files and are not responsible for any changes made to them by any other person.

No representations are being made about the performance or activities unless accompanied by data regarding performance, disclosures of all the risk factors, etc. and disclaimer that "Such representations are not indicative of future results