

December 18, 2023

Daily Currency & Commodities Outlook

		Daily Rec	ommendati	ons		
Commodity/Index	Expiry	Action	Entry	Target	Stop Loss	Time Frame
Copper	December	Buy	722-722.5	730	718	Intraday
EURINR	December	Sell	90.68-90.70	90.30	90.90	Intraday

Research Analysts

Daily Snapshot



News and Developments

- Gold prices took a pause after rallying more than 1.5% last week amid recovery in the dollar index. But the decline in the US treasury yields and contraction in the manufacturing activities last month limited the downside in the bullions
- The dollar index bounced on Friday after comments from the Fed member Williams pushed back against the market's rate cut expectations. The CME Fedwatch tool indicates more than 62% probability of rate cut in March against previous reading 65%.
- The 10 year US treasury yields remained close to 3.9% and the 2 year US treasury yields inched towards 4.40%.
- NYMEX Crude oil futures erased its earlier gains and steadied near the \$72 mark after weaker manufacturing activity in Europe and US raised the doubts on demand outlook. Further, strong dollar and ample supplies from non OPEC nations also hurt the rally in oil to go beyond the \$73 mark. Meanwhile, fall in US oil rig counts to 623 last week supported the oil prices to rise towards \$72.
- Copper prices retreated from its weekly highs amid strong dollar and weaker manufacturing activities in Europe and US. Earlier prices hit its highest level in 2-months after China's industrial production numbers showed surprise growth last month. Higher copper import numbers in the second half of the year has increased the bets that the demand of the metal to improve.
- NYMEX natural gas gained more than 4% on Friday on forecast of higher demand next week as record amount of gas flow to LNG export plants.

Price Performance				
Commodity	LTP (₹)	Change	LTP (\$)	Change
Gold	62192	-0.42%	2019.62	-0.82%
Silver	74525	-0.73%	23.86	-1.36%
Copper	725.7	-0.21%	8549.00	-0.03%
Aluminium	202.9	1.20%	2247.50	1.70%
Zinc	223.2	0.65%	2532.00	1.56%
Lead	184.1	-0.11%	2081.50	0.60%
WTI Crude Oil	5952	-1.08%	71.43	-0.21%
US Nat Gas	210.4	7.02%	2.49	4.14%

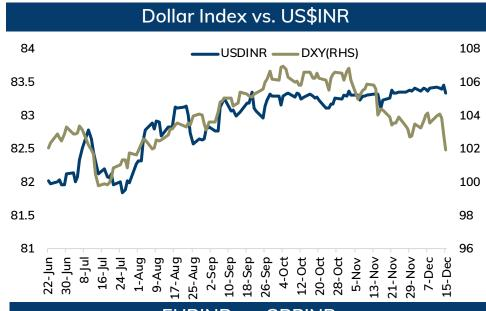
Domestic Currencies						
Futures	Close	% Change	Open Interest	Change in OI	Volume	Change in Vol
USDINR (27th Dec)	83.02	-0.39%	4148114	-906	3902720	2072494
EURINR (27th Dec)	91.04	-0.01%	145190	-11688	220320	-12609
GBPINR (27th Dec)	106.01	0.41%	225294	5543	254846	6209

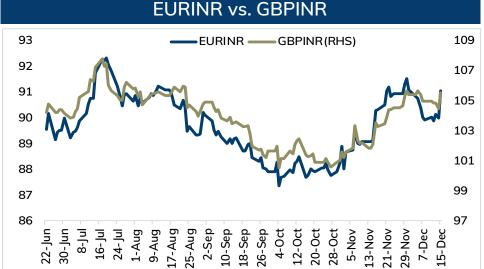
Domostic Curroncia

Daily Strategy Follow-up						
Commodity/Index	Expiry	Action	Entry	Target	Stoploss	Comment
Gold Mini	January	Buy	62100-62120	62550	61800	Exit in Loss
EURINR	December	Buy	91.38-91.40	91.80	91.20	Stoploss Triggered

Currency Outlook







Rupee Outlook

- Rupee appreciated on Friday posting its biggest single day gain in more than 8 months amid weakness in dollar and upbeat economic data from India. India's merchandise trade deficit narrowed in November to \$20.58 billion from \$31.46 billion in October. Additionally, rise in risk appetite in the domestic markets and FII inflows supported domestic pair
- Rupee is likely to depreciate today amid re-bounce in dollar and risk aversion in the Asian markets. Dollar recovered after Federal Reserve bank of New York President William's pushed back against market rate cut expectation's. Meanwhile, sharp fall in rupee may be prevented due to persistent FII inflows and as improved trade balance data augurs well for CAD. USDINR may find support near 82.90 level and rise back towards 83.20 levels

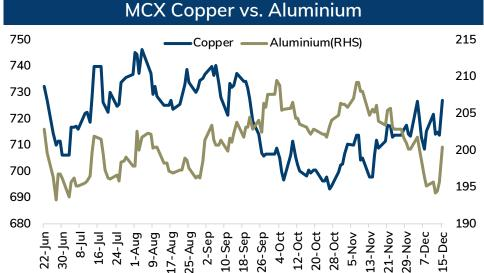
Euro and Pound Outlook

- Euro slipped by 0.89% on Friday amid strong dollar and weaker than expected economic data from Euro Zone. Activity in Manufacturing and Services sector contracted more than expected in December. For today, EURUSD is likely to edged lower towards 1.0850 levels as long as it stays below 1.0930 levels amid re-bounce in dollar and pessimistic global market sentiments. Further, sluggish economic data from euro zone will continue to hurt single currency. EURINR may slip towards 90.30 level as long as it trades below 90.90 levels
- Pound is likely to slip towards 1.2620 level amid firm dollar, risk aversion in the global market and weaker than expected manufacturing PMI data from Britain. Activity in Manufacturing sector contracted for consecutive 17th months. GBPINR is likely to move south towards 104.80 level as long as it stays below 105.50 levels

Metal's Outlook







Bullion Outlook

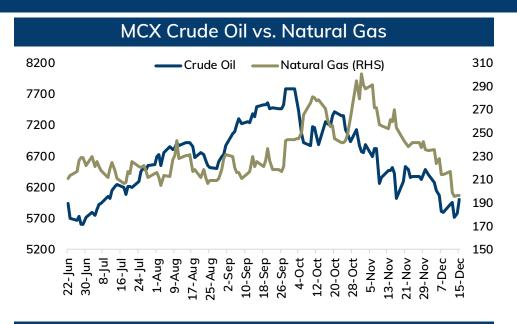
- Gold is expected to recover its losses and move towards \$2045, as long as it holds above \$2010. The decline in US treasury yields would support the bullions to regain its momentum. Further, expectation of weakness in the US housing market would weigh on the dollar and raise the odds of interest rate cuts. The CME fed-watch tool indicates more than 61% probability of rate cut in March 2024.
- MCX gold is expected to find support near the 10 day EMA at 61880 and rise again towards 62,600. Only close below 61880 would open the doors towards 61600.
- MCX silver is likely to follow the yellow metal and move towards 75,200, as long as it holds above 73,800.

Base Metal Outlook

- Copper prices are expected to move in a tight range after last week's rally. The supply disruption from major producing mines would support the metals to hold its gains. Meanwhile, weaker manufacturing activity in US and Europe would restrict any major upside in the metal. Furthermore, sluggish growth outlook in China's property market would hurt its upside momentum.
- MCX Copper December is expected to move inside the range of 721-731. Only a move outside of the range would bring more clarity in its direction.
- MCX Aluminium is expected to find support near 200 and move higher towards 205.

Energy Outlook





			L-11	ıCı	\mathbf{y}	U	uuc	JUK	

• Crude oil prices are expected to rise again towards the \$74 mark amid increasing concerns over disruption to the transportation of oil due to recent attacks on ships in the Red sea. Further, expectation of decline in Russian exports after it announced to cut the output by additional 50,000 bpd or more to support the oil prices. Moscow has suspended about two-thirds of loadings from ports due to a storm and scheduled maintenance on Friday.

Energy Outlook

- MCX Crude oil January is likely to find support near 5880 and move towards 6100 level. Only close above 6100, would open the doors towards 6250.
- MCX Natural gas December future is likely to rise towards 215, as long as it trades above the 204 mark.

Daily Commodity Pivot Levels							
Commodity	S2	S1	Pivot	R1	R2		
Gold	61739	61966	62281	62508	62823		
Silver	73700	74113	74698	75111	75696		
Copper	716.3	721.0	725.9	730.6	735.6		
Aluminium	198.1	200.5	202.6	205.0	207.1		
Zinc	221.3	222.2	223.0	223.9	224.7		
Lead	182.9	183.5	184.4	185.0	186.0		
Crude Oil	5767	5859	5932	6024	6097		
Nat Gas	193	202	207	215	220		

	Daily Currency Pivot Levels								
Futures	S2	S1	Pivot	R1	R2				
US\$INR (Dec)	82.72	82.87	83.11	83.26	83.50				
US\$INR (Jan)	82.82	82.97	83.20	83.35	83.58				
EURINR (Dec)	90.44	90.74	91.22	91.52	92.00				
EURINR (Jan)	90.65	90.94	91.41	91.69	92.16				
GBPINR (Dec)	105.50	105.75	106.07	106.32	106.64				
GBPINR (Jan)	105.65	105.89	106.19	106.42	106.72				
JPYINR (Dec)	58.40	58.53	58.73	58.87	59.06				
JPYINR (Jan)	58.81	58.94	59.12	59.25	59.44				

Key Parameters



	Major Currency	Pairs	
Currencies	Close	Pvs. Close	% Change
DXY	102.55	101.96	0.58%
US\$INR	83.00	83.33	-0.39%
EURUSD	1.0895	1.0993	-0.89%
EURINR	90.98	90.86	0.13%
GBPUSD	1.2681	1.2767	-0.67%
GBPINR	106.04	105.55	0.47%

	10 year government - (Global Bonds	Yields
Country	Close	Pvs. Close	Change
India	7.163	7.197	-0.034
US	3.911	3.921	-0.0098
Germany	2.016	2.119	-0.103
UK	3.687	3.789	-0.102
Japan	0.696	0.674	0.022

Į	JS Crude Stocks Cho	ange (Barrel	s)
Release Date	Time (IST)	Actual	Forecast
12/13/2023	9:00 PM	-4.3M	-1.9M
12/6/2023	9:00 PM	-4.6M	-1.3M
11/29/2023	9:00 PM	1.6M	-0.1M
11/22/2023	9:00 PM	8.7M	0.9M
11/15/2023	9:00 PM	3.6M	2.5M
11/1/2023	8:00 PM	0.8M	1.5M
10/25/2023	8:00 PM	1.4M	-0.5M

	LME Warehouse St	ocks (Tonnes	5)
Commodity	Current Stock	Change in Stock	% Change
Copper	175550	-2525	-1.42%
Aluminium	444625	-2950	-0.66%
Zinc	208475	-1575	-0.75%
Lead	128150	-500	-0.39%
Nickel	49176	222	0.45%

Economic Calendar



Date & Time (IST)	Country	Data & Events	Actual	Expected	Previous	Impact
Monday, December 18, 2023						
2:30 PM	Europe	German ifo Business Climate	-	87.6	87.3	Medium
Tuesday, December 19, 2023						
Tentative	Japan	BOJ Policy Rate	-	-0.10%	-0.10%	High
7:00 PM	US	Building Permits	-	1.46M	1.49M	Medium
7:00 PM	US	Housing Starts	-	1.36M	1.37M	Medium
Wednesday, December 20, 2023						
6:45 AM	China	1-y Loan Prime Rate	-	3.45%	3.45%	Medium
6:45 AM	China	5-y Loan Prime Rate	-	4.20%	4.20%	Medium
12:30 PM	UK	CPI y/y	-	4.30%	4.60%	High
8:30 PM	US	CB Consumer Confidence	-	104.1	102	High
8:30 PM	US	Existing Home Sales	-	3.77M	3.79M	Medium
9:00 PM	US	Crude Oil Inventories	-	-	-4.3M	High
Thursday, December 21, 2023						
7:00 PM	US	Final GDP q/q	-	5.20%	5.20%	High
7:00 PM	US	Unemployment Claims	-	215K	202K	High
7:00 PM	US	Final GDP Price Index q/q	-	3.60%	3.60%	High
7:00 PM	US	Philly Fed Manufacturing Index	-	-3.2	-5.9	High
9:00 PM	US	Natural Gas Storage	-	-	-55B	High
Friday, December 22, 2023						High
12:30 PM	UK	Retail Sales m/m	-	0.50%	-0.30%	High
7:00 PM	US	Core PCE Price Index m/m	-	0.2%	0.2%	High
7:00 PM	US	Durable Goods Orders m/m	-	2.70%	-5.40%	Medium
7:00 PM	US	Personal Spending m/m	-	0.30%	0.20%	Medium
8:30 PM	US	Revised UoM Consumer Sentiment	-	69.5	69.4	High
8:30 PM	US	New Home Sales	-	687K	679K	Medium





Pankaj Pandey Head – Research pankaj.pandey@icicisecurities.com

ICICI Direct Research Desk,

ICICI Securities Limited,

Third Floor, Brillanto House,

Road No 13, MIDC,

Andheri (East)

Mumbai – 400 093

research@icicidirect.com

Disclaimer



I/We, , Raj Deepak Singh BE, MBA (Finance), Saif Mukadam BSc, MMS (Finance), Anup Sahu BSc, MBA (Finance) Research Analysts, authors and the names subscribed to this report, hereby certify that all of the views expressed in this research report accurately reflect our views about the subject issuer(s) or securities. We also certify that no part of our compensation was, is, or will be directly or indirectly related to the specific recommendation(s) or view(s) in this report. It is also confirmed that above mentioned Analysts of this report have not received any compensation from the companies mentioned in the report.

Terms & conditions and other disclosures:

ICICI Securities Limited (ICICI Securities) is a full-service, integrated investment banking and is, inter alia, engaged in the business of stock brokering and distribution of financial products.

ICICI Securities is Sebi registered stock broker, merchant banker, investment adviser, portfolio manager and Research Analyst. ICICI Securities is registered with Insurance Regulatory Development Authority of India Limited (IRDAI) as a composite corporate agent and with PFRDA as a Point of Presence. ICICI Securities Limited Research Analyst SEBI Registration Number – INH000000990. ICICI Securities Limited SEBI Registration is INZ00018361 for stock broker. Registered Office Address: ICICI Venture House, Appasaheb Marathe Marg, Prabhadevi, Mumbai – 400 025. CIN: L67120MH1995PLC086241, Tel: (91 22) 6807 7100. ICICI Securities is a subsidiary of ICICI Bank which is India's largest private sector bank and has its various subsidiaries engaged in businesses of housing finance, asset management, life insurance, general insurance, enteral insurance, agent and insurance agent a

Investments in securities market are subject to market risks. Read all the related documents carefully before investing.

Registration granted by Sebi and certification from NISM in no way guarantee performance of the intermediary or provide any assurance of returns to investors. None of the research recommendations promise or guarantee any assured, minimum or risk-free return to the investors.

Name of the Compliance officer (Research Analyst): Mr. Atul Agrawal
Contact number: 022-40701000 E-mail Address: complianceofficer@icicisecurities.com

For any queries or grievances: Mr. Prabodh Avadhoot Email address: headservicequality@icicidirect.com Contact Number: 18601231122

ICICI Securities is one of the leading merchant bankers/ underwriters of securities and participate in virtually all securities trading markets in India. We and our associates might have investment banking and other business relationship with a significant percentage of companies covered by our Investment Research Department. ICICI Securities and its analysts, persons reporting to analysts and their relatives are generally prohibited from maintaining a financial interest in the securities or derivatives of any companies that the analysts cover.

Recommendation in reports based on technical and derivative analysis centre on studying charts of a stock's price movement, outstanding positions, trading volume etc as opposed to focusing on a company's fundamentals and, as such, may not match with the recommendation in fundamental reports. Investors may visit icicidirect.com to view the Fundamental and Technical Research Reports.

Our proprietary trading and investment businesses may make investment decisions that are inconsistent with the recommendations expressed herein.

The information and opinions in this report have been prepared by ICICI Securities and are subject to change without any notice. The report and information contained herein is strictly confidential and meant solely for the selected recipient and may not be altered in any way, transmitted to, copied or distributed, in part or in whole, to any other person or to the media or reproduced in any form, without prior written consent of ICICI Securities. While we would endeavour to update the information herein on a reasonable basis, ICICI Securities is under no obligation to update or keep the information current. Also, there may be regulatory, compliance or other reasons that may prevent ICICI Securities from doing so. Non-rated securities indicate that rating on a particular security has been suspended temporarily and such suspension is in compliance with applicable regulations and/or ICICI Securities policies, in circumstances where ICICI Securities might be acting in an advisory capacity to this company, or in certain other circumstances.

This report is based on information obtained from public sources and sources believed to be reliable, but no independent verification has been made nor is its accuracy or completeness guaranteed. This report and information herein is solely for informational purpose and shall not be used or considered as an offer document or solicitation of offer to buy or sell or subscribe for securities or other financial instruments. Though disseminated to all the customers simultaneously, not all customers may receive this report as a seme time. ICICI Securities will not treat recipients as customers by virtue of their receiving this report. Nothing in this report constitutes investment, legal, accounting and tax advice or a representation that any investments or strategy is suitable or propriate to your specific circumstances. The securities discussed and opinions expressed in this report may not be suitable for all investors, who must make their own investment deicisions, based on their own investment objectives, financial positions and needs of specific recipient. This may not be taken in substitution for the exercise of independent judgment by any recipient. The recipient should independently evaluate the investment risks. The value and return on investment may vary because of changes in interest rates, foreign exchange rates or any other reason. ICICI Securities accepts no liabilities whatsoever for any loss or damage of any kind arising out of the use of this report. Past performance is not necessarily a guide to future performance. Investors are advised to see Risk Disclosure Document to understand the risks associated before investing in the securities markets. Actual results may differ materially from those set forth in projections. Forward-looking statements are not predictions and may be subject to change without notice.

ICICI Securities or its associates might have managed or co-managed public offering of securities for the subject company or might have been mandated by the subject company for any other assignment in the past twelve months.

ICICI Securities or its associates might have received any compensation from the companies mentioned in the report during the period preceding twelve months from the date of this report for services in respect of managing or co-managing public offerings, corporate finance, investment banking or merchant banking, brokerage services or other advisory service in a merger or specific transaction.

ICICI Securities or its associates might have received any compensation for products or services other than investment banking or merchant banking or brokerage services from the companies mentioned in the report in the past twelve months.

ICICI Securities encourages independence in research report preparation and strives to minimize conflict in preparation of research report. ICICI Securities or its analysts did not receive any compensation or other benefits from the companies mentioned in the report or third party in connection with preparation of the research report. Accordingly, neither ICICI Securities nor Research Analysts and their relatives have any material conflict of interest at the time of publication of this report.

Compensation of our Research Analysts is not based on any specific merchant banking, investment banking or brokerage service transactions.

ICICI Securities or its subsidiaries collectively or Research Analysts or their relatives do not own 1% or more of the equity securities of the Company mentioned in the report as of the last day of the month preceding the publication of the research report.

Disclaimer



Since associates of ICICI Securities and ICICI Securities as an entity are engaged in various financial service businesses, they might have financial interests or actual/ beneficial ownership of one percent or more or other material conflict of interest in various companies including the subject company/companies mentioned in this report.

ICICI Securities may have issued other reports that are inconsistent with and reach different conclusion from the information presented in this report.

Neither the Research Analysts nor ICICI Securities have been engaged in market making activity for the companies mentioned in the report.

We submit that no material disciplinary action has been taken on ICICI Securities by any Regulatory Authority impacting Equity Research Analysis activities.

This report is not directed or intended for distribution to, or use by, any person or entity who is a citizen or resident of or located in any locality, state, country or other jurisdiction, where such distribution, publication, availability or use would be contrary to law, regulation or which would subject ICICI Securities and affiliates to any registration or licensing requirement within such jurisdiction. The securities described herein may or may not be eligible for sale in all jurisdictions or to certain category of investors. Persons in whose possession this document may come are required to inform themselves of and to observe such restriction.