

Market Radiance Click : Read : Repeat

Key Indices Update

Indices	Close	Change (%)
Nifty	22378.40	0.18 7
Sensex	73806.15	0.08 7
Midcap	49153.05	0.74 7
Smallcap	16170.15	0.69 7

Trend Strength Indicator

Nifty 50 Stocks above 200 EMA	NSE Advance / Decline
200 EMA	Decline
40	1671 <mark>/614</mark>

Key Data

Data	Current	Previous
Dow Jones	-	39,087.4
U.S. Dollar Index	-	103.86
Brent Crude (USD/BBL)	-	83.55
US 10Y Bond Yield (%)	-	4.18
India 10Y Bond Yield (%)	-	7.06

Sectoral Data

Sector	Close	Change (%)
Banking	47297.50	0.02 7
Auto	20941.95	0.34 7
Energy	39753.55	0.12 7
Finservice	22646.40	0.10 7
FMCG	54466.10	0.44 7
IT	37605.80	0.24 7
Media	2055.25	1.75 7
Metal	8337.80	1.58 7
Pharma	18905.55	0.44 7
Realty	925.95	0.96 7

Flls F&O Data

Sector	Buy/Sell	Change in OI
Index Futures	197.24	0.51%
Index Options	1312.71	3.86%
Stock Futures	-329.45	0.03%
Stock Options	-9.01	3.08%

Fll & Dll Cash Segment (₹ in cr)

Category	Amount	MTD	YTD
FII	-82	47	-52412
DII	-45	3770	57080

				MAR 04, 2024
Fundamental		Re	fer Page 02	
Stock for Investment				
Stock Name	Sector	*CMP (₹)	^TP (₹)	Upside
ITC	FMCG	412	535	29.8%
^Time horizon - 9-12 Months			*CM	P as on Mar 02, 2024

Top News

- JSW Steel informed that a MoU between the Ministry of Industry and Made in Italy to commence & relaunch the Steelworks site of Piombino in Italy.
- + H.G. Infra Engineering informed that the company has received the letter of acceptance from South Central Railway for doubling the track.

Technical

Refer Page 03-04

- + Nifty opened on a positive note and remained range bound ending the special session marginally higher.
- + Almost all sector closed in green. Wherein Metal, Media and Realty remained top gainers.
- Going ahead, we are expecting the upward momentum to extend further towards 22800 and traders should continue with "Buy on Dips" approach provided its holds 21900 mark.
- + Stock of the Day ICICIPRULI.

Derivatives

Refer Page 05-06

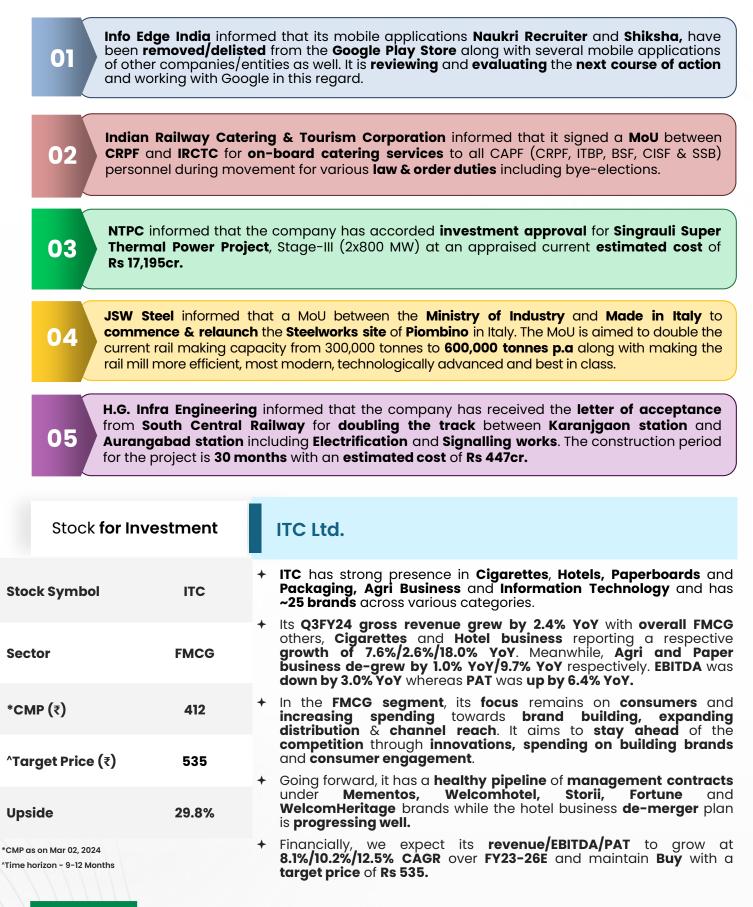
- A subdued activity from all the participants and neither did OI in Nifty & Banknifty futures change much.
- Nifty 22,400 PE added noticeable OI with other strikes also seeing some; PCR-OI at 1.32.
- + Longs formed in SAIL, HAVELLS, NATIONALUM, AUROPHARMA & IEX.
- Though not significant, Short covering seen in ZEEL, TATACHEM, TVSMOTOR, ONGC & IDEA.



Market Radiance

Fundamental

Top News





Market Radiance Click : Read : Repeat

Technicals

Maintain "Buy on Dips" approach. Stay selective.

NIFTY	SI	S2	RI	R2
22378.40 7 39.65 (0.18%)	22200	22100	22500	22600



- Nifty opened on a positive note and remained range bound ending the special session marginally higher.
- + Almost **all sector closed in green**. Wherein **Metal, Media and Realty** remained top gainers.
- Going ahead, we are expecting the upward momentum to extend further towards 22800 and traders should continue with "Buy on Dips" approach provided its holds 21900 mark.
- + Traders should **remain stock specific** and prefers **large caps stocks** and which are showing **high relative strength**.

BANKNIFTY	S1	S2	RI	R2
47297.50 7 10.60 (0.02%)	46900	46700	47500	47900



- Banking index opened on a positive note but remained lackluster throughout and closed the special session almost unchanged.
- + PSU banks closed on the positive note while the private banks witnessed minor profit taking.
- + It rebounded strongly from the 100 EMA and reclaimed its short term moving average ribbon.
- + Going ahead we expect the **upmove to extend further** and banking index to **inch higher towards 47800 zone**.



Market Radiance

Technicals

Stock of the day	Recom.	СМР (₹)	Range*	SL	Target
ICICIPRULI	BUY	538.00	537-540	524	565



- + ICICIPRULI has been in corrective phase from past more than 7 months but now it showing some sign of trend reversal.
- + It has registered a **breakout from the** descending channel with noticeable volumes.
- + Stock has **reclaimed above its long term moving average** i.e. 200 DEMA compliments bullish bias on price.
- + We thus recommend creating fresh longs in the mentioned range.

(0	Name	Price	Price %
SUVENPHAR	720.40	5.00 7	
n St ap	NLCINDIA	231.60	4.87 7
Momentum Midca	FINCABLES	959.00	4.83 7
ome	TRITURBINE	514.15	4.62 7
ž	MAXHEALTH	770.35	4.56 7

Name	Price	Price %	-
IEX	151.55	4.99 7	Rang
SAIL	137.65	3.50 7	ge B reak
NATIONALUM	165.80	3.11 7	Range Breakout, Breakdown
VOLTAS	1109.85	2.26 7	/n ut/
GLENMARK	924.00	0.40 7	

Price 5185.00 1699.05	Price % لا 1.88 لا 0.82
1699.05	ע 0.82
1960.10	ע 0.65
1550.55	ע 0.56
2742.20	ע 0.55
	1550.55

Name		Price	Price %	_
BHARAT	FORG	1179.65	ע 0.39	Bearish
COROM	ANDEL	1082.50	ע 0.46	
DELTACO	ORP	138.30	ע 0.22	Charts
LAURUSI	ABS	408.90	ע 0.22	rts
METROP	OLIS	1699.05	ע 0.82	

A domot	MUNICIPAL	•
	R	

Bullish Charts

S S	Name	Price	Price %
Gainers	IEX	151.55	4.99 7
	AUROPHARMA	1076.95	4.92 7
F&O	HAVELLS	1576.45	4.01 7
വ	TATASTEEL	155.25	3.53 7
Top	SAIL	137.65	3.50 7

Name	Price	Price %
AUROPHARMA	1076.95	4.92 7
CROMPTON	301.10	1.81 7
DLF	922.95	1.43 7
NATIONALUM	165.80	3.11 7
TATAMOTORS	988.35	1.12 7

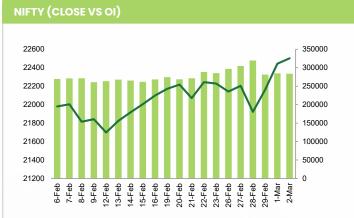


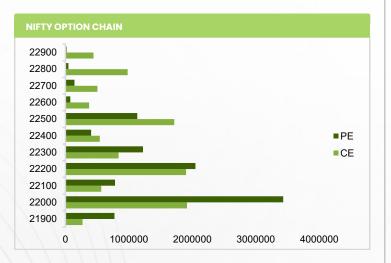
Derivatives

No major change in Data as Participation was missing. Stay with the Trend !!

Nifty	
Nifty	22502.00
OI (In contracts)	283845
CHANGE IN OI (%)	-0.30
PRICE CHANGE (%)	0.30
IMPLICATION	SHORT COVERING

- Nifty futures closed above VWAP of 22,483 with no change in OI. 22,400 PE added meaningful OI.
- Index did not do much on special trading day and ended with marginal gains. No major change in OI was seen. Almost all sectors closed in green. With some shift in bias by stronger hands and heavyweights contributing, we believe the Index would continue finding support at lower levels. It's Prudent to Continue Look for BUYING THE DIPS with a stop at 21,900.

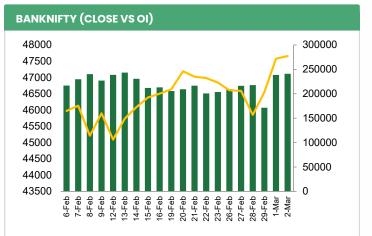


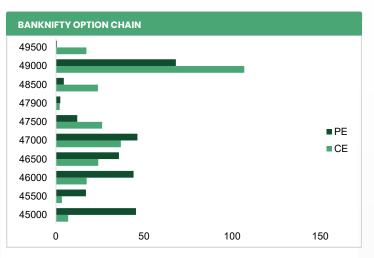


Banknifty

Banknifty	47659.80
OI (In lakhs)	240802
CHANGE IN OI (%)	1.00
PRICE CHANGE (%)	0.20
IMPLICATION	LONG BUILDUP

- Banknifty futures closed above VWAP of 47,613 with marginal OI addition. No major change was visible in Options data.
- + In line with the benchmark, Banking Index also remained subdued and ended on a flattish note. No change in OI was seen. A mixed participation from the majors where all ended on a flattish note. Going forward, we continue to believe that the Index has the potential to test ATH in the near term. It's Prudent to Stick with the Trend keeping 46,200 as a Stop.







Derivatives

	Symbol	Price	Price %	OI	OI %
dn	HAVELLS	1577.5	3.3	10694	6.3
Buildup	NATIONALUM	167.1	3.2	10272	5.9
g Bı	SAIL	138.75	3.5	15748	5.0
Long	IEX	152.7	5.0	16496	4.5
	AUROPHARMA	1082.05	5.0	18265	1.9

	Symbol	Price	Price %	OI	OI %
d d	NAUKRI	5207.85	-1.9	7178	2.2
Short Buildup	MRF	145706.85	-0.2	8038	1.2
LT B	HDFCAMC	3761.8	-0.3	10334	0.6
Sho	ZYDUSLIFE	928.3	-0.3	7264	0.5
	POLYCAB	4827.6	-0.1	20569	0.4

Symbol	Price	Price %	OI	OI %
ADANIENT	3358.2	0.4	52109	0.0
ADANIPORTS	1348.0	1.2	46296	0.1
APOLLOHOSP	6168.2	0.7	20123	-0.4
ASIANPAINT	2859.1	0.5	40921	0.3
AXISBANK	1103.6	-0.2	81099	0.1
BAJAJ-AUTO	8085.4	0.0	16815	-0.1
BAJAJFINSV	1622.6	-0.1	19148	0.1
BAJFINANCE	6631.2	0.2	76225	0.1
BHARTIARTL	1135.9	0.0	39094	0.0
BPCL	624.4	0.2	17653	0.0
BRITANNIA	4952.2	0.0	12526	0.0
CIPLA	1483.5	0.7	14784	0.1
COALINDIA	451.8	0.5	30701	-0.1
DIVISLAB	3520.9	0.7	20151	-0.1
DRREDDY	6268.5	0.9	17394	-0.1
EICHERMOT	3875.7	0.1	22582	0.1
GRASIM	2260.1	-0.2	16208	-0.1
HCLTECH	1654.8	0.2	19511	0.0
HDFCBANK	1439.5	0.0	424426	0.1
HDFCLIFE	595.1	0.2	29593	0.0
HEROMOTOCO	4586.0	1.2	13954	-0.2
HINDALCO	526.7	1.0	32512	0.4
HINDUNILVR	2429.2	0.3	40256	0.1
ICICIBANK	1090.9	0.1	116033	0.1
INDUSINDBK	1537.3	0.2	55337	0.2

Stock Dynamics

- + HAVELLS witnessed meaningful positive price movement with plentiful OI addition. Hold longs with a stop at 1550.
- + **NATIONALUM** continued to inch higher along with 5.9% of OI. Continue holding longs with a stop at 387.
- + **SAIL** extended its up move for 2nd consecutive day with 5% OI addition. Keep riding the trend in the stock.
- + IEX continued its upward momentum with 4.5% OI addition. Continue holding longs with a stop at 147.
- AUROPHARMA witnessed a consolidation breakout along with 2% OI addition. Can go long at current levels with a stop at 1035.
- NAUKRI traded volatile along with 2.2% addition in Ol. Next support for the stock lies at 5065.
- MRF continued drifting lower with 1.2% addition in OI. Wait for stock to stabilize.

Symbol	Price	Price %	ОІ	01 %
INFY	1665.0	0.2	66783	0.4
ITC	451.8	0.6	68210	0.3
JSWSTEEL	844.1	1.4	23785	0.7
KOTAKBANK	1846.5	-0.2	100013	0.0
LT	3397.2	0.7	52259	0.3
LTIM	5726.9	0.3	17455	0.2
M&M	1675.6	-0.3	35869	-0.3
MARUTI	10655.9	-0.3	50677	-0.3
NESTLEIND	24935.7	-0.3	12829	0.1
NTPC	286.4	-0.2	29271	0.1
ONGC	196.9	0.7	25680	-0.8
POWERGRID	229.8	-0.1	15630	0.1
RELIANCE	2465.1	0.0	155233	0.3
SBILIFE	1470.1	0.4	9065	-0.1
SBIN	616.8	0.6	67143	0.6
SUNPHARMA	1239.6	-0.1	22514	-0.1
TATACONSUM	952.7	0.7	11737	-0.4
TATAMOTORS	718.8	1.1	44656	0.3
TATASTEEL	130.0	3.6	37027	1.4
TCS	3644.5	0.3	74086	0.1
TECHM	1232.2	0.3	23213	0.4
TITAN	3645.2	-0.1	28773	-0.4
ULTRACEMCO	9422.7	-0.1	19753	0.1
UPL	587.1	0.3	27944	0.0
WIPRO	425.0	0.8	33897	0.1





Research Team

Name	Email ID
Siddarth Bhamre	siddarth.bhamre@religare.com
Ajit Mishra	ajit.mishra@religare.com
Nirvi Ashar	nirvi.ashar@religare.com
Gaurav Arora	gaurav.arora3@religare.com
Akshay Tiwari	akshay.tiwari@religare.com
Abhijeet Banerjee	abhijeet.banerjee@religare.com
Gaurav Sharma	gauravsharma2@religare.com
Rohan Shah	rohan.shah@religare.com
Riddhika Mirajkar	riddhika.mirajkar@religare.com
Ashwani Harit	ashwani.harit@religare.com



Market Radiance Click : Read : Repeat

Disclaimer

Before you use this research report, please ensure to go through the disclosure inter-alia as required under Securities and Exchange Board of India (Research Analysts) Regulations, 2014 and Research Disclaimer at the following link: <u>https://www.religareonline.com/disclaimer</u>

Specific analyst(s) specific disclosure(s) inter-alia as required under Securities and Exchange Board of India (Research Analysts) Regulations, 2014 is/ are as under:

Statements on ownership and material conflicts of interest, compensation- Research Analyst (RA) [Please note that only in case of multiple RAs, if in the event answers differ inter-se between the RAs, then RA specific answer with respect to questions under F(a) to F(j) below, are given separately]:

S. No.	Statement	Answer	
		Yes	No
	I/we or any of my/our relative has any financial interest in the subject company? [If answer is yes, nature of Interest is given below this table]		No
	I/we or any of my/our relatives, have actual/beneficial ownership of one percent. or more securities of the subject company, at the end of the month immediately preceding the date of publication of the research report or date of the public appearance?		No
	I/we or any of my/our relative, has any other material conflict of interest at the time of publication of the research report or at the time of public appearance?		No
	I/we have received any compensation from the subject company in the past twelve months?		No
	I/we have managed or co-managed public offering of securities for the subject company in the past twelve months?		No
	I/we have received any compensation for brokerage services from the subject company in the past twelve months?		No
	I/we have received any compensation for products or services other than brokerage services from the subject company in the past twelve months?		No
	I/we have received any compensation or other benefits from the subject company or third party in connection with the research report?		No
	I/we have served as an officer, director or employee of the subject company?		No
	I/we have been engaged in market making activity for the subject company?		No

Nature of Interest if answer to F(a) above is Yes:

[Please note that only in case of multiple RAs and if the answers differ inter-se between the RAs, then RA specific answer with respect to questions under F(a) to F(j) above, are given below]

SS. No.	Name(s) of RA.	Signatures of RA	Serial Question of question which the signing RA needs to make a separate declaration / answer	Yes	No

Copyright in this document vests exclusively with RBL. This information should not be reproduced or redistributed or passed on directly or indirectly in any form to any other person or published, copied, in whole or in part, for any purpose, without prior written permission from RBL. We do not guarantee the integrity of any emails or attached files and are not responsible for any changes made to them by any other person.

No representations are being made about the performance or activities unless accompanied by data regarding performance, disclosures of all the risk factors, etc. and disclaimer that "Such representations are not indicative of future results