### Momentum Picks



New recomm	endations						
Date	Scrip	I-Direct Code	Action	Initiation Range	Target	Stoploss	Duration
16-Sep-24	Nifty (Current Month Future)	NIFTY	Buy	25330-25362	25396/25448.0	25294.00	Intraday
16-Sep-24	Bandhan Bank	BANBAN	Buy	206.50-207.50	209.8	204.80	Intraday
16-Sep-24	DLF	DLF	Buy	863-864	872	859.70	Intraday
13-Sep-24	Apollo Tyre	APOTYR	Buy	518-526	565	495.00	14 Days

Intraday Index recommendations are for current month futures. Remaining all recommendations are in cash segment

Open recommendations										
Date	Scrip	I-Direct Code	Action	Initiation Range	Target	Stoploss	Duration			
10-Sep-24	Tata Consumer	TATGLO	Buy	1195-1210	1295	1140.00	30 Days			
28-Aug-24	L&T Technology services	LTTEC	Buy	5600-5680	6150	5345.00	30 Days			

**Gladiator Stocks** 

Scrip Name Action
IndusInd Bank Buy
Kajaria Ceramic Buy
Infosys Buy
Duration: 3 Months

Click here to know more...

September 16, 2024

Open
Recommendations
For Instant stock ideas:
SUBSCRIBE to mobile notification
on ICICIdirect Mobile app...

#### **Research Analysts**

# Research

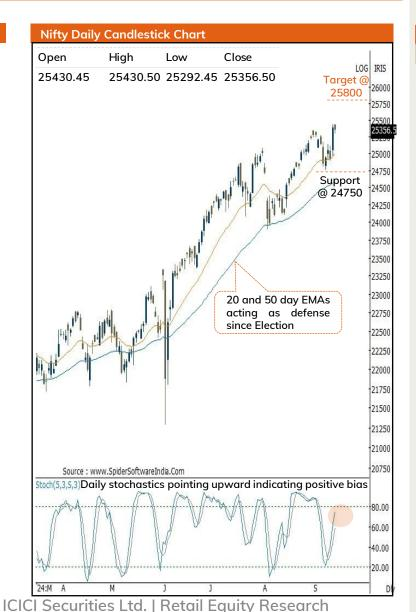
#### **Technical Outlook**

#### Week that was..

The Nifty reclaimed new highs as rate cut hopes and benign inflation expectations helped by good monsoon and lower brent prices boosted on sentiments. Strong FII inflows augmented robust domestic liquidity situation, that helped Nifty to gain 2% (25356) for the week, ahead of US Fed meeting next week. Nifty Mid cap and Small cap indices gained 2.8% and 1.2% respectively

#### **Technical Outlook:**

- The Nifty formed a strong bull candle on weekly time frame as it completely reversed past week's losses, in faster time, indicating continuation of uptrend. Going forward, we expect index to sustain its upward trajectory and gradually head towards 25800 while key support is placed at last week lows of 24750 levels. While volatility around Fed Meeting cannot be ruled out, we advise to deploy buy on dips approach
- Our view is anchored upon following key observations:
- Private banks showing signs of strength and with their significant weightage likely to steer Nifty higher
- Sectorally, BFSI, IT, Metals, Consumption are expected to outperform
- Liquidity: Flls have been net buyers in four out of past five sessions. With prospects of rate cuts in US, we expect Fll money returning to EM and India stands to benefit significantly. This is incrementally positive with already robust domestic liquidity
- September seasonality favours buying dips: historically, September volatility with average of 3% decline has provided buying opportunity as 3M forward returns have been around 7% with 78% probability
- Brent: Prices continue their down trend after breakdown from one year consolidation. Expect prices to head towards \$67 over coming months while upsides capped at \$80



#### Domestic Indices

Indices	Close	1 Day Chg	% Cho
SENSEX Index	82890.94	-71.77	-0.09
NIFTY Index	25356.50	-32.40	-0.13
Nifty Futures	25372.60	16.30	0.06
BSE500 Index	37757.29	36.40	0.10
Midcap Index	60034.05	393.75	0.66
Small cap Index	19505.95	151.20	0.78
GIFT Nifty	25442.00	69.40	0.27

#### Nifty Technical Picture

	Intraday	Short term
Trend	1	1
Support	25290-25200	24750
Resistance	25450-25510	25800
20 day EMA		24999
200 day		22874
FMA		22074

#### Nifty Future Intraday Reco.

Action	Buy on dips
Price Range	25330-25362
Target	25396/25448.0
Stoploss	25294.00

#### Sectors in focus (Intraday):

Positive: BFSI, IT, Capital

goods, Metal

### Nifty Bank: 51938



#### Technical Outlook

#### Week that was:

Nifty Bank eked out marginal gains to end the week on positive note as rate cut expectations in US lifted sentiments. Index gained 2.6% for the week to close at 51938, led by private banks

#### **Technical Outlook:**

- The index started session on muted note and then gradually headed higher to close near highs. Price action for the day formed a high wave candle with longer lower shadow indicating intraday dips getting bought into. During the week, buying in private banks triggered the up move, resulting in a strong bull candle formation wherein index held above 50-day ema (51000) and currently poised at neckline (inflection point at 51800) of a potential bullish reversal Inverse head & shoulders pattern on daily chart (refer chart).
- In coming sessions, follow through buying above 51800 would indicate further strength that would lead index towards 52600 which is 80% retracement of July-August decline (53357-49655). Meanwhile, a formation of higher high-low indicate positive bias in coming session with elevated support base at last two week's identical low of 50400 levels
- Private Banks leading PSU peers, Most private banks have undergone base formation over past few weeks and expected to outperform PSU peers
- Price structure: A) With Thursdays up move index is forming a higher bottom as compared to August lows and poised for a breakout from bullish reversal pattern indicating further upsides B) Since beginning of 2024, after each 15% rally index has a tendency to correct around 8-9% from highs resulting in higher bottom. In current context, index corrected 7% from highs and retraced post election five week rally by 50% over 10 weeks indicating slow retracement and robust price structure



BankNifty			
Indices	Close	9	Change%
BankNifty	51938.05	165.65	0.32

BankNifty Technical Picture								
	Intraday	Short term						
Trend	1	1						
Support	51850-51700	50400						
Resistance	52170-52350	52600						
20 day EMA		51232						
200 day		48830						
EMA								

Bank Nifty Future Intraday Reco.						
Action	Buy on dips					
Price Range	51820-51882					
Target	52133					
Stoploss	51710					

### Bandhan Bank (BANBAN)

**Duration: Intraday** 





Source: Spider Software, ICICI Direct Research

### DLF(DLF)

#### **Duration: Intraday**





Source: Spider Software, ICICI Direct Research

September 16, 2024

### Apollo Tyre(APOTYR)

#### Duration: 14 Days



Recommended on I-click to gain on 13th Sep 2024 at 14:25



Source: Spider Software, ICICI Direct Research

September 16, 2024

### Tata Consumer(TATGLO)

Duration: 30 Days



Recommended on I-click to gain on 10th Sep 2024 at 14:26



Source: Spider Software, ICICI Direct Research

## L&T Technology services(LTTEC)

Duration: 30 Days



Recommended on I-click to gain on 28th Aug 2024 at 12:31

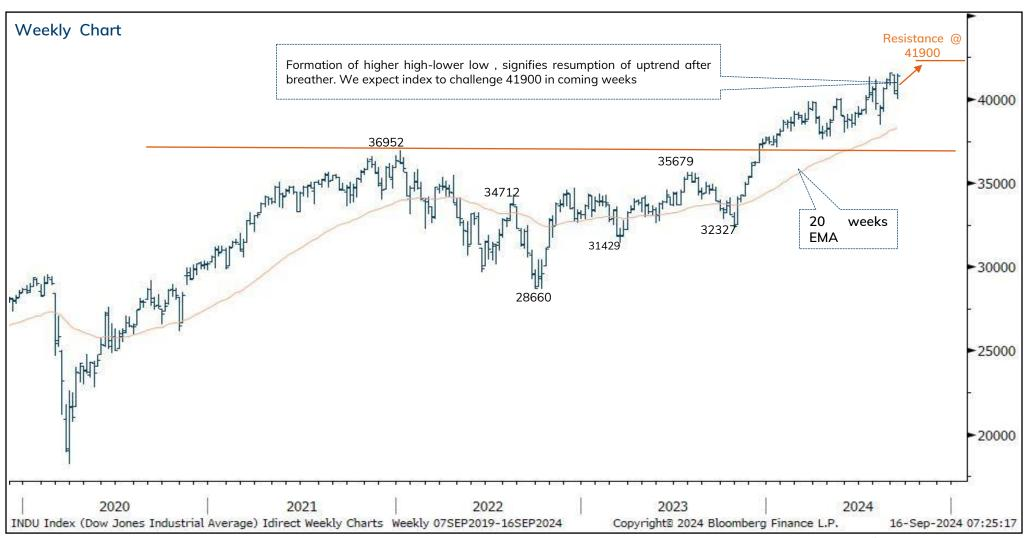


Source: Spider Software, ICICI Direct Research

September 16, 2024

### Dow Jones (41394)





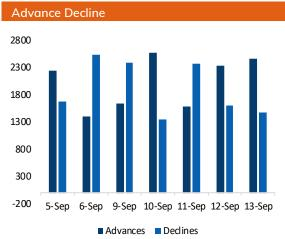
Source: Bloomberg, ICICI Direct Research September 16, 2024

\* Dow Jones chart is as on 13th September 2024

### Market Activity Report

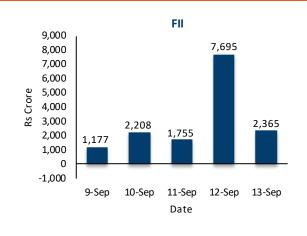


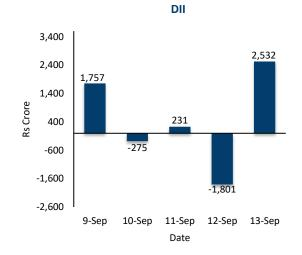




#### Source: Bloomberg, Investing, BSE,NSE,ICICI Direct Research September 16, 2024

#### Fund Flow activity of last 5 session(Provisional data)







Scrip Name	Trend	Close	S1	S2	S3	R1	R2	R3
NIFTY 50	Neutral	25356.5	25290	25222	25151	25428	25498	25566
S&P BSE SENSEX INDEX	Neutral	82890.94	82665	82439	82225	83105	83319	83544
NIFTY BANK	Positive	51938.05	51724	51509	51374	52074	52209	52424
NIFTY 50 FUTURES	Neutral	25363.5	25299	25233	25166	25432	25499	25565
NIFTY BANK FUTURES	Positive	51925	51730	51535	51378	52082	52239	52434
AARTI INDUS LTD	Positive	569	566	562	557	576	582	586
ABB INDIA LTD	Positive	7684.4	7602	7518	7385	7820	7954	8037
ABBOTT INDIA LTD	Neutral	29559	29441	29322	29137	29745	29930	30049
ABCAPITAL	Positive	226.1	223	219	217	229	231	235
ACC LTD	Positive	2517.45	2473	2427	2401	2545	2571	2616
ADANI ENTERPRISE	Positive	2968.35	2948	2929	2902	2994	3021	3040
ADANI PORTS AND	Positive	1452.1	1442	1433	1417	1468	1485	1494
ADITYA BIRLA FAS	Positive	328.55	324	320	317	330	334	337
ALKEM LABORATORI	Positive	6366.25	6312	6257	6193	6431	6495	6550
AMBUJA CEMENTS	Positive	629.6	624	620	614	635	640	645
APOLLO HOSPITALS	Positive	7019.15	6984	6950	6892	7076	7134	7168
APOLLO TYRES LTD	Positive	526.7	519	511	504	533	539	547
ASHOK LEYLAND	Positive	245.65	243	243	240	247	249	250
ASIAN PAINTS LTD	Negative	3358.05	3330	3301	3282	3379	3399	3428
ASTRAL LTD	Positive	1934.45	1924	1914	1898	1950	1966	1976
ATUL LTD	Positive	7961.65	7922	7884	7823	8021	8082	8120
AU SMALL FINANCE	Neutral	722.9	717	712	706	729	734	740
AUROBINDO PHARMA	Positive	1567.25	1550	1534	1513	1587	1608	1624
AXIS BANK LTD	Positive	1217.45	1206	1194	1188	1225	1232	1244
BAJAJ AUTO LTD	Positive	11737.15	11652	11567	11447	11858	11979	12063
BAJAJ FINANCE LT	Positive	7598.5	7414	7229	7106	7722	7845	8030
BAJAJ FINSERV LT	Positive	1894.45	1859	1823	1799	1920	1943	1980
BALCHI	Neutral	557.3	550	544	532	568	580	586
BALKRISHNA INDS	Positive	3109.65	3095	3079	3067	3122	3135	3150
BANDHAN BANK LTD	Positive	207.1	200	194	191	210	214	220
BANK OF BARODA	Positive	239.45	237	235	232	241	243	246



Scrip Name	Trend	Close	S1	S2	S3	R1	R2	R3
BATA INDIA LTD	Positive	1437.95	1430	1422	1415	1445	1452	1460
BERGER PAINTS	Positive	622.65	614	605	600	627	633	641
BHARAT ELECTRON	Positive	289.95	288	287	284	292	295	297
BHARAT FORGE CO	Positive	1616.25	1592	1568	1550	1635	1654	1678
BHARAT HEAVY ELE	Positive	264.3	263	261	258	267	269	271
BHARAT PETROL	Negative	342.3	340	337	332	348	353	356
BHARTI AIRTEL	Positive	1634.45	1625	1616	1601	1649	1664	1673
BIOCON LTD	Positive	378.95	372	367	361	384	389	395
BIRLASOFT LTD	Positive	661	645	630	619	670	680	696
BOSCHLTD	Positive	34343.15	34014	33684	33168	34859	35374	35704
BRITANNIA INDS	Positive	6133.1	6077	6022	5986	6169	6204	6260
CAN FIN HOMES	Positive	931.2	910	889	868	953	973	995
CANARA BANK	Positive	106.39	105	103	102	108	109	111
CHAMBAL FERTILIS	Positive	507.65	504	500	495	513	518	521
CHOLAMANDALAM IN	Positive	1574.5	1564	1554	1539	1589	1604	1614
CIPLA LTD	Positive	1659.7	1645	1631	1619	1671	1683	1696
CITY UNION BANK	Positive	171.12	168	164	161	174	176	181
COAL INDIA LTD	Positive	490.25	488	485	480	497	501	505
COFORGE LTD	Neutral	7013.75	6872	6729	6643	7101	7187	7330
COLGATE PALMOLIV	Negative	3624.75	3580	3536	3490	3670	3716	3760
CONTAINER CORP	Positive	961.35	953	947	940	967	973	980
COROMANDEL INTER	Negative	1694.4	1684	1674	1662	1707	1720	1730
CROM GREAVES CON	Positive	451.75	449	444	438	459	466	470
CUMMINS INDIA	Positive	3784.6	3752	3721	3673	3831	3879	3910
DABUR INDIA LTD	Positive	660.9	652	644	636	669	676	685
DALMIA BHARAT LT	Positive	1902.1	1885	1868	1854	1916	1930	1947
DEEPAK NITRITE	Positive	2930.9	2913	2895	2867	2958	2987	3004
DIVI LABS LTD	Negative	5498.65	5424	5349	5296	5553	5607	5682
DIXON TECHNOLOGI	Neutral	13027.65	12838	12649	12508	13168	13309	13498
DLF LTD	Neutral	863.6	844	825	813	874	885	904
DR LAL PATHLABS	Positive	3376.4	3358	3338	3301	3415	3452	3472



DR REDDY'S LABS	Scrip Name	Trend	Close	S1	S2	S3	R1	R2	R3
EXIORTS KUBOTA L Positive 3803 3781 3760 3732 3831 3858 3880 EXIDE INDUS LTD Positive 485.4 479 473 468 491 495 502 FED BANK LTD Positive 186.52 184 182 180 188 190 193 GAIL INDIA LTD Positive 218.87 218 216 215 222 224 225 GLENMARK PHARMA Neutral 1753.7 1738 1720 1711 1764 1774 1791 GMR AIRPORTS INF Positive 66.03 95 94 93 98 98 100 GNFC Positive 660.1 654 649 642 666 673 678 GODREJ CONSUMER Negative 1491.3 1472 1454 1430 1514 1538 1556 GODREJ PROPERTIE Positive 2950.85 2896 2841 2802 2990 3029 3084 GRANULES INDIA Negative 555 538 520 499 577 598 616 GRASIM INDS LTD Positive 2784.35 2755 2726 2704 2806 2828 2857 GUJARAT GAS LTD Negative 1988.05 1967 1946 1918 2016 2044 2065 HCL TECH LTD Positive 1988.05 1967 1946 1918 2016 2044 2065 HCL TECH LTD Positive 1812.8 1798 1785 1774 1822 1833 1847 HDFC ASSET MANAG Positive 1665.95 1658 1649 1641 1675 1683 1692 HDFC CLIFE INSURA Neutral Positive 1665.95 1658 1649 1641 1675 1683 1692 HDFC ASSET MANAG Positive 1665.95 1658 1649 1641 1675 1683 1692 HDFC CLIFE INSURA Neutral 705.4 700 696 690 711 718 721 HERO MOTOCORP L Positive 673.25 668 661 652 683 693 669 HINDUSTAN AERONA Positive 444.495 4622 4598 4564 4680 4714 4738 HINDUSTAN COPPER Positive 314.9 312 309 305 319 323 325 HINDUSTAN COPPER Positive 314.9 312 309 305 319 323 325 HINDUSTAN COPPER Positive 314.9 312 309 305 319 323 325 HINDUSTAN COPPER Positive 314.9 312 309 305 319 323 325 HINDUSTAN COPPER Positive 374.2 72 72 71 73 74 75 INDIA CEMENTS Positive 328.29 2916 2898 2878 2954 2974 2991 IDFC INSURAN Positive 332.95 2916 2898 2878 2954 2974 2991 IDFC INSURAN Positive 332.95 2916 2898 2878 2954 2974 2991 IDFC INSURAN Positive 332.95 2916 2898 2878 2954 2974 2991 IDFC Positive Positive 332.95 2916 2898 2878 2954 2974 2991 IDFC Positive 332.95 2916 2898 2878 2954 2974 2991 IDFC Positive 332.95 2916 2898 2878 2954 2974 2991 IDFC Positive 342.95 2916 2898 2878 2954 2974 2991 IDFC Positive 367.05 364 361 358 369 371 374 75 INDIA CEMENTS Positive 367.05 364 361 358 369 371 374 INDIANDIAN FIRERMY Positive 367.05 364 3	DR REDDY'S LABS	Neutral	6660.7	6639	6617	6587	6691	6721	6743
EXIDE INDUS LTD         Positive         485.4         479         473         468         491         495         502           FED BANK LTD         Positive         186.52         184         182         180         188         190         193           GAIL INDIA LTD         Positive         218.87         218         216         215         222         224         225           GLENMARK PHARMA         Neutrol         1753.7         1738         1720         1711         1764         1774         1791           GMR AIRPORTS INF         Positive         96.03         95         94         93         98         98         100           GNFC         Positive         660.1         654         649         642         666         673         678           GODREJ CONSUMER         Negotive         1491.3         1472         1454         1430         1514         1538         1556           GODREJ PROPERTIE         Positive         2950.85         2896         2841         2802         2990         3029         3084           GRASIM INDS LTD         Positive         555         538         520         499         577         598         616 <td>EICHER MOTORS</td> <td>Neutral</td> <td>4858.3</td> <td>4831</td> <td>4803</td> <td>4777</td> <td>4884</td> <td>4909</td> <td>4937</td>	EICHER MOTORS	Neutral	4858.3	4831	4803	4777	4884	4909	4937
FED BANK LTD         Positive         186.52         184         182         180         188         190         193           GAIL INDIA LTD         Positive         218.87         218         216         215         222         224         225           GLENMARK PHARMA         Neutral         175.37         1738         1720         1711         1764         1774         1791           GMR AIRPORTS INF         Positive         96.03         95         94         93         98         98         100           GNFC         Positive         660.1         654         649         642         666         673         678           GODREJ CONSUMER         Negative         1491.3         1472         1454         1430         1514         1538         1556           GODREJ PROPERTIE         Positive         2950.85         2896         2841         2802         2990         3029         3084           GRANULES INDIA         Negative         555         538         520         499         577         598         616           GRASIM INDS LTD         Positive         2784.35         2755         2726         2704         2806         2828         2857	ESCORTS KUBOTA L	Positive	3803	3781	3760	3732	3831	3858	3880
GAIL INDIA LTD         Positive         218.87         218         216         215         222         224         225           GLENMARK PHARMA         Neutral         1753.7         1738         1720         1711         1764         1774         1791           GMR AIRPORTS INF         Positive         96.03         95         94         93         98         98         100           GNFC         Positive         660.1         654         649         642         666         673         678           GODREJ CONSUMER         Negative         1491.3         1472         1454         1430         1514         1538         1556           GODREJ PROPERTIE         Positive         2950.85         2896         2841         2802         2990         3029         3084           GRASIM INDS LTD         Positive         2784.35         2755         2726         2704         2806         2828         2857           GUJARAT GAS LTD         Negative         633         628         624         615         640         648         652           HAVELLS INDIA         Positive         1982.5         1967         1946         1918         2016         644         2065	EXIDE INDUS LTD	Positive	485.4	479	473	468	491	495	502
GLENMARK PHARMA   Neutral   1753.7   1738   1720   1711   1764   1774   1791	FED BANK LTD	Positive	186.52	184	182	180	188	190	193
GMR AIRPORTS INF         Positive         96.03         95         94         93         98         98         100           GNFC         Positive         660.1         654         649         642         666         673         678           GODREJ CONSUMER         Negative         1491.3         1472         1454         1430         1514         1538         1556           GODREJ PROPERTIE         Positive         2950.85         2896         2841         2802         2990         3029         3084           GRANULES INDIA         Negative         555         538         520         499         577         598         616           GRASIM INDS LTD         Positive         2784.35         2755         2726         2704         2806         2828         2857           GUJARAT GAS LTD         Negative         633         628         624         615         640         648         652           HAVELLS INDIA         Positive         1988.05         1967         1946         1918         2016         2044         2065           HCL TECH LTD         Positive         1812.8         1798         1785         1774         1822         1833         1847 <td>GAIL INDIA LTD</td> <td>Positive</td> <td>218.87</td> <td>218</td> <td>216</td> <td>215</td> <td>222</td> <td>224</td> <td>225</td>	GAIL INDIA LTD	Positive	218.87	218	216	215	222	224	225
GNFC         Positive         660.1         654         649         642         666         673         678           GODREJ CONSUMER         Negative         1491.3         1472         1454         1430         1514         1538         1556           GODREJ PROPERTIE         Positive         2950.85         2896         2841         2802         2990         3029         3084           GRASIM INDS LTD         Positive         2755.5         538         520         499         577         598         616           GRASIM INDS LTD         Positive         2784.35         2755         2726         2704         2806         2828         2857           GUJARAT GAS LTD         Negative         633         628         624         615         640         648         652           HAVELLS INDIA         Positive         1988.05         1967         1946         1918         2016         2044         2065           HAVELLS INDIA         Positive         1812.8         1798         1785         1774         1822         1833         1847           HOFC ASSET MANAG         Positive         1812.8         1798         1785         1774         1822         1833	GLENMARK PHARMA	Neutral	1753.7	1738	1720	1711	1764	1774	1791
GODREJ CONSUMER         Negative         1491.3         1472         1454         1430         1514         1538         1556           GODREJ PROPERTIE         Positive         2950.85         2896         2841         2802         2990         3029         3084           GRASININDA         Negative         555         538         520         499         577         598         616           GRASIM INDS LTD         Positive         2784.35         2755         2726         2704         2806         2828         2857           GUJARAT GAS LTD         Negative         633         628         624         615         640         648         652           HAVELLS INDIA         Positive         1988.05         1967         1946         1918         2016         2044         2065           HAVELLS INDIA         Positive         1812.8         1798         1785         1774         1822         1833         1847           HOFC ASSET MANAG         Positive         1422.4         4390         4357         4327         4453         4483         4517           HDFC BANK LTD         Positive         1665.95         1658         1649         1641         1675         168	GMR AIRPORTS INF	Positive	96.03	95	94	93	98	98	100
GODREJ PROPERTIE         Positive         2950.85         2896         2841         2802         2990         3029         3084           GRANULES INDIA         Negative         555         538         520         499         577         598         616           GRASIM INDS LTD         Positive         2784.35         2755         2726         2704         2806         2828         2857           GUJARAT GAS LTD         Negative         633         628         624         615         640         648         652           HAVELLS INDIA         Positive         1988.05         1967         1946         1918         2016         2044         2065           HCL TECH LTD         Positive         1812.8         1798         1785         1774         1822         1833         1847           HDFC ASSET MANAG         Positive         4422.4         4390         4357         4327         4453         4483         4517           HDFC LIFE INSURA         Neutral         705.4         700         696         690         711         718         721           HERO MOTOCORP LT         Positive         5795.8         5761         5727         5684         5838         5881<	GNFC	Positive	660.1	654	649	642	666	673	678
GRANULES INDIA         Negative         555         538         520         499         577         598         616           GRASIM INDS LTD         Positive         2784.35         2755         2726         2704         2806         2828         2857           GUJARAT GAS LTD         Negative         633         628         624         615         640         648         652           HAVELLS INDIA         Positive         1988.05         1967         1946         1918         2016         2044         2065           HCL TECH LTD         Positive         1812.8         1798         1785         1774         1822         1833         1847           HDFC ASSET MANAG         Positive         4422.4         4390         4357         4327         4453         4483         4517           HDFC BANK LTD         Positive         1665.95         1658         1649         1641         1675         1683         1692           HDFC LIFE INSURA         Neutral         705.4         700         696         690         711         718         721           HERO MOTOCORP LT         Positive         5795.8         5761         5727         5684         583         5881	GODREJ CONSUMER	Negative	1491.3	1472	1454	1430	1514	1538	1556
GRASIM INDS LTD         Positive         2784.35         2755         2726         2704         2806         2828         2857           GUJARAT GAS LTD         Negative         633         628         624         615         640         648         652           HAVELLS INDIA         Positive         1988.05         1967         1946         1918         2016         2044         2065           HCL TECH LTD         Positive         1812.8         1798         1785         1774         1822         1833         1847           HDFC ASSET MANAG         Positive         4422.4         4390         4357         4327         4453         4483         4517           HDFC BANK LTD         Positive         1665.95         1658         1649         1641         1675         1663         1692           HDFC LIFE INSURA         Neutral         705.4         700         696         690         711         718         721           HERO MOTO CORP LT         Positive         5795.8         5761         5727         5684         5838         5881         5915           HINDALCO INDS         Positive         673.25         668         661         652         683         693	GODREJ PROPERTIE	Positive	2950.85	2896	2841	2802	2990	3029	3084
GUJARAT GAS LTD         Negative         633         628         624         615         640         648         652           HAVELLS INDIA         Positive         1988.05         1967         1946         1918         2016         2044         2065           HCL TECH LTD         Positive         1812.8         1798         1785         1774         1822         1833         1847           HDFC ASSET MANAG         Positive         4422.4         4390         4357         4327         4453         4483         4517           HDFC BANK LTD         Positive         1665.95         1658         1649         1641         1675         1683         1692           HDFC LIFE INSURA         Neutral         705.4         700         696         690         711         718         721           HERO MOTOCORP LT         Positive         5795.8         5761         5727         5684         5838         5881         5915           HINDALCO INDS         Positive         673.25         668         661         652         683         693         699           HINDUSTAN AERONA         Positive         314.9         312         309         305         319         323	GRANULES INDIA	Negative	555	538	520	499	577	598	616
HAVELLS INDIA Positive 1988.05 1967 1946 1918 2016 2044 2065 HCL TECH LTD Positive 1812.8 1798 1785 1774 1822 1833 1847 HDFC ASSET MANAG Positive 4422.4 4390 4357 4327 4453 4483 4517 HDFC BANK LTD Positive 1665.95 1658 1649 1641 1675 1683 1692 HDFC LIFE INSURA Neutral 705.4 700 696 690 711 718 721 HERO MOTOCORP LT Positive 5795.8 5761 5727 5684 5838 5881 5915 HINDALCO INDS Positive 673.25 668 661 652 683 693 699 HINDUSTAN AERONA Positive 4644.95 4622 4598 4564 4680 4714 4738 HINDUSTAN COPPER Positive 314.9 312 309 305 319 323 325 HINDUSTAN PETRO Neutral 410.9 406 401 395 417 423 429 HINDUSTAN UNILEV Neutral 2932.95 2916 2898 2878 2954 2974 2991 IDFC Positive 73.42 72 72 71 73 74 75 INDIA CEMENTS Positive 312.7 3110 3092 3059 3161 3194 3212 INDIAN ENERGY EX Positive 219.07 217 214 213 222 224 227	GRASIM INDS LTD	Positive	2784.35	2755	2726	2704	2806	2828	2857
HCL TECH LTD         Positive         1812.8         1798         1785         1774         1822         1833         1847           HDFC ASSET MANAG         Positive         4422.4         4390         4357         4327         4453         4483         4517           HDFC BANK LTD         Positive         1665.95         1658         1649         1641         1675         1683         1692           HDFC LIFE INSURA         Neutral         705.4         700         696         690         711         718         721           HERO MOTOCORP LT         Positive         5795.8         5761         5727         5684         5838         5881         5915           HINDALCO INDS         Positive         673.25         668         661         652         683         693         699           HINDUSTAN AERONA         Positive         4644.95         4622         4598         4564         4680         4714         4738           HINDUSTAN COPPER         Positive         314.9         312         309         305         319         323         325           HINDUSTAN UNILEV         Neutral         410.9         406         401         395         417         423 <td>GUJARAT GAS LTD</td> <td>Negative</td> <td>633</td> <td>628</td> <td>624</td> <td>615</td> <td>640</td> <td>648</td> <td>652</td>	GUJARAT GAS LTD	Negative	633	628	624	615	640	648	652
HDFC ASSET MANAG         Positive         4422.4         4390         4357         4327         4453         4483         4517           HDFC BANK LTD         Positive         1665.95         1658         1649         1641         1675         1683         1692           HDFC LIFE INSURA         Neutral         705.4         700         696         690         711         718         721           HERO MOTOCORP LT         Positive         5795.8         5761         5727         5684         5838         5881         5915           HINDALCO INDS         Positive         673.25         668         661         652         683         693         699           HINDUSTAN AERONA         Positive         4644.95         4622         4598         4564         4680         4714         4738           HINDUSTAN COPPER         Positive         314.9         312         309         305         319         323         325           HINDUSTAN PETRO         Neutral         410.9         406         401         395         417         423         429           HINDUSTAN UNILEV         Neutral         2932.95         2916         2898         2878         2954         2974<	HAVELLS INDIA	Positive	1988.05	1967	1946	1918	2016	2044	2065
HDFC BANK LTD         Positive         1665.95         1658         1649         1641         1675         1683         1692           HDFC LIFE INSURA         Neutral         705.4         700         696         690         711         718         721           HERO MOTOCORP LT         Positive         5795.8         5761         5727         5684         5838         5881         5915           HINDALCO INDS         Positive         673.25         668         661         652         683         693         699           HINDUSTAN AERONA         Positive         4644.95         4622         4598         4564         4680         4714         4738           HINDUSTAN COPPER         Positive         314.9         312         309         305         319         323         325           HINDUSTAN PETRO         Neutral         410.9         406         401         395         417         423         429           HINDUSTAN UNILEV         Neutral         2932.95         2916         2898         2878         2954         2974         2991           IDFC         Positive         111.4         110         108         107         112         114         1	HCL TECH LTD	Positive	1812.8	1798	1785	1774	1822	1833	1847
HDFC LIFE INSURA         Neutral         705.4         700         696         690         711         718         721           HERO MOTOCORP LT         Positive         5795.8         5761         5727         5684         5838         5881         5915           HINDALCO INDS         Positive         673.25         668         661         652         683         693         699           HINDUSTAN AERONA         Positive         4644.95         4622         4598         4564         4680         4714         4738           HINDUSTAN COPPER         Positive         314.9         312         309         305         319         323         325           HINDUSTAN PETRO         Neutral         410.9         406         401         395         417         423         429           HINDUSTAN UNILEV         Neutral         2932.95         2916         2898         2878         2954         2974         2991           IDFC         Positive         111.4         110         108         107         112         114         115           IDFC FIRST BANK         Positive         73.42         72         72         71         73         74         75	HDFC ASSET MANAG	Positive	4422.4	4390	4357	4327	4453	4483	4517
HERO MOTOCORP LT         Positive         5795.8         5761         5727         5684         5838         5881         5915           HINDALCO INDS         Positive         673.25         668         661         652         683         693         699           HINDUSTAN AERONA         Positive         4644.95         4622         4598         4564         4680         4714         4738           HINDUSTAN COPPER         Positive         314.9         312         309         305         319         323         325           HINDUSTAN PETRO         Neutral         410.9         406         401         395         417         423         429           HINDUSTAN UNILEV         Neutral         2932.95         2916         2898         2878         2954         2974         2991           IDFC         Positive         111.4         110         108         107         112         114         115           IDFC FIRST BANK         Positive         73.42         72         72         71         73         74         75           INDIA CEMENTS         Positive         367.05         364         361         358         369         371         374     <	HDFC BANK LTD	Positive	1665.95	1658	1649	1641	1675	1683	1692
HINDALCO INDS         Positive         673.25         668         661         652         683         693         699           HINDUSTAN AERONA         Positive         4644.95         4622         4598         4564         4680         4714         4738           HINDUSTAN COPPER         Positive         314.9         312         309         305         319         323         325           HINDUSTAN PETRO         Neutral         410.9         406         401         395         417         423         429           HINDUSTAN UNILEV         Neutral         2932.95         2916         2898         2878         2954         2974         2991           IDFC         Positive         111.4         110         108         107         112         114         115           IDFC FIRST BANK         Positive         73.42         72         72         71         73         74         75           INDIA CEMENTS         Positive         367.05         364         361         358         369         371         374           INDIAMART INTERM         Positive         3128.7         3110         3092         3059         3161         3194         3212     <	HDFC LIFE INSURA	Neutral	705.4	700	696	690	711	718	721
HINDUSTAN AERONA         Positive         4644.95         4622         4598         4564         4680         4714         4738           HINDUSTAN COPPER         Positive         314.9         312         309         305         319         323         325           HINDUSTAN PETRO         Neutral         410.9         406         401         395         417         423         429           HINDUSTAN UNILEV         Neutral         2932.95         2916         2898         2878         2954         2974         2991           IDFC         Positive         111.4         110         108         107         112         114         115           IDFC FIRST BANK         Positive         73.42         72         72         71         73         74         75           INDIA CEMENTS         Positive         367.05         364         361         358         369         371         374           INDIAMART INTERM         Positive         3128.7         3110         3092         3059         3161         3194         3212           INDIAN ENERGY EX         Positive         219.07         217         214         213         222         224         227	HERO MOTOCORP LT	Positive	5795.8	5761	5727	5684	5838	5881	5915
HINDUSTAN COPPER         Positive         314.9         312         309         305         319         323         325           HINDUSTAN PETRO         Neutral         410.9         406         401         395         417         423         429           HINDUSTAN UNILEV         Neutral         2932.95         2916         2898         2878         2954         2974         2991           IDFC         Positive         111.4         110         108         107         112         114         115           IDFC FIRST BANK         Positive         73.42         72         72         71         73         74         75           INDIA CEMENTS         Positive         367.05         364         361         358         369         371         374           INDIAMART INTERM         Positive         3128.7         3110         3092         3059         3161         3194         3212           INDIAN ENERGY EX         Positive         219.07         217         214         213         222         224         227	HINDALCO INDS	Positive	673.25	668	661	652	683	693	699
HINDUSTAN PETRO         Neutral         410.9         406         401         395         417         423         429           HINDUSTAN UNILEV         Neutral         2932.95         2916         2898         2878         2954         2974         2991           IDFC         Positive         111.4         110         108         107         112         114         115           IDFC FIRST BANK         Positive         73.42         72         72         71         73         74         75           INDIA CEMENTS         Positive         367.05         364         361         358         369         371         374           INDIAMART INTERM         Positive         3128.7         3110         3092         3059         3161         3194         3212           INDIAN ENERGY EX         Positive         219.07         217         214         213         222         224         227	HINDUSTAN AERONA	Positive	4644.95	4622	4598	4564	4680	4714	4738
HINDUSTAN UNILEV         Neutral         2932.95         2916         2898         2878         2954         2974         2991           IDFC         Positive         111.4         110         108         107         112         114         115           IDFC FIRST BANK         Positive         73.42         72         72         71         73         74         75           INDIA CEMENTS         Positive         367.05         364         361         358         369         371         374           INDIAMART INTERM         Positive         3128.7         3110         3092         3059         3161         3194         3212           INDIAN ENERGY EX         Positive         219.07         217         214         213         222         224         227	HINDUSTAN COPPER	Positive	314.9	312	309	305	319	323	325
IDFC         Positive         111.4         110         108         107         112         114         115           IDFC FIRST BANK         Positive         73.42         72         72         71         73         74         75           INDIA CEMENTS         Positive         367.05         364         361         358         369         371         374           INDIAMART INTERM         Positive         3128.7         3110         3092         3059         3161         3194         3212           INDIAN ENERGY EX         Positive         219.07         217         214         213         222         224         227	HINDUSTAN PETRO	Neutral	410.9	406	401	395	417	423	429
IDFC FIRST BANK         Positive         73.42         72         72         71         73         74         75           INDIA CEMENTS         Positive         367.05         364         361         358         369         371         374           INDIAMART INTERM         Positive         3128.7         3110         3092         3059         3161         3194         3212           INDIAN ENERGY EX         Positive         219.07         217         214         213         222         224         227	HINDUSTAN UNILEV	Neutral	2932.95	2916	2898	2878	2954	2974	2991
INDIA CEMENTS         Positive         367.05         364         361         358         369         371         374           INDIAMART INTERM         Positive         3128.7         3110         3092         3059         3161         3194         3212           INDIAN ENERGY EX         Positive         219.07         217         214         213         222         224         227	IDFC	Positive	111.4	110	108	107	112	114	115
INDIAMART INTERM         Positive         3128.7         3110         3092         3059         3161         3194         3212           INDIAN ENERGY EX         Positive         219.07         217         214         213         222         224         227	IDFC FIRST BANK	Positive	73.42	72	72	71	73	74	75
INDIAN ENERGY EX Positive 219.07 217 214 213 222 224 227	INDIA CEMENTS	Positive	367.05	364	361	358	369	371	374
	INDIAMART INTERM	Positive	3128.7	3110	3092	3059	3161	3194	3212
INDIAN HOTELS CO Neutral 689.05 684 679 671 698 707 712	INDIAN ENERGY EX	Positive	219.07	217	214	213	222	224	227
	INDIAN HOTELS CO	Neutral	689.05	684	679	671	698	707	712



Scrip Name	Trend	Close	S1	S2	S3	R1	R2	R3
INDIAN OIL CORP	Positive	173.19	172	170	168	176	178	179
INDIAN RAILWAY C	Positive	936.9	929	921	907	951	965	973
INDRAPRASTHA GAS	Negative	517.15	513	510	504	522	528	531
INDUS TOWERS LTD	Neutral	428.45	423	420	412	435	442	446
INDUSIND BANK	Positive	1464.05	1447	1430	1418	1476	1488	1504
INFO EDGE	Positive	7729.05	7672	7614	7535	7809	7888	7946
INFOSYS LTD	Positive	1944.1	1933	1923	1910	1956	1969	1979
INTERGLOBE AVIAT	Neutral	4942.35	4910	4878	4827	4993	5044	5076
IPCA LABS LTD	Positive	1474.15	1452	1430	1416	1488	1502	1524
ITC LTD	Neutral	513.85	510	507	502	518	523	526
JINDAL STEEL & P	Positive	1031.1	1014	998	987	1041	1052	1068
JK CEMENTS LTD	Positive	4766.4	4689	4613	4560	4819	4872	4948
JSW STEEL LTD	Positive	954.55	946	938	924	967	980	988
JUBILANT FOODWOR	Positive	679.05	670	661	653	686	693	702
KOTAK MAHINDRA	Positive	1820.35	1813	1805	1793	1833	1845	1854
L&T FINANCE LTD	Positive	177.91	175	172	170	179	182	184
L&T TECHNOLOGY S	Positive	5777.5	5704	5632	5579	5829	5882	5955
LARSEN & TOUBRO	Neutral	3613	3597	3581	3563	3632	3651	3667
LAURUS LABS LTD	Negative	505.55	502	499	495	509	513	516
LIC HOUSING FIN	Positive	723.3	707	691	680	735	747	763
LTIMINDTREE LTD	Positive	6416.2	6355	6294	6248	6462	6508	6569
LUPIN LTD	Positive	2256.45	2245	2233	2216	2275	2292	2304
M&M FIN SERVICES	Positive	332.95	329	325	322	337	341	345
MAHANAGAR GAS LT	Negative	1798.65	1779	1759	1728	1830	1861	1881
MAHINDRA & MAHIN	Positive	2739.1	2713	2689	2667	2760	2783	2807
MANAPPURAM FINAN	Positive	211.33	208	204	199	216	220	224
MARICO LTD	Neutral	681.95	676	671	663	688	695	701
MARUTI SUZUKI IN	Neutral	12316.05	12273	12230	12169	12377	12438	12481
MAX FINANCIAL SE	Negative	1140.4	1133	1125	1114	1152	1163	1171
MCX INDIA LTD	Neutral	5308.8	5278	5246	5210	5346	5382	5414



Scrip Name	Trend	Close	S1	S2	S3	R1	R2	R3
METROPOLIS HEALT	Negative	2177.55	2168	2158	2145	2191	2204	2214
MRF LTD	Positive	137485	136324	135162	134524	138124	138762	139924
MUTHOOT FINANCE	Positive	2013.05	1983	1952	1905	2062	2110	2141
SAMVARDHANA MOTH	Neutral	190.49	184	178	173	194	198	204
MPHASIS LTD	Positive	3146.15	3107	3068	3032	3182	3218	3257
NATIONAL ALUMIN	Positive	182.35	181	178	175	186	188	191
NAVIN FLUORINE I	Neutral	3269.4	3249	3228	3195	3304	3338	3358
NESTLE INDIA LTD	Positive	2531.4	2519	2507	2486	2552	2573	2585
NMDC LTD	Positive	220.69	218	214	212	224	226	230
NTPC LTD	Positive	401.4	399	395	391	407	411	415
OBEROI REALTY	Positive	1814.45	1782	1749	1731	1834	1853	1886
OIL & NATURAL GA	Positive	291.45	289	287	283	295	299	301
ORACLE FINANCIAL	Positive	12261.9	11796	11332	11073	12520	12778	13243
PAGE INDUSTRIES	Positive	43363.55	42994	42625	42250	43738	44113	44482
PERSISTENT SYS	Positive	5359.9	5308	5255	5215	5401	5441	5494
PETRONET LNG LTD	Negative	334.85	331	328	322	340	346	349
PI INDUSTRIES	Neutral	4660.25	4635	4609	4581	4689	4717	4744
PIDILITE INDS	Positive	3310	3257	3204	3167	3347	3384	3437
PIRAMAL ENTERPRI	Positive	1119.1	1081	1044	1022	1140	1162	1199
POLYCAB INDIA LT	Neutral	6752.85	6690	6628	6510	6869	6987	7049
POWER FINANCE	Positive	499.5	495	489	480	509	517	523
POWER GRID CORP	Positive	337.25	335	333	330	340	343	345
PUNJAB NATL BANK	Positive	111.11	109	107	106	113	115	117
PVR INOX LTD	Positive	1655.15	1613	1571	1547	1679	1703	1745
RAMCO CEMENT/THE	Positive	850.2	842	836	829	856	862	869
RBL BANK LTD	Positive	214.22	213	212	210	216	218	219
REC LTD	Positive	567.7	563	557	550	576	583	589
RELIANCE INDS	Neutral	2945.25	2934	2923	2906	2961	2977	2988
SBI CARDS & PAYM	Positive	805.2	801	795	787	814	823	828
SBI LIFE INSURAN	Neutral	1846.5	1834	1823	1804	1864	1883	1894
SHREE CEMENT	Positive	25883.1	25751	25618	25421	26081	26278	26411



Scrip Name	Trend	Close	S1	S2	S3	R1	R2	R3
SHRIRAM FINANCE	Positive	3368.25	3347	3326	3287	3407	3446	3467
SIEMENS LTD	Positive	6710.25	6668	6625	6584	6752	6793	6836
SRF LTD	Neutral	2466.4	2450	2432	2404	2495	2524	2541
STATE BANK IND	Positive	790.85	785	780	775	795	800	805
STEEL AUTHORITY	Positive	132.2	132	130	129	135	136	138
SUN PHARMA INDU	Neutral	1853.75	1849	1843	1835	1863	1871	1876
SUN TV NETWORK	Positive	825.25	814	802	796	833	840	852
SYNGENE INTERNAT	Neutral	923.85	914	904	896	931	938	948
TATA CHEMICALS	Positive	1053.7	1042	1029	1017	1067	1079	1091
TATA COMM	Positive	2060.2	2032	2004	1985	2079	2098	2127
TATA CONSULTANCY	Positive	4522.6	4503	4483	4461	4545	4567	4587
TATA CONSUMER PR	Positive	1210.3	1203	1196	1184	1222	1234	1241
TATA MOTORS LTD	Positive	992.1	984	977	966	1002	1013	1020
TATA POWER CO	Positive	441.8	438	435	430	447	453	456
TATA STEEL LTD	Positive	153.49	153	151	150	156	157	158
TECH MAHINDRA LT	Positive	1656.05	1642	1629	1620	1664	1673	1686
TITAN CO LTD	Positive	3767	3738	3709	3678	3798	3829	3858
TORRENT PHARMA	Negative	3451.7	3417	3384	3343	3492	3532	3566
TRENT LTD	Neutral	7233.15	7195	7157	7114	7276	7319	7357
TVS MOTOR CO LTD	Positive	2828.65	2816	2805	2791	2842	2855	2867
ULTRATECH CEMENT	Positive	11717.95	11641	11565	11504	11779	11839	11916
UNITED BREWERIES	Negative	2080.15	2064	2048	2035	2093	2106	2122
UNITED SPIRITS	Neutral	1523.35	1511	1500	1484	1538	1554	1566
UPL LTD	Positive	611.4	609	606	602	616	620	622
VEDANTA LTD	Positive	454.05	448	440	436	460	464	471
VODAFONE IDEA LT	Positive	13.41	12	13	12	13	13	13
VOLTAS LTD	Positive	1921.55	1873	1825	1794	1952	1983	2031
WIPRO LTD	Positive	550.6	538	523	516	559	567	581
ZEE ENTERTAINMEN	Positive	135.94	134	133	130	138	141	143
ZYDUS LIFESCIENC	Negative	1118.55	1112	1105	1098	1127	1133	1141

## Gladiators Stocks: Open Recommendations



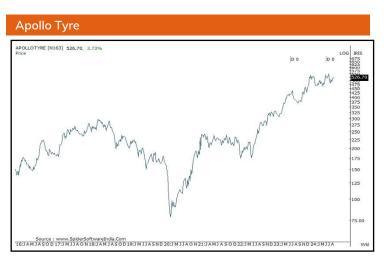
Date	Scrip Name	СМР	Strategy	Recommendations Price	Target	Stoploss	Time Frame
12-Sep-24	IndusInd Bank	1462	Buy	1410-1440	1620	1329	3 Months
4-Sep-24	Kajaria Ceramic	1445	Buy	1405-1438	1595	1335	3 Months
27-Aug-24	Infosys	1943	Buy	1850-1895	2110	1768	3 Months
27-Aug-24	Deepak Nitrite	2926	Buy	2820-2885	3275	2668	3 Months

All the recommedations are in Cash segment

Back to Top

### Price history of last three years









#### Product Guidelines...



- In case of intraday stock recommendations, execute the trade within +/- 0.25% of the recommended range provided in the report. The stock recommendation has to be execute after the first 5 minutes of trade and only up to 11:00 am. In case of Nifty future execute after the first 5 minutes of trade and up to 03:00 pm
- In case of positional recommendations, execute the recommendations in the range provided in the report
- Once the recommendation is executed, it is advisable to maintain strict stop loss as provided in the report. For positional recommendation maintain stop loss on daily closing basis
- We adapt a trading strategy of booking 50% profit when the position is in profit by 4-5% and trail stop loss on remaining position to the entry point (In case of positional stock recommendations)
- In case of intra day Nifty futures recommendation, once recommendation is activated, consider booking 50% profit near 1<sup>st</sup> Target (tolerance of 3 points) and trail stop loss to cost for remaining positions
- If the recommended intra day stock hits the target price before getting activated, then it is considered not initiated
- The Intra day recommendations are valid only for the day and should be squared off by 15:10 hrs. The positional recommendations are valid only for the prescribed period and are to be squared off at the end of mentioned period unless communicated otherwise through separate mail or on i-click to gain page
- Only stocks in derivatives segment have been considered for intra day recommendations
- Medium to long-term prospects of a stock does not have any bearing on the intra day view

#### Trading portfolio allocation

- It is recommended to spread out the trading corpus in a proportionate manner between the various technical research products
- · Please avoid allocating the entire trading corpus to a single stock or a single product segment
- Within each product segment it is advisable to allocate equal amount to each recommendation
- For example: The 'Momentum Pick' product carries 2 to 4 intraday recommendations. It is advisable to allocate equal amount to each recommendation

## Recommended product wise portfolio allocation



Product		ations Max allocation In 1 Stock	Number of Calls	Return Objective	Duration
Momentum Picks Intraday	- 10%	30-50%	2 Stocks	1-2%	Intraday
Momentum Picks Positional	- 25%	8-10%	8-10 Per Month	5-8%	14 Days
Gladiator Stocks	35%	10-13%	Opportunity Based	15-20%	6 Months
Yearly Technical	25%	12-15%	7-9 Per Year	20-30%	1 Year
Cash	5%				
	100%				

\_

### Candlesticks Glossary



Candlestick patterns describe the market sentiment for the specified period. Some of the formations suggest reversal of sentiment (trend) and, therefore, are important for a chart reader. By themselves, the patterns do not carry any price target but only an indication of change in market behaviour. More importance needs to be given to the placement of the pattern within larger trend

Morning Star: Potential bottom reversal pattern made of three candle lines. The first sizeable black candle reflects a market in which the bears are in complete charge. The next candle line--the small real body--shows a slight diminution of the bearish force. The white candle that makes up the last part of the morning star visually displays the bulls are gaining the upper hand. Lowest low amongst three candles becomes technical support

Bullish Engulfing Line: A potential bottom reversal pattern. This pattern typically appears at the culmination of a decline or downtrend. The market falls, and a black candle forms (ideally a small black candle). Next, a white real body wraps around the prior session's black body. Low of the pattern becomes short term support for prices

Piercing Line: Potential bottom reversal pattern. A black body forms in the downtrend. The market continues moving south on the next session's open but that session culminates in a white real body that closes (e.g. pierces) than half way or more into the prior black body. Lowest low between two candles is referred to as technical support for prices

Hammer: A candlestick line which, during a downtrend, has a very long lower shadow and small real body (black or white) at the top end of the session's range. There should be no, or a very small, upper shadow. Pattern suggests buying support during declines and needs confirmation in terms of sustainability of prices above head of the Hammer in following session

Evening Star: Potential Top reversal pattern made of three candle lines. Comparable with a traffic signal. First white candle reflects a market in bullish trend. The next candle line--the small real body—warns waning momentum. The black candle that completes the evening star visually exhibits that prior up trend has stopped or reversed

Bearish Engulfing Line: Potential top reversal signal. This two candlestick pattern emerges during a rally. A black candle real body wraps around a white real body (classically a small white candle) Highest high between two candles becomes resistance level for prices for future reference

Dark Cloud cover: A dark cloud cover forms a top reversal pattern. The first session should be a strong, white real body. The second session's price opens over the prior session's high (or above the prior session's close). By the end of the second session, it closes near the low of the session and should fall well into the prior session's white body. Pattern suggests that market has a poor chance of rising immediately

Shooting Star: A single candlestick line during a rally in which there is a small real body (white or black) at the bottom end of the session's range and a very long upper shadow. The candle line should also have little or no lower shadow. Pattern suggest the trouble for prices overhead

Continuation Patterns: Other than widely known Candlestick reversal patterns discussed above, there are numerous patterns mentioned in literature on Candlestick which describe the continuation of existing sentiments i.e. bullish or bearish. We have refrained from mentioning names of these patterns to avoid confusion. However, the remark Continuation Pattern refers to bullish or bearish candlestick patterns which suggest continuation of existing trend





Pankaj Pandey Head – Research pankaj.pandey@icicisecurities.com

ICICI Direct Research Desk,
ICICI Securities Limited,
Third Floor, Brillanto House,
Road No 13, MIDC,
Andheri (East)
Mumbai – 400 093
research@icicidirect.com

#### Disclaimer



We/l,DharmeshShah,NitinKunte,NinadTamhanekar,VinayakParmarResearchAnalysts,authors and the names subscribed to this report,hereby certify that all of the views expressed in this research report accurately reflect our views about the subject issuer(s) or securities. We also certify that no part of our compensation was, is, or will be directly related to the specific recommendation(s) or view(s) in this report. Analysts are not registered as research analysts by FINRA and are not associated persons of the ICICISecurities Inc. It is also confirmed that above mentioned Analysts of this report have not receive dany compensation from the companies mentioned in the report in the preceding twelve months and do not serve as an officer,direct or or employee of the companies mentioned in the report.

Terms & conditions and other disclosures:

ICICI Securities Limited (ICICI Securities) is a full-service, integrated investment banking and is, inter alia, engaged in the business of stock brokering and distribution of financial products.

ICICI Securities is Sebi registered stock broker, merchant banker, investment adviser, portfolio manager and Research Analyst. ICICI Securities is registered with Insurance Regulatory Development Authority of India Limited (IRDAI) as a composite corporate agent and with PFRDA as a Point of Presence. ICICI Securities Limited Research Analyst SEBI Registration Number – INH000000990. ICICI Securities Limited SEBI Registration is INZ000183631 for stock broker. Registered Office Address: ICICI Venture House, Appasaheb Marathe Marg, Prabhadevi, Mumbai - 400 025. CIN: L67120MH1995LC086241, Tel: (91 22) 6807 7100. ICICI Securities is a subsidiary of ICICI Bank which is India's largest private sector bank and has its various subsidiaries engaged in businesses of housing finance, asset management, life insurance, venture capital fund management, etc. ("associates"), the details in respect of which are available on www.icicibank.com. Investments in securities market are subject to market risks. Read all the related documents carefully before investing.

Registration granted by Sebi and certification from NISM in no way guarantee performance of the intermediary or provide any assurance of returns to investors. None of the research recommendations promise or guarantee any assured, minimum or risk-free return to the investors.

Name of the Compliance officer (Research Analyst): Mr. Atul Agrawal

Contact number: 022-40701000 E-mail Address: complianceofficer@icicisecurities.com

For any queries or grievances: Mr. Bhavesh Soni Email address: headservicequality@icicidirect.com Contact Number: 18601231122

Recommendation in reports based on technical and derivative analysis centre on studying charts of a stock's price movement, outstanding positions, trading volume etc as opposed to focusing on a company's fundamentals and, as such, may not match with the recommendation in fundamental reports. Investors may visit icicidirect.com to view the Fundamental and Technical Research Reports. Our proprietary trading and investment businesses may make investment decisions that are inconsistent with the recommendations expressed herein.

ICICI Securities Limited has two independent equity research groups: Institutional Research and Retail Research. This report has been prepared by the Retail Research. The views and opinions expressed in this document may or may not match or may be contrary with the views, estimates, rating, target price of the Institutional Research.

The information and opinions in this report have been prepared by ICICI Securities and are subject to change without any notice. The report and information contained herein is strictly confidential and meant solely for the selected recipient and may not be altered in any way, transmitted to, copied or distributed, in part or in whole, to any other person or to the media or reproduced in any form, without prior written consent of ICICI Securities. While we would endeavour to update the information herein on a reasonable basis, ICICI Securities is under no obligation to update or keep the information current. Also, there may be regulatory, compliance or other reasons that may prevent ICICI Securities from doing so. Non-rated securities indicate that rating on a particular security has been suspended temporarily and such suspension is in compliance with applicable regulations and/or ICICI Securities policies, in circumstances where ICICI Securities might be acting in an advisory capacity to this company, or in certain other circumstances.

This report is based on information obtained from public sources and sources believed to be reliable, but no independent verification has been made nor is its accuracy or completeness guaranteed. This report and information herein is solely for informational purpose and shall not be used or considered as an offer document or solicitation of offer to buy or sell or subscribe for securities or other financial instruments. Though disseminated to all the customers simultaneously, not all customers may receive this report at the same time. ICICI Securities will not treat recipients as customers by virtue of their receiving this report. Nothing in this report constitutes investment, legal, accounting and tax advice or a representation that any investment or strategy is suitable or appropriate to your specific circumstances. The securities discussed and opinions expressed in this report may not be suitable for all investors, who must make their own investment decisions, based on their own investment objectives, financial positions and needs of specific recipient. This may not be taken in substitution for the exercise of independent judgment by any recipient. The recipient should independently evaluate the investment risks. The value and return on investment may vary because of changes in interest rates, foreign exchange rates or any other reason. ICICI Securities accepts no liabilities whatsoever for any loss or damage of any kind arising out of the use of this report. Past performance is not necessarily a guide to future performance. Investors are advised to see Risk Disclosure Document to understand the risks associated before investing in the securities markets. Actual results may differ materially from those set forth in projections. Forward-looking statements are not predictions and may be subject to change without notice.

ICICI Securities or its associates might have managed or co-managed public offering of securities for the subject company or might have been managed by the subject company for any other assignment in the past twelve months.

ICICI Securities or its associates might have received any compensation from the companies mentioned in the report during the period preceding twelve months from the date of this report for services in respect of managing or co-managing public offerings, corporate finance, investment banking or merchant banking, brokerage services or other advisory service in a merger or specific transaction.

ICICI Securities or its associates might have received any compensation for products or services other than investment banking or merchant banking or brokerage services from the companies mentioned in the report in the past twelve months.
ICICI Securities encourages independence in research report preparation and strives to minimize conflict in preparation of research report. ICICI Securities or its associates or its analysts did not receive any compensation or other benefits from the companies mentioned in the report or third party in connection with preparation of the research report. Accordingly, neither ICICI Securities nor Research Analysts and their relatives have any material conflict of interest at the time of publication of this report.

Compensation of our Research Analysts is not based on any specific merchant banking, investment banking or brokerage service transactions. ICICI Securities or its subsidiaries collectively or Research Analysts or their relatives do not own 1% or more of the equity securities of the Company mentioned in the report as of the last day of the month preceding the publication of the research report.

Since associates of ICICI Securities and ICICI Securities as a entity are engaged in various financial service businesses, they might have financial interests or actual/ beneficial ownership of one percent or more or other material conflict of interest various companies including the subject company/companies mentioned in this report.

ICICI Securities may have issued other reports that are inconsistent with and reach different conclusion from the information presented in this report. Neither the Research Analysts nor ICICI Securities have been engaged in market making activity for the companies mentioned in the report.

We submit that no material disciplinary action has been taken on ICICI Securities by any Regulatory Authority impacting Equity Research Analysis activities.

This report is not directed or intended for distribution to, or use by, any person or entity who is a citizen or resident of or located in any locality, state, country or other jurisdiction, where such distribution, publication, availability or use would be contrary to law, regulation or which would subject ICICI Securities and affiliates to any registration or licensing requirement within such jurisdiction. The securities described herein may or may not be eligible for sale in all jurisdictions or to certain category of investors. Persons in whose possession this document may come are required to inform themselves of and to observe such restriction.