

March 22, 2024

Daily Currency & Commodities Outlook

		Daily Red	commendat	ions		
Commodity/Index	Expiry	Action	Entry	Target	Stop Loss	Time Frame
Crude Oil	April	Sell	6750-6760	6600	6850	Intraday
GBPINR	March	Sell	105.55-105.56	105.20	105.70	Intraday

Research Analysts

Jay Thakkar jay.thakkar@icicisecurities.com Raj Deepak Singh rajdeepak.singh@icicisecurities.com

Saif Mukadam saif.mukadam@icicisecurities.com Anup Sahu anup.sahu@icicisecurities.com

Daily Snapshot



News and Developments

- Spot gold prices ended on the negative note losing more than 0.2% yesterday amid strong dollar and recovery in US treasury yields. Further, prices slipped on rise in risk appetite in the global markets and improved economic data from US. Global share benchmarks rallied after the Swiss National Bank eased monetary policy
- Dollar index rallied by 0.57% yesterday after improved economic data from US showed resilience in the economy, raising question about the timing of expected interest rate cuts this year. Further, dollar rose after the Swiss National Bank's surprise interest rate cut. Also, weakness in the British pound gave the dollar a boost
- The S&P Global manufacturing purchasing managers' index improved in early March to 52.5 from 52.2 in February, while the job data showed number of people filing new claims for unemployment benefits unexpectedly fell last week and the National Association of Realtors also reported that US existing home sales increased to a 1-year high in February
- SNB cut its main interest rate by 25 basis points to 1.50%, making it the
 first major central bank to dial back tighter monetary policy. While, BoE
 kept its benchmark interest rate on hold as expected but 2 officials who
 had previously called for higher rates changed their stance
- U.S. Treasury yields recovered after the release of upbeat economic data from US. Yield on benchmark US 10-year treasury note slipped to 4.271% and 2-year treasury yield, which typically moves in step with interest rate expectations edged lower to 4.638%.
- Crude oil prices ended on negative note amid strong dollar and on reports of a United Nations draft resolution calling for a ceasefire in Gaza
- Copper prices moved lower on strong dollar. Meanwhile, sharp fall was cushioned on optimistic global market sentiments following US Fed indication that it would stick with its interest rate cut plans for this year

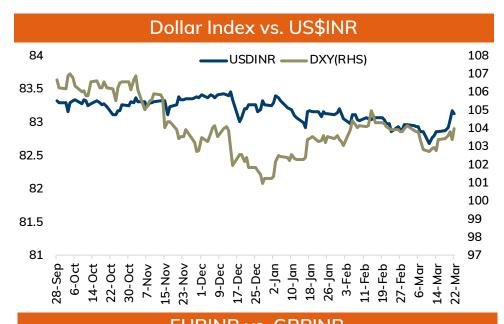
	Price Pe	erformance		
Commodity	LTP (₹)	Change	LTP (\$)	Change
Gold	66189	0.67%	2181.33	-0.23%
Silver	75081	-0.31%	24.74	-3.28%
Copper	757.4	0.50%	8950.50	0.25%
Aluminium	205.0	0.47%	2301.50	1.25%
Zinc	219.4	0.32%	2524.50	0.64%
Lead	175.5	-1.18%	2050.50	-0.65%
WTI Crude Oil	6733	-0.22%	81.07	-0.75%
US Nat Gas	139.9	-1.41%	1.68	-0.94%

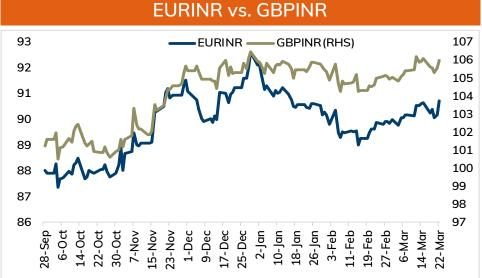
Domestic Currencies Futures Close % Change Open Interest Change in OI Volume Change in Vol USDINR (26th Mar) 83.13 -0.05% 2733762 -167034 2484003 283460 EURINR (26th Mar) 90.72 0.59% 74547 -14391 171640 76193 GBPINR (26th Mar) 106.03 0.44% 159677 -6341 235122 99034

Daily Strategy Follow-up						
Commodity/Index	Expiry	Action	Entry	Target	Stoploss	Comment
Copper	March	Buy	753.50-754	761	750	Not Initiated
USDINR	March	Sell	83.15-83.16	83.00	83.21	Profit Booked

Currency Outlook







Rupee Outlook

- Rupee pared most of its gains yesterday amid strong dollar demand from domestic corporates. Earlier rupee hit the intraday highs at 83.05 amid weakness in the dollar after the Federal reserve maintained its projection for three rate cuts this year.
- Rupee is expected to depreciate towards the 83.30 mark amid firm dollar. Better than expected US economic numbers and surprise rate cut by Swiss National Bank has supported the dollar to rebound. Meanwhile, increasing probability of rate cut in June would limit any major upside in the dollar. As per the CME Fed-Watch tool, rate cut probability in June has jumped to 70%. Further, improved risk appetite and strong inflows into the domestic markets would also check the downside in rupee. USDINR March likely to face the hurdle near 83.30 and move back towards 83.10.

Euro and Pound Outlook

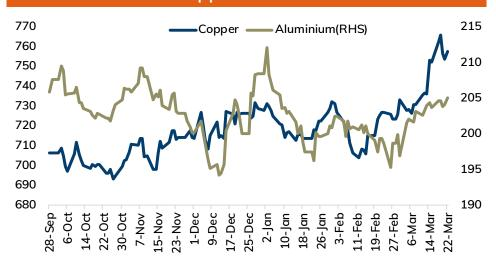
- Euro gave up its early advances and turned lower amid weaker manufacturing PMI numbers in the region and strong dollar. Eurozone March PMI fell to 45.7 against 46.7. For today, EURUSD is likely to find support near 1.0830 and rise back towards 1.09, on expectation of improved economic numbers from Germany. Further, focus will shift towards outcome from Euro Summit. EURINR March is likely to find support near 90.20 and move towards 90.80. Only close below 90.20 it would test 90.00.
- Pound lost almost 1% after BOE kept its benchmark rates on hold as expected. It fell after all the members voted for no hike in interest rates. The pair is expected to move in the range of 1.2630 and 1.27. Forecast of weakness in retail sales numbers could weigh on the pair, where as improved risk appetite could limit its downside. GBPINR March is likely to move towards 105.20, as long as it trades under 105.70. Only a move below 105.20 it would slip towards 105 level.

Metal's Outlook





MCX Copper vs. Aluminium



Bullion Outlook

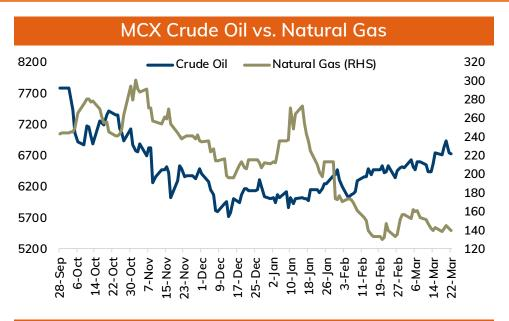
- Spot gold is likely to hold the support near \$2170 levels and rise towards \$2200 levels amid weakness in US treasury yields. US yields may move further south as US Federal Reserve in its recent meeting kept its monetary policy unchanged as widely expected and indicated that it would stick to its plan of interest rate cuts this year. It even pushed back market expectations of only 2 rate cuts this year. As per CME FedWatch tool traders are now pricing in a 70% probability that Fed will begin cutting rates in June, up from 67.4% as day ago. Meanwhile, sharp upside may be capped on rise in risk appetite in the global markets and release of strong economic data
- MCX Gold April prices is likely to rise towards 66,350 level as long as it stays above 65,650 levels
- MCX Silver May is expected is expected to follow gold and rise back towards 76,000 level as long as it sustains above 74,600 level.

Base Metal Outlook

- Copper prices are expected to trade with the positive bias buoyed by optimistic global market sentiments and persistent decline in copper stocks at LME registered warehouses. Market sentiments improved after US Federal Reserve hinted that it was on course for 3 interest rate cuts in 2024, SNB dialed back tighter monetary policy and BOE Governor Andrew Bailey said economy is moving towards the point where central bank can start cutting interest rates. Lowering borrowing cost brightened demand outlook for industrial metals. Meanwhile, investors will remain cautious ahead of slew of economic data from major economies
- MCX Copper is expected to move north towards 765 level as long as it stays above 750 level.
- Aluminum is expected to rise back towards 206 level as long as it stays above 204 level.

Energy Outlook





Daily Commodity Pivot Levels						
Commodity	S2	S1	Pivot	R1	R2	
Gold	65237	65713	66328	66804	67419	
Silver	72330	73706	76014	77390	79698	
Copper	735.1	746.3	755.1	766.3	775.1	
Aluminium	203.6	204.3	205.1	205.8	206.6	
Zinc	217.0	218.2	219.8	221.0	222.7	
Lead	170.8	173.1	175.7	178.0	180.6	
Crude Oil	6622	6677	6746	6801	6870	
Nat Gas	136	138	140	142	145	

Energy Outlook

- NYMEX Crude oil is expected to slip further towards \$79.50 level on firm dollar and hopes for ceasefire in Gaza. US is set to table UN draft resolution demanding an immediate ceasefire in Gaza. Meanwhile, sharp downside may be cushioned on optimistic global market sentiments and Ukrainian attacks on Russian refineries. Additionally, major central banks like US Fed and BOE signaled rate cuts this year and SNB became first major central bank to dial back tighter monetary policy, lower rates could boost economic growth and increase demand for oil
- MCX Crude oil April is likely to dip towards 6600 levels as long as it trades below 6850 levels.
- MCX Natural gas April is expected to slid further towards 147 levels as long as it stays below 158 levels as weekly EIA inventory report showed that US natural gas inventories are abundant.

Daily Currency Pivot Levels					
Futures	S2	S1	Pivot	R1	R2
US\$INR (Mar)	83.00	83.06	83.11	83.18	83.22
US\$INR (Apr)	83.06	83.13	83.18	83.25	83.30
EURINR (Mar)	90.33	90.53	90.73	90.92	91.12
EURINR (Apr)	90.51	90.69	90.88	91.05	91.24
GBPINR (Mar)	105.46	105.75	106.04	106.32	106.61
GBPINR (Apr)	105.85	105.98	106.17	106.31	106.50
JPYINR (Mar)	54.80	54.95	55.12	55.27	55.44
JPYINR (Apr)	55.18	55.34	55.51	55.67	55.83

Key Parameters



Major Currency Pairs					
Currencies	Close	Pvs. Close	% Change		
DXY	104.01	103.39	0.60%		
US\$INR	83.15	83.17	-0.02%		
EURUSD	1.0860	1.0922	-0.57%		
EURINR	90.76	90.15	0.68%		
GBPUSD	1.2658	1.2785	-0.99%		
GBPINR	106.20	105.56	0.61%		

	10 year government - (Global Bonds	Yields
Country	Close	Pvs. Close	Change
India	7.048	7.091	-0.043
US	4.267	4.273	-0.0059
Germany	2.405	2.432	-0.027
UK	3.995	4.016	-0.021
Japan	0.741	0.741	0

US Crude Stocks Change (Barrels)					
Release Date	Time (IST)	Actual	Forecast		
3/20/2024	8:00 PM	-2.0M.	-0.9M		
3/13/2024	8:00 PM	-1.5M	0.9M		
3/6/2024	9:00 PM	1.4M	2.4M		
2/28/2024	9:00 PM	4.2M	3.1M		
2/22/2024	9:30 PM	3.5M	3.9M		
2/14/2024	9:00 PM	12.0M	3.3M		
2/7/2024	9:00 PM	5.5M	1.7M		

LM	E Warehouse Sto	ocks (Tonnes)	
Commodity	Current Stock	Change in Stock	% Change
Copper	111325	-1000	-0.89%
Aluminium	564050	-2275	-0.40%
Zinc	272925	2400	0.89%
Lead	267775	700	0.26%
Nickel	77640	-114	-0.15%

Economic Calendar



Date & Time (IST)	Country	Data & Events	Actual	Expected	Previous	Impact
Monday, March 18, 2024						
7:30 AM	China	Industrial Production y/y	7.00%	-	6.80%	High
3:30 PM	Europe	Final CPI y/y	2.60%	-	2.60%	Medium
Tuesday, March 19, 2024						
Tentative	Japan	BOJ Policy Rate	0.10%	-0.10%	-0.10%	High
3:30 PM	Europe	German ZEW Economic Sentiment	31.70	20.60	19.90	Medium
6:00 PM	US	Building Permits	1.52M	1.5M	1.47M	Medium
Wednesday, March 20, 2024						
6:45 AM	China	5-y Loan Prime Rate	3.95%	3.95%	3.95%	High
3:30 PM	UK	CPI y/y	3.40%	3.50%	4.00%	High
8:00 PM	US	Crude Oil Inventories	(-2.0)M	(-0.9)M	(-1.5)M	Medium
11:30 PM	US	Federal Funds Rate	5.50%	5.50%	5.50%	High
11:30 PM	US	FOMC Economic Projections	-	-	-	
Thursday, March 21, 2024						
2:30 PM	Europe	Flash Manufacturing PMI	45.7	47	46.5	High
2:30 PM	Europe	Flash Services PMI	51.1	50.5	50.2	High
5:30 PM	UK	Official Bank Rate	5.25%	5.25%	5.25%	High
6:00 PM	US	Unemployment Claims	210k	212k	209K	High
7:15 PM	US	Flash Manufacturing PMI	52.5	51.8	52.2	High
7:15 PM	US	Flash Services PMI	51.7	52	52.3	High
8:00 PM	US	Natural Gas Storage	7B	5B	-40B	Medium
Friday, March 22, 2024						
12:30 PM	UK	Retail Sales m/m		-	3.4%	High
2:30 PM	Europe	German ifo Business Climate		-	85.5	Medium





Pankaj Pandey Head – Research pankaj.pandey@icicisecurities.com

ICICI Direct Research Desk,

ICICI Securities Limited,

Third Floor, Brillanto House,

Road No 13, MIDC,

Andheri (East)

Mumbai – 400 093

research@icicidirect.com

8

Disclaimer



I/We, Jay Thakkar MBA (Finance), Raj Deepak Singh BE, MBA (Finance), Saif Mukadam BSc, MMS (Finance), Anup Sahu BSc, MBA (Finance) Research Analysts, authors and the names subscribed to this report, hereby certify that all of the views expressed in this research report accurately reflect our views about the subject issuer(s) or view(s) in this report, the also certify that no part of our compensation was, is, or will be directly or indirectly or indirectly related to the specific recommendation(s) or view(s) in this report have above mentioned and view or traceived any compensation from the componies mentioned in the report in the preceding twelve months and do not serve an officer, director or employee of the componies mentioned in the report in the

Terms & conditions and other disclosures:

ICICI Securities Limited (ICICI Securities) is a full-service, integrated investment banking and is, inter alia, engaged in the business of stock brokering and distribution of financial products.

ICICI Securities is Sebi registered stock broker, merchant banker, investment adviser, portfolio manager and Research Analyst. ICICI Securities is registered with Insurance Regulatory Development Authority of India Limited (IRDAI) as a composite corporate agent and with PFRDA as a Point of Presence. ICICI Securities Limited Research Analyst SEBI Registration Number – INH000000990. ICICI Securities Limited SEBI Registration is INZ000183631 for stock broker. Registered Office Address: ICICI Venture House, Appasaheb Marathe Marg, Prabhadevi, Mumbai – 400 025. CIN: L67120MH1995PLC086241, Tel: (91 22) 6807 7100. ICICI Securities is a subsidiary of ICICI Bank which is India's largest private sector bank and has its various subsidiaries engaged in businesses of housing finance, asset management. Iffe insurance, general insurance, energl insurance, energl insurance.

Investments in securities market are subject to market risks. Read all the related documents carefully before investing.

Registration granted by Sebi and certification from NISM in no way guarantee performance of the intermediary or provide any assurance of returns to investors. None of the research recommendations promise or guarantee any assured, minimum or risk-free return to the investors.

Name of the Compliance officer (Research Analyst): Mr. Atul Agrawal
Contact number: 022-40701000 E-mail Address: complianceofficer@icicisecurities.com

For any queries or grievances: Mr. Prabodh Avadhoot Email address: headservicequality@icicidirect.com Contact Number: 18601231122

ICICI Securities is one of the leading merchant bankers/ underwriters of securities and participate in virtually all securities trading markets in India. We and our associates might have investment banking and other business relationship with a significant percentage of companies covered by our Investment Research Department. ICICI Securities and its analysts, persons reporting to analysts and their relatives are generally prohibited from maintaining a financial interest in the securities or derivatives of any companies that the analysts cover.

Recommendation in reports based on technical and derivative analysis centre on studying charts of a stock's price movement, outstanding positions, trading volume etc as opposed to focusing on a company's fundamentals and, as such, may not match with the recommendation in fundamental reports. Investors may visit icicidirect.com to view the Fundamental and Technical Research Reports.

Our proprietary trading and investment businesses may make investment decisions that are inconsistent with the recommendations expressed herein.

The information and opinions in this report have been prepared by ICICI Securities and are subject to change without any notice. The report and information contained herein is strictly confidential and meant solely for the selected recipient and may not be altered in any way, transmitted to, copied or distributed, in part or in whole, to any other person or to the media or reproduced in any form, without prior written consent of ICICI Securities. While we would endeavour to update the information herein on a reasonable basis, ICICI Securities is under no obligation to update or keep the information current. Also, there may be regulatory, compliance or other reasons that may prevent ICICI Securities from doing so. Non-rated securities indicate that rating on a particular security has been suspended temporarily and such suspension is in compliance with applicable regulations and/or ICICI Securities policies, in circumstances where ICICI Securities might be acting in an advisory capacity to this company, or in certain other circumstances.

This report is based on information obtained from public sources and sources believed to be reliable, but no independent verification has been made nor is its accuracy or completeness guaranteed. This report and information herein is solely for informational purpose and shall not be used or considered as an offer document or solicitation of offer to buy or sell or subscribe for securities or other financial instruments. Though disseminated to all the customers simultaneously, not all customers may receive this report as a seme time. ICICI Securities will not treat recipients as customers by virtue of their receiving this report. Nothing in this report constitutes investment, legal, accounting and tax advice or a representation that any investments or strategy is suitable or propriate to your specific circumstances. The securities discussed and opinions expressed in this report may not be suitable for all investors, who must make their own investment deicisions, based on their own investment objectives, financial positions and needs of specific recipient. This may not be taken in substitution for the exercise of independent judgment by any recipient. The recipient should independently evaluate the investment risks. The value and return on investment may vary because of changes in interest rates, foreign exchange rates or any other reason. ICICI Securities accepts no liabilities whatsoever for any loss or damage of any kind arising out of the use of this report. Past performance is not necessarily a guide to future performance. Investors are advised to see Risk Disclosure Document to understand the risks associated before investing in the securities markets. Actual results may differ materially from those set forth in projections. Forward-looking statements are not predictions and may be subject to change without notice.

ICICI Securities or its associates might have managed or co-managed public offering of securities for the subject company or might have been mandated by the subject company for any other assignment in the past twelve months.

ICICI Securities or its associates might have received any compensation from the companies mentioned in the report during the period preceding twelve months from the date of this report for services in respect of managing or co-managing public offerings, corporate finance, investment banking or merchant banking, brokerage services or other advisory service in a merger or specific transaction.

ICICI Securities or its associates might have received any compensation for products or services other than investment banking or merchant banking or brokerage services from the companies mentioned in the report in the past twelve months.

ICICI Securities encourages independence in research report preparation and strives to minimize conflict in preparation of research report. ICICI Securities or its analysts did not receive any compensation or other benefits from the companies mentioned in the report or third party in connection with preparation of the research report. Accordingly, neither ICICI Securities nor Research Analysts and their relatives have any material conflict of interest at the time of publication of this report.

Compensation of our Research Analysts is not based on any specific merchant banking, investment banking or brokerage service transactions.

ICICI Securities or its subsidiaries collectively or Research Analysts or their relatives do not own 1% or more of the equity securities of the Company mentioned in the report as of the last day of the month preceding the publication of the research report.

Disclaimer



Since associates of ICICI Securities and ICICI Securities as an entity are engaged in various financial service businesses, they might have financial interests or actual/ beneficial ownership of one percent or more or other material conflict of interest in various companies including the subject company/companies mentioned in this report.

ICICI Securities may have issued other reports that are inconsistent with and reach different conclusion from the information presented in this report.

Neither the Research Analysts nor ICICI Securities have been engaged in market making activity for the companies mentioned in the report.

We submit that no material disciplinary action has been taken on ICICI Securities by any Regulatory Authority impacting Equity Research Analysis activities.

This report is not directed or intended for distribution to, or use by, any person or entity who is a citizen or resident of or located in any locality, state, country or other jurisdiction, where such distribution, publication, availability or use would be contrary to law, regulation or which would subject ICICI Securities and affiliates to any registration or licensing requirement within such jurisdiction. The securities described herein may or may not be eligible for sale in all jurisdictions or to certain category of investors. Persons in whose possession this document may come are required to inform themselves of and to observe such restriction.