

November 17, 2023

Daily Currency & Commodities Outlook

Daily Recommendations								
Commodity/Index	Expiry	Action	Entry	Target	Stop Loss	Time Frame		
Copper	November	Sell	709.5-710	702	714	Intraday		
USDINR	November	Sell	83.25-83.26	83.10	83.36	Intraday		

Research Analysts

Daily Snapshot



News and Developments

- Spot gold prices rose more than 1% yesterday amid soft dollar and decline in US treasury yields after data showed number of Americans filling new claims for unemployment benefits increased more than expected last week, cementing expectations that Fed would pause its rate hiking cycle
- Jobless claims increased by 13000 to 231K for the week ended 11th November.
- As per CME Fedwatch tool expectations for Fed to keep rate steady at the next meeting fell to 99.7% from 100% a day ago while, prospects of rate cut by 25bps in May 2024 meeting increased to 48.6% from 46.5% a day ago
- Yield on benchmark US 10-year treasury note slip to 4.437% and 2-year treasury yield, which typically moves in step with interest rate expectations edged higher to 4.840%. Yields edged lower after weekly jobless claims rose more than expected last week, signifying a cooling labor market that could prompt the Federal Reserve to cut interest rates in early 2024
- Crude oil prices fell more than 4% yesterday amid bigger than expected rise in US crude oil inventories along with mounting worries about global oil demand following weak data from the US and Asia.
- Copper prices retreated on worries about demand in China. Further, as per media report rising mine production may fuel global copper surplus of 112,000 tons this year, climbing to 302,500 tons in 2024
- Zinc prices came under pressure after stocks in LME warehouses nearly doubled to 133,200 tons after months of declines

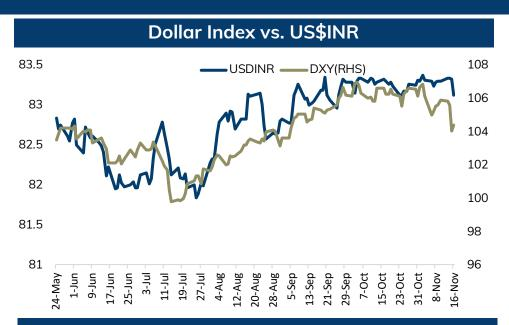
Price Performance							
Commodity	LTP (₹)	Change	LTP (\$)	Change			
Gold	60722	1.02%	1980.90	1.07%			
Silver	73360	1.37%	23.75	1.30%			
Copper	708.8	-0.44%	8220.00	-0.55%			
Aluminium	204.3	-0.87%	2215.50	-0.76%			
Zinc	228.2	-1.93%	2576.00	-3.01%			
Lead	189.7	0.61%	2283.00	1.65%			
WTI Crude Oil	6026	-6.20%	72.90	-4.90%			
US Nat Gas	254.5	-5.78%	3.06	-4.01%			

Domestic Currencies							
Futures	Close	% Change	Open Interest	Change in OI	Volume	Change in Vol	
USDINR (27th Oct)	83.24	0.14%	5141341	-86825	1172325	-2092542	
EURINR (27th oct)	90.34	0.07%	153088	14622	151888	-110834	
GBPINR (27th Oct)	103.26	-0.29%	162364	-26287	239003	-149790	

Daily Strategy Follow-up							
Commodity/Index	Expiry	Action	Entry	Target	Stoploss	Comment	
Crude Oil	December	Sell	6480-6500	6300	6600	Not Initiated	
USDINR	November	Sell	83.28-83.29	83.10	83.40	Not Initiated	

Currency Outlook







Rupee Outlook

- Rupee lost its strength and settled near 83.24 amid persistent capital outflows from the domestic markets. However, the losses got restricted as RBI continued to prevent the rupee from falling below 83.30
- Rupee is expected to appreciate towards the 83.00 mark amid correction in the dollar and falling crude oil prices. The weaker set of economic numbers from the US could weigh on the dollar. USDINR is likely to move back towards 83.00 mark, as long as it stays under 83.30. Only move below 83.00 it would open the doors towards 82.80.

Euro and Pound Outlook

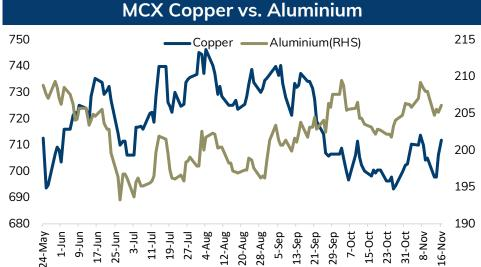
- The Euro edged higher on Thursday amid weakness in the dollar. The pair is likely to find support near 1.0820 and move higher towards 1.09 amid softness in the dollar. Meanwhile, traders will eye on key inflation numbers from the Euro zone and comments from the ECB President to get more clarity on the future rate path. EURINR is likely to find the floor near 90.00 and move higher towards 90.70.
- Pound scaled back above the 1.24 mark amid correction in the dollar. The pair is expected to rise towards 1.2470 as long as it holds above 1.2370. Expectation of improved retail sales number could support the pair to regain its strength. GBPINR is expected to hold 103.00 and move higher towards 103.80.

Source: Bloomberg, Reuters, ICICI Direct Research

Metal's Outlook







Bullion Outlook

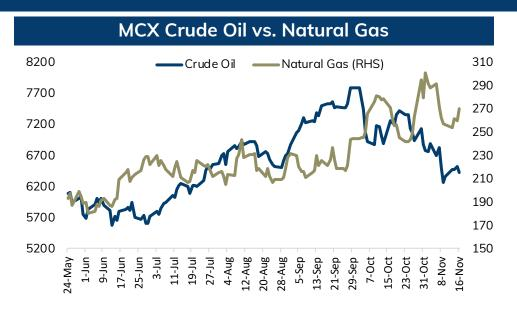
- Spot gold is likely to rise further towards \$1992 level as long as it sustains above \$1972 levels amid weak dollar and decline in US treasury yields across curve. Dollar and yields will tumble further as recent CPI and PPI data from US signaled that price pressure is ebbing and Job data showed a cooling labor market, cementing expectation that US Fed is done with hiking interest rates and may go for rate cut in early 2024. Additionally, demand for safe haven may increase on ongoing tension in Middle Fast.
- MCX Gold prices is likely to move north towards 61,100 level as long as it trades above the support level of 60,400 levels
- MCX Silver is expected to rise towards 74,200 level as long as it sustains above 72,600 level.

Base Metal Outlook

- Copper prices are expected to trade with negative bias amid weak global market sentiments and as worries about demand in top metals consumer China was reinforced after new home prices fall for a fourth month in October. Additionally, prices may slip on expectation of disappointing housing data from US
- MCX Copper is likely to dive towards 702 level, as long as it stays below 714 level. A move below 702 would open the doors towards 698 levels.
- MCX aluminium is expected to move down towards 203.0 level as long as it stays below 205.50 level

Energy Outlook





Daily Commodity Pivot Levels						
Commodity	S 2	S 1	Pivot	R1	R2	
Gold	59111	59917	60915	61721	62719	
Silver	71286	72323	73039	74076	74792	
Copper	703.4	706.1	710.0	712.7	716.5	
Aluminium	202.6	203.4	204.8	205.7	207.1	
Zinc	224.8	226.5	229.0	230.7	233.1	
Lead	186.9	188.3	189.3	190.7	191.6	
Crude Oil	5757	5891	6135	6269	6513	
Nat Gas	242	248	260	266	278	

Energy Outlook

- NYMEX Crude oil is expected to find the support near \$72.00 and move north towards \$74.50 levels on weak dollar and fears over supply disruption due to rising conflict in Middle east. Additionally, market participants speculate that Saudi Arabia and Russia may extend its voluntary output cut beyond December 2023. Meanwhile, sharp upside may be capped on concerns over waning demand in the US & China and rising inventories. MCX Crude oil is likely to find support near 5950 levels move north towards 6250 levels.
- MCX Natural gas is expected to slip towards 248 level as long as it trades below 260 level as EIA reports a 60 Bcf increase in underground storage last week, above expectations for 38 Bcf rise

Daily Currency Pivot Levels						
Futures	S2	S1	Pivot	R1	R2	
US\$INR (Nov)	83.14	83.19	83.22	83.27	83.30	
US\$INR (Dec)	83.16	83.23	83.26	83.33	83.36	
EURINR (Nov)	90.00	90.17	90.29	90.46	90.58	
EURINR (Dec)	90.16	90.32	90.43	90.60	90.71	
GBPINR (Nov)	102.88	103.07	103.18	103.37	103.48	
GBPINR (Dec)	102.95	103.13	103.23	103.41	103.52	
JPYINR (Nov)	55.04	55.11	55.16	55.23	55.27	
JPYINR (Dec)	55.38	55.43	55.47	55.52	55.55	

Key Parameters



Major Currency Pairs						
Currencies	Close	Pvs. Close	% Change			
DXY	104.35	104.39	-0.04%			
US\$INR	83.24	83.15	0.11%			
EURUSD	1.0852	1.0848	0.04%			
EURINR	90.33	90.24	0.10%			
GBPUSD	1.2414	1.2416	-0.02%			
GBPINR	103.23	103.62	-0.38%			

10 year government - Global Bonds Yields						
Country	Close	Pvs. Close	Change			
India	7.235	7.220	0.015			
US	4.436	4.531	-0.0959			
Germany	2.590	2.644	-0.054			
UK	4.151	4.227	-0.076			
Japan	0.791	0.802	-0.011			

US Crude Stocks Change (Barrels)							
Release Date	Time (IST)	Actual	Forecast				
11/15/2023	8:00 PM	3.6M	2.5M				
11/1/2023	8:00 PM	0.8M	1.5M				
10/25/2023	8:00 PM	1.4M	-0.5M				
10/18/2023	8:00 PM	-4.5M	-0.5M				
10/12/2023	8:00 PM	10.2M	-0.4M				
10/4/2023	8:00 PM	-2.2M	-0.1M				
9/27/2023	8:00 PM	-2.2M	-0.7M				

LME Warehouse Stocks (Tonnes)						
Commodity	Current Stock	Change in Stock	% Change			
Copper	181950	-2300	-1.25%			
Aluminium	483800	-2025	-0.42%			
Zinc	133200	65075	95.52%			
Lead	135925	600	0.44%			
Nickel	44262	750	1.72%			

Economic Calendar



Date & Time (IST)	Country	Data & Events	Actual	Expected	Previous	Impact
Monday, November 13, 2023						
5:30 PM	IND	Inflation Rate YoY	4.87%	5.20%	5.02%	High
Tuesday, November 14, 2023						
12:30 PM	UK	Claimant Count Change	17.8K	15.0K	20.4K	High
12:30 PM	UK	Average Earnings Index 3m/y	7.9%	7.4%	8.1%	Medium
3:30 PM	Europe	Flash GDP q/q	-0.1%	-0.1%	-0.1%	Medium
3:30 PM	Europe	German ZEW Economic Sentiment	9.8	4.9	-1	Medium
7:00 PM	US	CPI y/y	3.2%	3.3%	3.7%	High
Wednesday, November 15, 20	23					
7:30 AM	China	Industrial Production y/y	4.60%	4.5%	4.5%	High
7:30 AM	China	Retail Sales y/y	7.6%	7.1%	5.5%	Medium
12:30 PM	UK	CPI y/y	4.60%	4.70%	6.70%	High
3:30 PM	Europe	Industrial Production m/m	-1.10%	-0.90%	0.60%	Medium
7:00 PM	US	Retail Sales m/m	-0.1%	-0.3%	0.7%	High
7:00 PM	US	PPI m/m	-0.5%	0.1%	0.5%	High
7:00 PM	US	Empire State Manufacturing Index	9.1	-3.30	-4.60	High
9:00 PM	US	Crude oil Inventories	3.6M	2.5M	13.9M	Medium
Thursday, November 16, 2023						
7:00 PM	US	Unemployment Claims	231k	221k	217k	High
7:00 PM	US	Philly Fed Manufacturing Index	-5.9	-10.4	-9	Medium
7:45 PM	US	Industrial Production m/m	-0.6%	-0.4%	0.1%	Medium
Friday, November 17, 2023						
12:30 PM	UK	Retail Sales m/m		-	-0.9%	High
3:30 PM	Europe	Final CPI y/y		-	2.9%	Medium
7:00 PM	US	Building Permits		-	1.47M	Medium





Pankaj Pandey Head – Research pankaj.pandey@icicisecurities.com

ICICI Direct Research Desk,

ICICI Securities Limited,

Third Floor, Brillanto House,

Road No 13, MIDC,

Andheri (East)

Mumbai – 400 093

research@icicidirect.com

Disclaimer



I/We, , Raj Deepak Singh BE, MBA (Finance), Saif Mukadam BSc, MMS (Finance), Anup Sahu BSc, MBA (Finance) Research Analysts, authors and the names subscribed to this report, hereby certify that all of the views expressed in this research report accurately reflect our views about the subject issuer(s) or securifies. We also certify that no part of our compensation was, is, or will be directly or indirectly related to the specific recommendation(s) or view(s) in this report. It is also confirmed that above mentioned Analysts of this report have not received any compensation from the companies mentioned in the report.

Terms & conditions and other disclosures:

ICICI Securities Limited (ICICI Securities) is a full-service, integrated investment banking and is, inter alia, engaged in the business of stock brokering and distribution of financial products.

ICICI Securities is Sebi registered stock broker, merchant banker, investment adviser, portfolio manager and Research Analyst. ICICI Securities is registered with Insurance Regulatory Development Authority of India Limited (IRDAI) as a composite corporate agent and with PFRDA as a Point of Presence. ICICI Securities Limited Research Analyst SEBI Registration Number – INH000000990. ICICI Securities Limited SEBI Registration is INZ000183631 for stock broker. Registered Office Address: ICICI Venture House, Appasaheb Marathe Marg, Prabhadevi, Mumbai - 400 025. CIN: L67120MH1995PLC086241, Tel: (91 22) 6807 7100. ICICI Securities is a subsidiary of ICICI Bank which is India's largest private sector bank and has its various subsidiaries engaged in businesses of housing finance, asset management, life insurance, general insurance, venture capital fund management, etc. ("associates"), the details in respect of which are available on www.icicibank.com.

Investments in securities market are subject to market risks. Read all the related documents carefully before investing.

Registration granted by Sebi and certification from NISM in no way guarantee performance of the intermediary or provide any assurance of returns to investors. None of the research recommendations promise or guarantee any assured, minimum or risk-free return to the investors.

Name of the Compliance officer (Research Analyst): Mr. Atul Agrawal Contact number: 022-40701000 E-mail Address: complianceofficer@icicisecurities.com

For any queries or grievances: Mr. Prabodh Avadhoot Email address: headservicequality@icicidirect.com Contact Number: 18601231122

ICICI Securities is one of the leading merchant bankers/ underwriters of securities and participate in virtually all securities trading markets in India. We and our associates might have investment banking and other business relationship with a significant percentage of companies covered by our Investment Research Department. ICICI Securities and its analysts, persons reporting to analysts and their relatives are generally prohibited from maintaining a financial interest in the securities or derivatives of any companies that the analysts cover.

Recommendation in reports based on technical and derivative analysis centre on studying charts of a stock's price movement, outstanding positions, trading volume etc as opposed to focusing on a company's fundamentals and, as such, may not match with the recommendation in fundamental reports. Investors may visit icicidirect.com to view the Fundamental and Technical Research Reports.

Our proprietary trading and investment businesses may make investment decisions that are inconsistent with the recommendations expressed herein.

The information and opinions in this report have been prepared by ICICI Securities and are subject to change without any notice. The report and information contained herein is strictly confidential and meant solely for the selected recipient and may not be altered in any way, transmitted to, copied or distributed, in part or in whole, to any other person or to the media or reproduced in any form, without prior written consent of ICICI Securities. While we would endeavour to update the information herein on a reasonable basis, ICICI Securities is under no obligation to update or keep the information current. Also, there may be regulatory, compliance or other reasons that may prevent ICICI Securities indicate that rating on a particular security has been suspended temporarily and such suspension is in compliance with applicable regulations and/or ICICI Securities policies, in circumstances where ICICI Securities might be acting in an advisory capacity to this company, or in certain other circumstances.

This report is based on information obtained from public sources and sources believed to be reliable, but no independent verification has been made nor is its accuracy or completeness guaranteed. This report and information herein is solely for informational purpose and shall not be used or considered as an offer document or solicitation of offer to buy or sell or subscribe for securities or other financial instruments. Though disseminated to all the customers simultaneously, not all customers may receive this report at the same time. ICICI Securities or other financial instruments. Though disseminated to all the customers may receive this report at the same time. ICICI Securities or a representation that any investment or strategy is suitable or appropriate to your specific circumstances. The securities discussed and this report constitutes investment, legal, accounting and tax advice or a representation that any investment or strategy is suitable or appropriate to your specific circumstances. The securities discussed and sets of successful successful and investment decisions, based on their own investment objectives, financial positions and needs of specific recipient. This may not be taken in substitution for the exercise of independent judgment by any recipient. The recipient should independently evaluate the investment risks. The value and return on investment may vary because of changes in interest rates, foreign exchange rates or any other reason. ICICI Securities accepts no liabilities whatsoever for any loss or damage of any kind arising out of the use of this report. Past performance is not necessarily a guide to future performance. Investors are advised to see Risk Disclosure Document to understand the risks associated before investing in the securities markets. Actual results may differ materially from those set forth in projections. Forward-looking statements are not predictions and may be subject to change without notice.

ICICI Securities or its associates might have managed or co-managed public offering of securities for the subject company or might have been mandated by the subject company for any other assignment in the past twelve months.

ICICI Securities or its associates might have received any compensation from the companies mentioned in the report during the period preceding twelve months from the date of this report for services in respect of managing or co-managing public offerings, corporate finance, investment banking or merchant banking, brokerage services or other advisory service in a merger or specific transaction.

ICICI Securities or its associates might have received any compensation for products or services other than investment banking or merchant banking or brokerage services from the companies mentioned in the report in the past twelve months.

ICICI Securities encourages independence in research report preparation and strives to minimize conflict in preparation of research report. ICICI Securities or its associates or its analysts did not receive any compensation or other benefits from the companies mentioned in the report or third party in connection with preparation of the research report. Accordingly, neither ICICI Securities nor Research Analysts and their relatives have any material conflict of interest at the time of publication of this report.

Compensation of our Research Analysts is not based on any specific merchant banking, investment banking or brokerage service transactions.

ICICI Securities or its subsidiaries collectively or Research Analysts or their relatives do not own 1% or more of the equity securities of the Company mentioned in the report as of the last day of the month preceding the publication of the research report.

Disclaimer



Since associates of ICICI Securities and ICICI Securities as an entity are engaged in various financial service businesses, they might have financial interests or actual/ beneficial ownership of one percent or more or other material conflict of interest in various companies including the subject company/companies mentioned in this report.

ICICI Securities may have issued other reports that are inconsistent with and reach different conclusion from the information presented in this report.

Neither the Research Analysts nor ICICI Securities have been engaged in market making activity for the companies mentioned in the report.

We submit that no material disciplinary action has been taken on ICICI Securities by any Regulatory Authority impacting Equity Research Analysis activities.

This report is not directed or intended for distribution to, or use by, any person or entity who is a citizen or resident of or located in any locality, state, country or other jurisdiction, where such distribution, publication, availability or use would be contrary to law, regulation or which would subject ICICI Securities and affiliates to any registration or licensing requirement within such jurisdiction. The securities described herein may or may not be eligible for sale in all jurisdictions or to certain category of investors. Persons in whose possession this document may come are required to inform themselves of and to observe such restriction.