



Key Indices Update

Indices	Close	Change (%)
Nifty	22212.70	0.02 🛭
Sensex	73142.80	لا 0.02
Midcap	49279.55	0.31 🗷
Smallcap	16175.20	0.38 7

Trend Strength Indicator

Nifty 50 Stocks above 200 EMA	NSE Advance / Decline
42	1313/1128

Key Data

Data	Current	Previous
Dow Jones	39,131.5	39,069.1
U.S. Dollar Index	103.98	103.94
Brent Crude (USD/BBL)	80.72	81.62
US 10Y Bond Yield (%)	4.26	4.25
India 10Y Bond Yield (%)	7.08	7.06

Sectoral Data

Sector	Close	Change (%)
Banking	46778.00	ע 0.30
Auto	20581.20	لا 0.02
Energy	39541.65	ע 0.12
Finservice	22467.30	0.21 7
FMCG	54370.45	ע 0.09
IT	37987.90	لا 0.37
Media	2167.15	1.50 🗷
Metal	8048.80	0.26 كا
Pharma	19025.75	0.30 7
Realty	916.30	0.73 🗷

FIIs F&O Data

Sector	Buy/Sell	Change in OI
Index Futures	-135.67	-2.30%
Index Options	-6391.01	35.38%
Stock Futures	3495.88	-0.09%
Stock Options	734.98	0.07%

FII & DII Cash Segment (₹ in cr)

Category	Amount	MTD	YTD
FII	1276	-16376	-52354
DII	177	22114	48857

Fundamental

Refer Page 02

FEB 26, **2024**

Stock for Investment

Stock Name	Sector	*CMP (₹)	^TP (₹)	Upside
M&MFIN	NBFC	293	336	14.7%
^Time horizon - 9-12 Months			*CI	MP as on Feb 23, 2024

Top News

- + Infibeam Avenues announces investment of USD 10mn for the acquisition of a 20% strategic stake in XDuce.
- + Max Healthcare informed that it has approved acquisition of land parcel allotted through e-auction measuring ~ 21,946 sq. meter Uttar Pradesh.

Technical

Refer Page 03-04

- + Nifty took a breather on Friday and ended almost unchanged amid mixed cues.
- + On the sectoral front **realty and pharma** edged higher while **metal and IT** closed in the red.
- + Indications are in the favor of **prevailing uptrend to continue** thus traders should use **intermediate dips** to add **quality stocks**.
- → Stock of the Day IRCTC.

Derivatives

Refer Page 05-06

- + A **subdued activity** by FIIs in index futures but they **bought** stock futures worth INR 3496 cr.
- + Banknifty futures **added** 1.6% in its OI whereas Nifty futures reduced to the tune of a percent.
- + Nifty 22,200-250-300 straddle **added noticeable** OI with other strikes also seeing some; PCR-OI at 1.02.
- + Longs formed in ASTRAL, INDHOTEL, IDEA, ABCAPITAL & JUBLFOOD.
- + Short formations seen in names like CANBK, INDIACEM, MUTHOOTFIN & FEDERALBNK.





Fundamental

Top News

01

RITES has **received a formal Letter of Intent** towards appointment of project management consultant for the "Infrastructure development of **permanent campus of IIT Bhubaneswar** at Argul, Jatni, Khurda, Odisha" from IIT-Bhubaneswar.

- 02
- **Infibeam Avenues** announces **investment of USD 10mn** for the **acquisition of a 20% strategic** stake **in XDuce**, a renowned enterprise Application and AI development company based in the **United States**. With this it would penetrate the US Markets with **CCAvenue Payment Gateway** and **PhroneticAI solutions**.
- 03
- **Zydus Lifesciences** has **received** the **WHO prequalification** approval for the API and formulation of the key drug to treat **Leishmaniasis**, **'Miltefosine'**. With this, **Miltefosine** will be **added** to **WHO's pre-qualification list** which will enable larger access to the drug globally.
- 04
- Max Healthcare informed that the board of directors has approved acquisition of land parcel allotted through e-auction measuring ~ 21,946 sq. meter, on freehold basis, located in Lucknow, Uttar Pradesh for an amount of ~Rs 167cr. This has potential to develop a ~ 500 bedded Hospital with a built-up area of ~ 8 Lakh Sq. feet.
- 05

Shakti Pumps (India) Itd announced that it has received **3rd work order under the KUSUM-3 scheme** from **Haryana Renewable Energy Department** for 2,443 pumps. The total amount of the work order is for around **Rs 84.3cr** (inclusive of GST).

Stock for Investment

Mahindra & Mahindra Financial Services Ltd.

Stock Symbol	M&MFIN
Sector	NBFC
*CMP (₹)	293
^Target Price (₹)	336
Upside	14.7%
*CMP as on Feb 23, 2024	

- M&M Financial services is a multi-product NBFC which specializes in new and pre-owned auto and utility vehicles, tractors and SME financina.
- During Q3FY24, its net interest income increased by 8.1% QoQ/18% YoY along with AuM growth of 3.5% QoQ/25.5% YoY which was led by auto/UV finance and commercial vehicles. Margins improved by 30bps QoQ/60bps YoY.
- + The company has been diversifying its vehicle finance book by investing in used vehicle finance and engaging into strategic partnership with online players. The asset quality has improved along with improving collection efficiencies.
- + Going forward, we remain **positive** on the company as it has seen **healthy growth** in **AuM**. The company **expects margins** to **improve** as the **cost of borrowings stabilizes**.
- + Financially, we expect NII/PPOP/PAT to increase by 21.6%/12.8%/10.3% CAGR over FY23-26E and maintain Buy with a target price of Rs 336.

^Time horizon - 9-12 Months





Technicals

Normal pause after sharp upmove. Accumulate on dips.

NIFTY	S1	S2	R1	R2
22212.70 🗵 4.75 (0.02%)	22100	21960	22300	22450



- Nifty took a breather on Friday and ended almost unchanged amid mixed cues.
- On the sectoral front realty and pharma edged higher while metal and IT closed in the red.
- Indications are in the favor of prevailing uptrend to continue thus traders should use intermediate dips to add quality stocks.
- Maintain a close watch on the global vindices; especially the US, and the vparticipation of the banking majors for cues on momentum.

BANKNIFTY	S1	\$2	RI	R2
46811.75 🗵 108.05 (0.23%)	46450	46200	47200	47400



- + Banking index opened on a positive note but witnessed profit booking in later half and closed near days low.
- Baring HDFC Bank, all other major banking stocks closed in red. Wherein SBIN and Indusin bank remained under pressure.
- + It is facing rejection around its previous gap down zone and 61.8 retracement line.
- Mixed trend with the private banking majors capping the upside momentum.
 Thus trader should avoid aggressive longs.





Technicals

Stock of the day	Recom.	СМР (₹)	Range*	SL	Target
IRCTC	BUY	964.85	963-966	940	1010



- + IRCTC has been in strong uptrend after registering a breakout from reversal price pattern.
- + After sharp surge, price took a breather finding support near its short term moving average suggests momentum in place.
- The stock has witnessed a breakout from brief range with strong volumes on the daily chart suggests bullish tone to continue.
- + We thus recommend creating fresh longs in the mentioned range.

entum Stocks	Midcap
	Ψ̈́

Name	Price	Price %
SONACOMS	649.25	5.92 🗷
KPIL	986.30	5.04 🗷
GREENPANEL	379.80	4.58 🗷
KPRMILL	749.95	4.23 🗷
WELCORP	565.85	4.12 7

Name	Price	Price %	-
IBULHSGFIN	207.00	9.67 🗷	Range Bred
INDUSTOWER	241.15	7.11 🗷	ge B reak
BEL	205.30	5.42 🗷	nge Breakou Breakdown
GODREJPROP	2468.85	3.41 🗷	/n (out,
COLPAL	2546.40	0.35 🗷	

K S	Name	Price	Price %
Gainers	IBULHSGFIN	207.00	9.67 🗷
-	IDEA	17.55	7.67 🗷
rop 5 F&O	INDUSTOWER	241.15	7.11 7
p 5	ASTRAL	2075.90	5.64 7
70	BEL	205.30	5.42 7

Name	Price	Price %	Top
BANKBARODA	268.85	2.45 🗵	0 5
IOC	175.85	2.14 🗵	F&O
HINDPETRO	527.60	لا 2.13	5
MFSL	930.20	צ 2.12	sers
TRENT	3885.80	ו.72 צ	Ľ

	Name	Price	Price %
Charts	GUJGASLTD	577.30	2.26 🗷
	INDUSTOWER	241.15	7.11 🗷
Bullish	IRCTC	964.85	3.12 🗷
Bu	SHRIRAMFIN	2445.45	2.10 🗷
	ZYDUSLIFE	923.25	2.10 🗷

Name	Price	Price %	
ASIANPAINT	2985.95	וע 1.04	Bea
COROMANDEL	1081.25	l.55 <u>u</u>	earish
DEEPAKNTR	2305.55	וב 1.54	Charts
MFSL	930.20	צו 2.12	rts
NAVINFLUOR	3150.70	1.36 🗵	



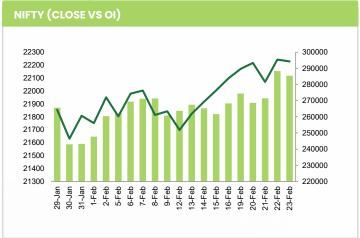


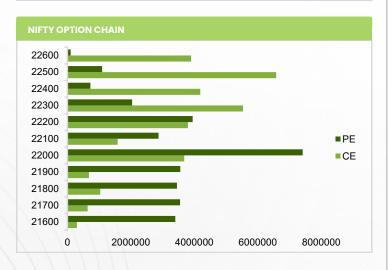
Derivatives

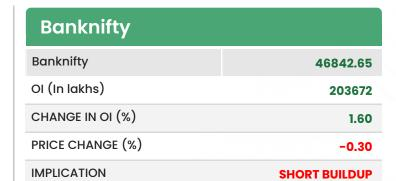
No major change in Index data. Expect Further Consolidation with Stock Specific Action.

Nifty	
Nifty	22228.85
OI (In contracts)	285436
CHANGE IN OI (%)	-1.00
PRICE CHANGE (%)	-0.10
IMPLICATION	LONG UNWINDING

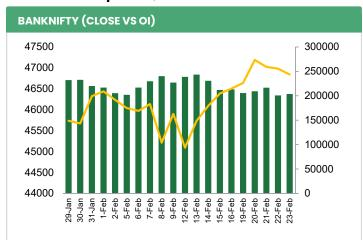
- Nifty futures closed below VWAP of 22,264 with reduction of 1% OI. 22,200-250-300 straddle added noticeable OI.
- Index witnessed a breather and ended on a flattish note. No major change in OI seen. On the sectoral front, a mixed participation was visible wherein REALTY & PHARMA edged higher whereas METAL & IT closed in red. With no major change in data points, we believe one should Continue Looking for BUYING THE DIPS. Its Prudent to Stick with that keeping 21,750 as a Stop.

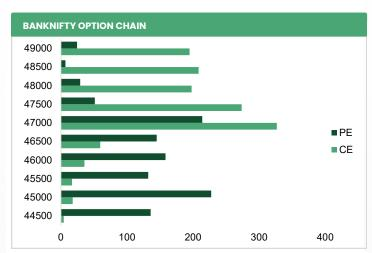






- → Banknifty futures closed below VWAP of 47,053 with addition of 1.6% OI. Meaningful OI addition seen in Near the Money calls.
- ★ Finding rejection at higher levels, Index ended marginally lower with addition of marginal OI. Barring HDFCBANK, all majors ended in red wherein SBIN & INDUSINDBK remained under pressure. With support at 46,600-700 is in place, we believe Index might consolidate and ultimately may resume its upward journey. Its Prudent to Look for BUYING ONLY THE DIPS with a Stop at 45,800.









Derivatives

	Symbol	Price	Price %	OI	OI %
	ASTRAL	2079.35	5.6	11167	27.7
	INDHOTEL	594	2.8	9297	14.2
)	IDEA	17.55	7.0	27741	8.5
	ABCAPITAL	187.35	1.2	12981	8.5
	JUBLFOOD	493.7	0.3	17747	7.2

Symbol	Price	Price %	OI	OI %
CANBK	580.6	-0.3	20307	19.5
OFSS	7904.35	-0.4	5139	11.9
INDIACEM	245.15	-1.6	7399	6.9
OBEROIRLTY	1368.3	-0.7	11015	6.0
FEDERALBNK	152.55	-0.9	19497	4.9

Stock Dynamics

- + **ASTRAL** added massive OI while trading indecisively for the 2nd straight day. Hold longs with stop at 2020.
- + INDHOTEL continued its upward momentum with 14.2% OI addition. Keep trailing stop at every rise.
- → IDEA witnessed a breakout from technical price pattern along with substantial OI addition. Maintain a stop at 16.5 for existing Longs.
- + ABCAPITAL continued to consolidate within the tight range and added 8.5% of OI. Wait for stock to hold above 189 levels for creating Fresh Longs.
- + **JUBLFOOD** traded range bound with substantial OI addition. Wait for a clear trend to emerge.
- + CANBK witnessed a consolidation with 19.5% OI addition. Wait for stock to hold above 599.
- + INDIACEM added a massive OI of 7% with no clear direction. Currently, key support lies at 233. Prudent to wait and watch.

Symbol	Price	Price %	OI	OI %
ADANIENT	3281.1	0.4	52250	2.3
ADANIPORTS	1319.9	0.6	49205	1.4
APOLLOHOSP	6764.0	-0.3	15076	0.5
ASIANPAINT	2981.0	-1.2	43506	4.6
AXISBANK	1094.5	-0.6	74021	-1.1
BAJAJ-AUTO	8335.2	-0.6	18370	-3.3
BAJAJFINSV	1618.2	1.6	19416	-2.9
BAJFINANCE	6704.9	0.3	71457	1.6
BHARTIARTL	1126.2	-0.9	37308	1.1
BPCL	618.2	-1.5	20235	4.6
BRITANNIA	4939.2	-0.4	12816	-1.6
CIPLA	1462.5	0.9	15308	2.3
COALINDIA	443.5	-0.6	31763	-5.8
DIVISLAB	3644.4	-0.3	19696	2.3
DRREDDY	6429.0	1.3	16798	6.3
EICHERMOT	3917.2	-0.7	22469	-1.7
GRASIM	2191.4	-0.3	18673	0.5
HCLTECH	1668.2	-0.9	19673	-0.7
HDFCBANK	1425.1	0.1	415735	-0.5
HDFCLIFE	580.5	0.8	30731	1.8
HEROMOTOCO	4507.3	-0.1	13874	1.8
HINDALCO	517.8	-0.7	36911	3.4
HINDUNILVR	2394.7	0.1	41729	1.6
ICICIBANK	1062.6	0.1	113991	-3.8
INDUSINDBK	1481.6	-0.7	55282	-0.2

Symbol	Price	Price %	OI	01%
INFY	1678.2	-0.1	61903	0.8
ITC	451.8	-0.7	74929	-2.8
JSWSTEEL	844.1	-0.7	25154	0.1
KOTAKBANK	1846.5	-0.2	92075	3.0
LT	3397.2	0.7	51139	-5.0
LTIM	5726.9	0.8	15602	-4.2
M&M	1675.6	1.1	34970	-2.6
MARUTI	10655.9	-0.8	49488	-2.0
NESTLEIND	24935.7	0.5	13991	-4.0
NTPC	286.4	-0.3	30490	3.3
ONGC	196.9	-1.2	26821	0.0
POWERGRID	229.8	-0.2	17600	-0.9
RELIANCE	2465.1	0.5	154299	1.3
SBILIFE	1470.1	1.2	9970	-0.2
SBIN	616.8	-1.0	70685	-1.6
SUNPHARMA	1239.6	0.1	27983	3.0
TATACONSUM	952.7	-0.1	12766	-2.4
TATAMOTORS	718.8	0.5	46989	-2.0
TATASTEEL	130.0	-0.3	37635	0.2
TCS	3644.5	-0.7	70844	0.9
TECHM	1232.2	-0.5	22607	0.8
TITAN	3645.2	1.2	29264	2.4
ULTRACEMCO	9422.7	0.6	19376	-2.0
UPL	587.1	-1.0	32018	-0.1
WIPRO	425.0	0.8	36613	-4.0





Research Team

Name	Email ID
Siddarth Bhamre	siddarth.bhamre@religare.com
Ajit Mishra	ajit.mishra@religare.com
Nirvi Ashar	nirvi.ashar@religare.com
Gaurav Arora	gaurav.arora3@religare.com
Akshay Tiwari	akshay.tiwari@religare.com
Abhijeet Banerjee	abhijeet.banerjee@religare.com
Gaurav Sharma	gauravsharma2@religare.com
Rohan Shah	rohan.shah@religare.com
Riddhika Mirajkar	riddhika.mirajkar@religare.com
Ashwani Harit	ashwani.harit@religare.com





Disclaimer

Before you use this research report, please ensure to go through the disclosure inter-alia as required under Securities and Exchange Board of India (Research Analysts) Regulations, 2014 and Research Disclaimer at the following link: https://www.religareonline.com/disclaimer

Specific analyst(s) specific disclosure(s) inter-alia as required under Securities and Exchange Board of India (Research Analysts) Regulations, 2014 is/are as under:

Statements on ownership and material conflicts of interest, compensation—Research Analyst (RA) [Please note that only in case of multiple RAs, if in the event answers differ inter-se between the RAs, then RA specific answer with respect to questions under F(a) to F(j) below, are given separately]:

S. No.	Statement		Answer	
		Yes	No	
	I/we or any of my/our relative has any financial interest in the subject company? [If answer is yes, nature of Interest is given below this table]		No	
	I/we or any of my/our relatives, have actual/beneficial ownership of one percent. or more securities of the subject company, at the end of the month immediately preceding the date of publication of the research report or date of the public appearance?		No	
	I/we or any of my/our relative, has any other material conflict of interest at the time of publication of the research report or at the time of public appearance?		No	
	I/we have received any compensation from the subject company in the past twelve months?		No	
	I/we have managed or co-managed public offering of securities for the subject company in the past twelve months?		No	
	I/we have received any compensation for brokerage services from the subject company in the past twelve months?		No	
	I/we have received any compensation for products or services other than brokerage services from the subject company in the past twelve months?		No	
	I/we have received any compensation or other benefits from the subject company or third party in connection with the research report?		No	
	I/we have served as an officer, director or employee of the subject company?		No	
	I/we have been engaged in market making activity for the subject company?		No	

Nature of Interest if answer to F(a) above is Yes:	Name(s) with Signature(s	s) of RA(s)

[Please note that only in case of multiple RAs and if the answers differ inter-se between the RAs, then RA specific answer with respect to questions under F(a) to F(j) above, are given below]

SS. No.	Name(s) of RA.	Signatures of RA	Serial Question of question which the signing RA needs to make a separate declaration / answer	Yes	No

Copyright in this document vests exclusively with RBL. This information should not be reproduced or redistributed or passed on directly or indirectly in any form to any other person or published, copied, in whole or in part, for any purpose, without prior written permission from RBL. We do not guarantee the integrity of any emails or attached files and are not responsible for any changes made to them by any other person.

No representations are being made about the performance or activities unless accompanied by data regarding performance, disclosures of all the risk factors, etc. and disclaimer that "Such representations are not indicative of future results