



Key Indices Update

Indices	Close	Change (%)
Nifty	21782.50	0.30 🗷
Sensex	71595.49	0.23 🗷
Midcap	48889.05	لا 89.0
Smallcap	16269.30	1.40 🗵

Trend Strength Indicator

Nifty 50 Stocks above 200 EMA	NSE Advance / Decline
41	829/1619

Key Data

Data	Current	Previous
Dow Jones	38,671.7	38,726.3
U.S. Dollar Index	103.99	104.11
Brent Crude (USD/BBL)	81.84	82.19
US 10Y Bond Yield (%)	4.17	4.18
India 10Y Bond Yield (%)	7.11	7.08

Sectoral Data

Sector	Close	Change (%)
Banking	45634.55	1.38 7
Auto	19576.00	لا 0.37
Energy	39037.65	لا 08.0
Finservice	22022.85	لا 0.05
FMCG	53867.10	0.41 7
IT	37699.25	لا 0.40
Media	2191.80	لا 0.26
Metal	8095.60	1.54 🗵
Pharma	18617.10	0.52 7
Realty	875.95	لا 0.01

FIIs F&O Data

Sector	Buy/Sell	Change in OI
Index Futures	656.74	-0.73%
Index Options	-6380.99	10.10%
Stock Futures	-2172.92	1.32%
Stock Options	853.47	4.27%

FII & DII Cash Segment (₹ in cr)

Category	Amount	nount MTD Y	
FII	142	-8199	-44177
DII	-422	9849	36592

Fundamental

Refer Page 02

FEB 12, **2024**

Stock for Investment

Stock Name	Sector	*CMP (₹)	^TP (₹)	Upside
BHARTIARTL	Telecom	1,120	1,366	21.9%

^Time horizon - 9-12 Months

*CMP as on Feb 09, 2024

Top News

- + Hero Motocorp Q3FY24 standalone revenue was reported at Rs 9,724 Cr, up by 21.1% YoY.
- + Tata Power consolidated operating income for Q3FY24 came in at Rs 14,841 Cr, up by 3.5% YoY.

Technical

Refer Page 03-04

- + Nifty remained volatile and ended marginally higher, taking a breather after Thursday's slide.
- + Mixed trend on the sectoral front kept the traders occupied wherein a rebound in the banking majors was the key highlight.
- + The rebound in the **banking majors has eased some pressure** but it is too early to say that we are out of the woods.
- → Stock of the Day-ACC.

Derivatives

Refer Page 05-06

- After 2 days of selling, FIIs bought index futures worth INR 656 cr.
 They continued remaining sellers in stock futures worth INR 2173 cr.
- → Nifty **shed** 3.9% OI while Banknifty saw a 5.5% **reduction** in OI with rise in prices.
- + PCR-OI **rose** to 0.88 from 0.61 in Banknifty while it remains unchanged for Nifty at 1.
- ★ Longs formed in ZEEL, SUNPHARMA, PIIND, ACC & BHARATFORG.
- + Shorts formed in PFC, RECLTD, IOC & M&M.





Fundamental

Top News

01

Hero Motocorp Q3FY24 standalone revenue was reported at Rs 9,724 Cr, up by 21.1% YoY. EBITDA registered a growth of 47% over last year to Rs 1,362 Cr, consequently, PAT was up by 51% YoY to Rs 1,073 Cr. Additionally, it announced it will be investing Rs 600 Cr to set up a Global Parts Centre (GPC) 2.0, in Andhra Pradesh and issued an interim dividend of Rs 100/share (including special dividend of Rs 25/share).

- 02
- **Tata Power consolidated** operating income for **Q3FY24** came in at **Rs 14,841 Cr**, **up by 3.5% YoY**. **EBITDA** was reported at **Rs 3,250 Cr**, **higher by 15.3% YoY**. **PAT** came in at **Rs 1,076 Cr**, **up by 2.3% YoY**.
- 03
- ONGC Q3FY24 consolidated gross revenue declined by 2.2% YoY to Rs 1.66 Lakh Cr. Amongst key verticals, Refining & Marketing remained flat at Rs 1.47 Lakh Cr while Offshore revenue declined by 8.1% YoY to Rs 23,834 Cr. Consequently, PAT declined by 7.9% YoY to Rs 10,748 Cr, further, its board announced an interim dividend of Rs 4/share.
- 04

SJVN consolidated revenue for Q3FY24 was reported at Rs 543.3 Cr, reporting a de-growth of 1.6% YoY. Operating profit was Rs 287.3 Cr with a margin of 52.9%. PAT after exceptional items declined by 51.6% YoY to Rs 139 Cr. Further, its board announced an interim dividend of Rs 1.15/share.

05

Divi's Laboratories Q3FY24 consolidated revenue from operations was Rs 1,855 Cr, up by 8.6% YoY. PBT grew by 12.4% YoY to Rs 489 Cr while PAT was Rs 358 Cr, reporting a growth of 17% YoY.

Stock for Investment

Bharti Airtel Ltd.

Stock Symbol	BHARTIARTL
Sector	Telecom
*CMP (₹)	1,120
^Target Price (₹)	1,366
Upside	21.9%
*CMP as on Feb 09, 2024	

- Bharti Airtel is India's 2nd largest telecom company with a subscriber market share at ~32.7%. Besides, it also has presence in African markets which contributes ~25-28% of its overall revenue.
- + Its revenue for Q3FY24 came in at Rs 37,900 Cr, up by 5.9% YoY/2.3% QoQ. EBITDA was Rs 19,815 Cr, up by 7.4% YoY/1.5% QoQ with a margin of 52.3%. PAT after minority interest was Rs 2,442 Cr, up by 53.8% YoY/82.2% QoQ.
- Despite the moderation in customer addition, it continues to witness growth in its ARPU as it was up by 7.8% YoY/2.5% QoQ to Rs 208, led by 3.4 Mn customer addition and increase in data consumption users which were up by 400bps YoY to 71.8% of it user base.
- + Going ahead, it plans to expand its network coverage in the ~60k villages and is also targeting states like Maharashtra and Chhattisgarh to bridge the market share gap with the leading player which shall result in customer addition and further expansion of ARPUs.
- + Financially, we have estimated its **revenue/EBITDA/PAT** to grow at a CAGR **of 16.6%/19.2%/19.4%** over **FY23-FY26E** and have maintained a **Buy rating** with a target price of **Rs 1,366**.

*Time horizon - 9-12 Months





Technicals

Respected its short term moving average. Stay stock specific.

NIFTY	SI	S2	RI	R2
21782.50 7 64.55 (0.30%)	21700	21580	21860	22000



- Nifty remained volatile and ended marginally higher, taking a breather after Thursday's slide.
- Mixed trend on the sectoral front kept the traders occupied wherein a rebound in the banking majors was the key highlight.
- The rebound in the banking majors has eased some pressure but it is too early to say that we are out of the woods.
- Traders should continue with a cautious approach, especially in the midcap and smallcap space and prefer a hedged approach.

BANKNIFTY	S1	S2	R1	R2
45634.55 7 622.55 (1.38%)	45300	44850	45800	46200



- + Banking index remained strong throughout the day and closed gaining nearly one and half percent.
- + Most banking majors ended higher. Wherein ICICI bank, SBIN and Axis bank contributed the maximum.
- + It has **rebounded higher** from the **lower levels** and has closed around its long **term moving average i.e 100 DEMA**.
- + We suggests to focus more on risk management and wait for clarity.





Technicals

Stock of the day	
ACC	

Recom.	СМР (₹)	Range*	SL	Target
BUY 2700 CE	58.00	57-59	38	95



- We are seeing decent traction in the selective cement stocks and ACC is trading in tandem with its peers.
- It has been in a primary uptrend, forming series of Higher high and lows.
- + It has witnessed a fresh breakout from the small base with strong surge in volumes indicates bullish tone to continue.
- + We thus recommend creating longs through the Call option.

Momentum Stocks Midcap

Name	Price	Price %
PRSMJOHNSN	183.00	7.58 🗷
SWANENERGY	708.20	7.56 🗷
WELSPUNIND	157.50	6.49 7
KPIL	877.70	3.28 7
JKLAKSHMI	935.95	2.03 7

Name	Price	Price %	_
BANKBARODA	263.50	4.11 7	Ran B
APOLLOHOSP	6437.35	3.31 🗷	nge Bre Breakd
BHARATFORG	1314.05	2.48 🗷	Breako ikdown
CIPLA	1439.75	1.38 7	y cont
SIEMENS	4275.80	1.17 🗷	

S	Name
ainers	GRASIM
Top 5 F&O Ga	ZEEL
	IDEA
	AARTIINI
	ACC

Name	Price	Price %
GRASIM	2168.50	5.41 🗷
ZEEL	203.25	5.15 🗷
IDEA	15.50	4.73 🗷
AARTIIND	663.35	4.71 🗷
ACC	2628.05	4.67 🗷

Name	Price	Price %	Тор
PFC	428.85	8.47 🗵	σ
RAMCOCEM	901.75	لا 7.45	F&O
HINDCOPPER	270.15	6.70 🗵	
RECLTD	482.40	لا 5.38	Losers
APOLLOTYRE	509.90	5.36 🗵	K

ť	2
7	2
7	3
2	0
3	5

Name	Price	Price %
ACC	2628.05	4.67 🗷
BANKBARODA	263.50	4.11 7
GRASIM	2168.50	5.41 7
MCDOWELL-N	1111.50	2.82 7
SBIN	725.25	3.67 7

Name	Price	Price %
BALRAMCHIN	383.10	2.21 צו
ESCORTS	2807.25	لا 4.28
GNFC	671.70	וא 1.95
RAMCOCEM	901.75	لا 7.45
SUNTV	622.75	2.58 🗵



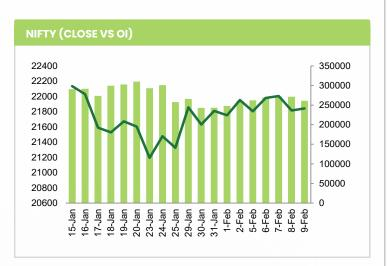


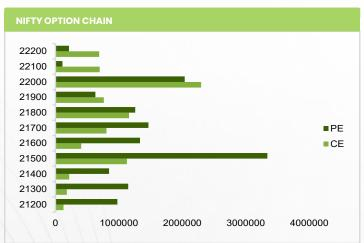
Derivatives

Short covering rally seen in Nifty & Banknifty. Be stock specific long.

Nifty	
Nifty	21842.60
OI (In contracts)	260820
CHANGE IN OI (%)	-3.90
PRICE CHANGE (%)	0.10
IMPLICATION	SHORT COVERING

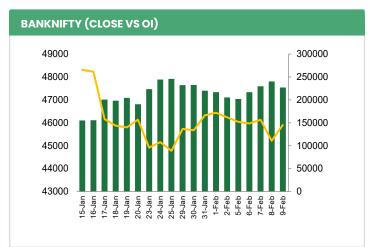
- Nifty futures closed above VWAP 21790 with a reduction of 3.9% OI during the day.
- → The index witnessed buying from the 21,700 levels after sizable put additions were seen from the 21,700 and below strikes.
- + The immediate resistance lies near the 22,000 mark. It's prudent to play the range till the 21,700 support is in place.

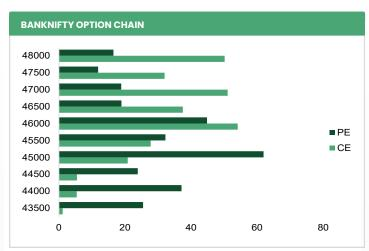






- + Banknifty futures closed above VWAP of 45576 with a reduction of 5.5% OI.
- The index was supported by all the majors mainly SBIN which added fresh longs while sizable Put additions in 45500 and below provided further support.
- + With Call unwinding seen at the higher strikes, we believe 45,900 46,000 is something that the index might test again.





Derivatives

	Symbol	Price	Price %	OI	OI %
d n	ZEEL	204.3	5.1	42925	26.0
guillaup	SUNPHARMA	1529.4	2.5	25928	18.2
	PIIND	3495.85	0.6	12281	15.3
Long	ACC	2640.6	4.6	15054	12.9
	BHARATFORG	1320	2.4	14954	11.1

Price	Price %	OI	OI %
426.95	-8.6	19328	18.2
137354.35	-4.2	8437	18.2
484.4	-5.2	19756	7.0
183.45	-5.2	15800	6.6
1648.95	-2.7	37836	6.6
	137354.35 484.4 183.45	137354.35 -4.2 484.4 -5.2 183.45 -5.2	137354.35

Stock Dynamics

- **TEEL** continued trading on a positive note and added longs. Hold longs with a stop at 182.
- SUNPHARMA traded on a positive note supported with Ol. Avoid fresh longs at current levels and hold longs with a stop at 1445.
- + **PIIND** traded range bound while adding 15% OI. Continue holding with a positive bias and stop at 3420.
- + ACC witnessed a fresh breakout supported with a rise of 13% OI. Wait for the stock to hold above 2690 for fresh longs.
- + Reacting to its results, **PFC** traded sharply lower with a rise of 18% OI. Use 450 levels to go short with a stop at 465
- + **RECLTD** saw a fall in prices with a rise in OI. Key support lies at 460 levels. Wait for the same to be breached to initiate fresh shorts.
- + Amidst the ongoing rally, **IOC** witnessed some profit taking with a rise of 6% OI. Immediate support lies near 155

Symbol	Price	Price %	OI	OI %
Symbol	Price	Price %	OI	01 %
ADANIENT	3231.2	1.3	46217	0.4
ADANIPORTS	1275.5	1.9	46707	0.4
APOLLOHOSP	6461.8	3.2	16673	1.7
ASIANPAINT	2960.4	0.8	44011	-1.3
AXISBANK	1056.0	1.6	82398	-0.1
BAJAJ-AUTO	7795.6	0.2	14030	-3.3
BAJAJFINSV	1576.3	-0.2	18734	-0.2
BAJFINANCE	6669.4	1.2	68767	-2.5
BHARTIARTL	1125.4	-1.9	33778	0.2
BPCL	615.4	-1.2	18892	-7.8
BRITANNIA	4990.3	1.9	13180	-4.1
CIPLA	1439.5	0.8	13764	1.7
COALINDIA	451.8	-1.2	29779	-2.9
DIVISLAB	3661.0	-1.1	20447	2.0
DRREDDY	6155.8	-0.1	14464	3.0
EICHERMOT	3852.3	1.1	20939	0.2
GRASIM	2176.3	5.5	18302	1.4
HCLTECH	1631.5	-0.1	17421	-2.0
HDFCBANK	1413.8	0.2	381108	5.2
HDFCLIFE	586.6	-1.5	25618	1.5
HEROMOTOCO	4841.6	2.1	11438	6.3
HINDALCO	592.7	-1.7	20998	-5.0
HINDUNILVR	2428.5	0.2	37694	-0.5
ICICIBANK	1012.1	2.1	127259	-0.6
INDUSINDBK	1493.1	0.6	50736	2.6
	\			

Symbol	Price	Price %	OI	OI %
INFY	1674.4	-1.6	57258	0.7
ITC	451.8	0.4	66142	1.0
JSWSTEEL	844.1	-1.4	25657	-0.1
KOTAKBANK	1846.5	0.7	75857	2.7
LT	3397.2	-0.5	49293	4.5
LTIM	5726.9	0.6	14884	-0.7
M&M	1675.6	-2.7	37836	6.6
MARUTI	10655.9	-0.2	52296	-1.7
NESTLEIND	24935.7	1.0	15518	-1.8
NTPC	286.4	-2.1	29722	-4.5
ONGC	196.9	-2.1	24811	-2.7
POWERGRID	229.8	-1.5	19528	-3.6
RELIANCE	2465.1	0.3	137411	-2.1
SBILIFE	1470.1	-1.4	9692	2.9
SBIN	616.8	3.5	82063	2.6
SUNPHARMA	1239.6	2.5	25928	18.2
TATACONSUM	952.7	-0.7	14688	-3.4
TATAMOTORS	718.8	-1.1	47226	1.5
TATASTEEL	130.0	-1.6	37924	0.3
TCS	3644.5	-0.3	66764	-1.1
TECHM	1232.2	0.1	20572	-0.8
TITAN	3645.2	1.1	31654	-3.1
ULTRACEMCO	9422.7	-0.4	19070	0.0
UPL	587.1	-1.1	33171	-2.7
WIPRO	425.0	0.4	33227	0.2





Research Team

Name	Email ID
Siddarth Bhamre	siddarth.bhamre@religare.com
Ajit Mishra	ajit.mishra@religare.com
Manoj M Vayalar	manoj.vayalar@religare.com
Nirvi Ashar	nirvi.ashar@religare.com
Gaurav Arora	gaurav.arora3@religare.com
Akshay Tiwari	akshay.tiwari@religare.com
Abhijeet Banerjee	abhijeet.banerjee@religare.com
Gaurav Sharma	gauravsharma2@religare.com
Rohan Shah	rohan.shah@religare.com
Riddhika Mirajkar	riddhika.mirajkar@religare.com
Ashwani Harit	ashwani.harit@religare.com
James Kunnel	james.kunnel@religare.com





Disclaimer

Before you use this research report, please ensure to go through the disclosure inter-alia as required under Securities and Exchange Board of India (Research Analysts) Regulations, 2014 and Research Disclaimer at the following link: https://www.religareonline.com/disclaimer

Specific analyst(s) specific disclosure(s) inter-alia as required under Securities and Exchange Board of India (Research Analysts) Regulations, 2014 is/are as under:

Statements on ownership and material conflicts of interest, compensation—Research Analyst (RA) [Please note that only in case of multiple RAs, if in the event answers differ inter-se between the RAs, then RA specific answer with respect to questions under F(a) to F(j) below, are given separately]:

S. No.	Statement		Answer	
		Yes	No	
	I/we or any of my/our relative has any financial interest in the subject company? [If answer is yes, nature of Interest is given below this table]		No	
	I/we or any of my/our relatives, have actual/beneficial ownership of one percent. or more securities of the subject company, at the end of the month immediately preceding the date of publication of the research report or date of the public appearance?		No	
	I/we or any of my/our relative, has any other material conflict of interest at the time of publication of the research report or at the time of public appearance?		No	
	I/we have received any compensation from the subject company in the past twelve months?		No	
	I/we have managed or co-managed public offering of securities for the subject company in the past twelve months?		No	
	I/we have received any compensation for brokerage services from the subject company in the past twelve months?		No	
	I/we have received any compensation for products or services other than brokerage services from the subject company in the past twelve months?		No	
	I/we have received any compensation or other benefits from the subject company or third party in connection with the research report?		No	
	I/we have served as an officer, director or employee of the subject company?		No	
	I/we have been engaged in market making activity for the subject company?		No	

Nature of Interest if answer to F(a) above is Yes:	Name(s) v	with Sianature(s	s) of RA(s)	

[Please note that only in case of multiple RAs and if the answers differ inter-se between the RAs, then RA specific answer with respect to questions under F(a) to F(j) above, are given below]

SS. No.	Name(s) of RA.	Signatures of RA	Serial Question of question which the signing RA needs to make a separate declaration / answer	Yes	No

Copyright in this document vests exclusively with RBL. This information should not be reproduced or redistributed or passed on directly or indirectly in any form to any other person or published, copied, in whole or in part, for any purpose, without prior written permission from RBL. We do not guarantee the integrity of any emails or attached files and are not responsible for any changes made to them by any other person.

No representations are being made about the performance or activities unless accompanied by data regarding performance, disclosures of all the risk factors, etc. and disclaimer that "Such representations are not indicative of future results