Momentum Picks



New recommen	dations						
Date	Scrip	I-Direct Code	Action	Initiation Range	Target	Stoploss	Duration
27-Nov-24	Nifty	NIFTY	Buy	24100-24132	24166/24218.0	24064.00	Intraday
27-Nov-24	Reliance Industries	RELIND	Buy	1289-1292	1306	1282.10	Intraday
27-Nov-24	Ashok Leyland	ASHLEY	Buy	230-231	233.2	228.90	Intraday
26-Nov-24	GRSE	GARREA	Buy	1495-1515	1645	1445.00	14 Days

Intraday Index recommendations are for current month futures. Remaining all recommendations are in cash segment

Open recommendations								
Date	Scrip	I-Direct Code	Action	Initiation Range	Target	Stoploss	Duration	
25-Nov-24	NCC	NAGCON	Buy	288-294	320	278.00	30 Days	
25-Nov-24	Punjab National Bank	PUNBAN	Buy	102-104.50	113	97.00	14 Days	

Duration: 3 Months

Gladiator Stocks

Action

Buy

Buy

Scrip Name

Sona BLW

L&T

Ramco Cement

Click here to know more...

November 27, 2024

Open
Recommendations
For Instant stock ideas:
SUBSCRIBE to mobile notification
on ICICIdirect Mobile app...

Research Analysts

ICICI direct

Technical Outlook

Day that was...

Equity Benchmark took a breather past two sessions sharp up move. Nifty settled Tuesday's session at 24195, down 27 points, However, market breadth remained in favour of advances with A/D ratio of 21.4:1 as broader market outperformed. Sectorally, IT, FMCG outperformed while auto, pharma underwent profit booking

Technical Outlook:

- The index started the session on a positive note. However, failed to capitalize up move, resulting pared initial gains and eventually settled on a flat to negative note. The daily price action resulted into bear candle, indicating breather after 1000 points sharp up move seen over past two sessions.
- Going ahead, we believe couple of days breather would make market healthy by forming a higher base that would pave the way to head towards 24500 mark in coming weeks. In the process, we expect Nifty to hold the key support threshold of 23500. Hence, accumulating stocks with strong earnings on dips would be the prudent strategy to adopt in a staggered manner. Our constructive view is based on following observations:
- a) Faster pace of retracement at 52 weeks EMA, indicates structural improvement in the short term as six sessions decline got retraced in iust two sessions.
- b) Past three decades historical data exhibit that December months seasonality favours bulls with 73% success rate wherein average returns have been around 3%
- c) The Index has a tendency to reverse the course of action on arrival of key Fibonacci number. Current correction has completed 8 weeks
- d) Breadth indicator (% of stocks above 50 days SMA in Nifty 500 Universe) has bounced from its bearish extremes of 12. Meanwhile, weekly stochastic recorded bullish crossover amid oversold conditions. indicating impending pullback
- Structurally, since covid lows, average intermediate bull market corrections have been to the tune of 10% in Nifty and 9% in Bank Nifty. With 11% correction in Nifty and 8% correction Bank Nifty is already in place, we expect index to maintain the same rhythm and stage a pullback in coming weeks while holding key support zone of

23500 as it is confluence of: a) 80% retracement of current rally (23263-24350), placed at 23480 b) Long term rising trend line that has been held over past 2 years c) 200 days EMA is placed at 23555 Source: Bloomberg, Spider, ICICI Direct Research November 27, 2024



Domestic Indices								
Indices	Close	1 Day Chg	% Cho					
SENSEX Index	80004.06	-105.79	-0.13					
NIFTY Index	24194.50	-27.40	-0.11					
Nifty Futures	24217.10	-56.40	-0.23					
BSE500 Index	35530.27	2.02	0.01					
Midcap Index	55914.40	13.85	0.02					
Small cap Index	18265.30	149.45	0.82					

24260.00

42.90

0.17

Nifty Technical Picture (Spot levels	Nifty Te	chnical	Picture	Spot	levels
--------------------------------------	----------	---------	---------	------	--------

GIFT Niftv

	Intraday	Short term
rend	\leftrightarrow	1
Support	24140-24080	23500
Resistance	24300-24360	24500
20 day EMA		24053
200 day		23555
MA		23333

Nifty Future Intraday Reco.

Action	Buy on dips
Price Range	24100-24132
Target	24166/24218.0
Stoploss	24064.00

Sectors in focus (Intraday):

BFSI, IT, PSU, Capital Goods & Infra

ICICI Securities Ltd. | Retail Equity Research

Nifty Bank: 52191



Technical Outlook

Day that was:

Index settled the Tuesday's volatile session on a flat note at 52192, down 16 points amid mixed global cues. The PSU Banking index relatively outperformed the benchmark by gaining 0.2%

Technical Outlook:

- The index began the session on a positive note. However, profit booking from upper band of consolidation at 52600 dragged index lower. The daily price action formed a bear candle carrying higher high-low, Indicating breather after recent sharp up move.
- The Bank Nifty index has been sustaining above the breakout area of 9 weeks falling trend line, indicating pause in downward momentum. Going ahead, follow through strength along with a decisive close above 52600 would confirm the resumption of uptrend. The ratio chart of Bank Nifty/ Nifty has been pointing upward, indicating relative outperformance that makes us believe, index would eventually challenge the upper band of consolidation (placed at 52600) and head towards 53500. Meanwhile, key support is placed at 50000 as it is 200 days EMA coincided with 80% retracement of recent up move (49787-52555)
- Structurally, since July-23, on 4 occasions Bank Nifty has maintained the rhythm of not correcting >9% and subsequently undergone base formation for next 3-4 weeks before unfolding next leg of up move. In current scenario, with ~8% correction already in place, we expect Bank Nifty to maintain the same rhythm and stage bounce in coming sessions
- The PSU bank index taken a breather after past two sessions up move that resulted into a doji like candle. Going ahead, we expect PSU Bank index to resolve higher and surpass September 2024 high of 7050



BankNifty			
Indices	Close	Change	Change%
BankNifty	52191 50	-16.00	-0.03

Des LANCO	T	I D'ar an	(Spot leve
IRankNitt	v Lechnico	al Picture	IS not leve

	Intraday	Short term
Trend	\leftrightarrow	1
Support	51950-51720	49800
Resistance	52490-52670	52600
20 day EMA		51353
200 day		49979
EMA		45575

Bank Nifty Future Intraday Reco.

Action	Buy on dips
Price Range	51920-51984
Target	52240
Stoploss	51798

Source: Bloomberg, Spider, ICICI Direct Research

Reliance Industries (RELIND)

Duration: Intraday





Source: Spider Software, ICICI Direct Research

Ashok Leyland(ASHLEY)

Duration: Intraday





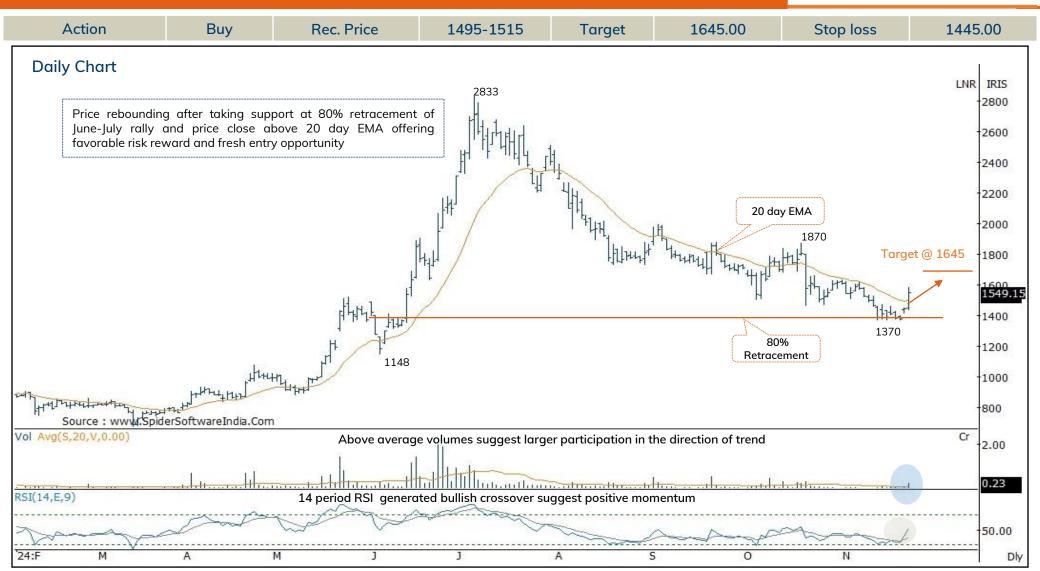
Source: Spider Software, ICICI Direct Research

GRSE (GARREA): Risk reward favourable

Duration: 14 Days



Recommended on I-click to gain on 26th Nov 2024 at 9:34



Source: Spider Software, ICICI Direct Research

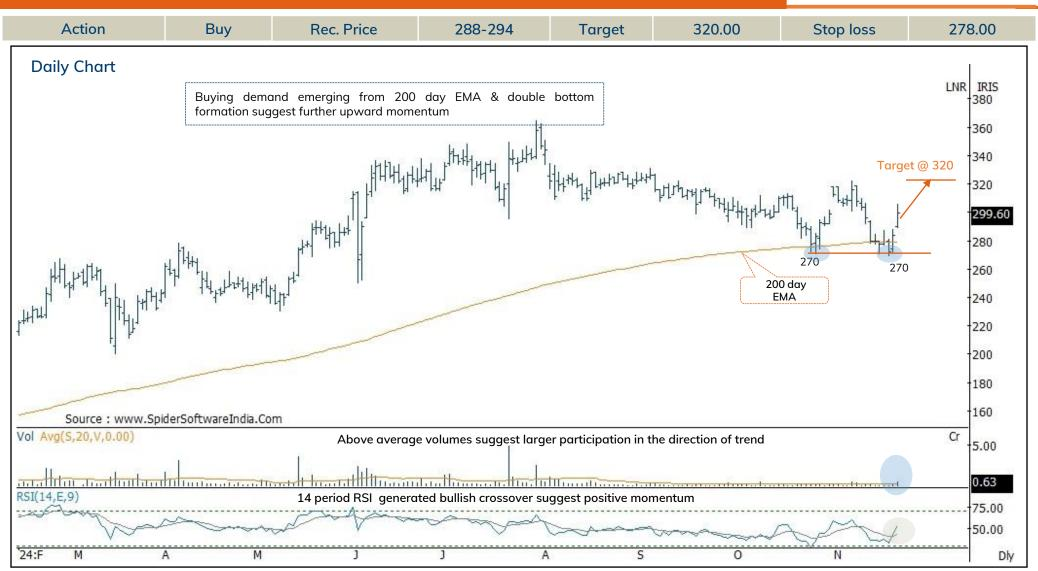
November 27, 2024

NCC (NAGCON): Buying demand at 200 day EMA

Duration: 30 Days



Recommended on I-click to gain on 25th Nov 2024 at 9:38



Source: Spider Software, ICICI Direct Research

November 27, 2024

PNB (PUNBAN): Falling trendline breakout

Duration: 14 Days



Recommended on I-click to gain on 25th Nov 2024 at 9:38

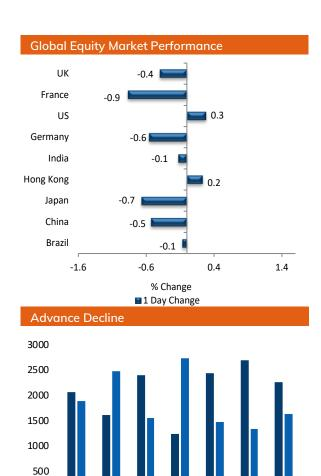


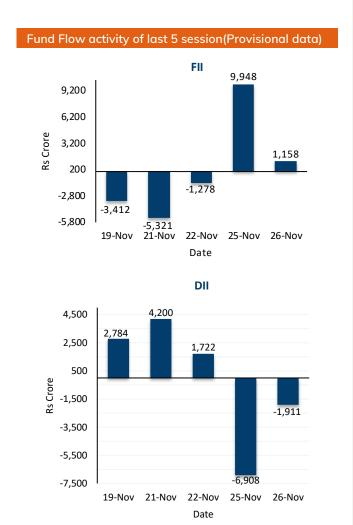
Source: Spider Software, ICICI Direct Research

November 27, 2024

Market Activity Report







Source: Bloomberg, Investing, BSE,NSE,ICICI Direct Research November 27, 2024

■ Advances ■ Declines

14-Nov 18-Nov 19-Nov 21-Nov 22-Nov 25-Nov 26-Nov



Code Nove								DO
Scrip Name	Trend	Close	S1	S2	S3	R1	R2	R3
NIFTY 50	Negative	24194.5	24099	24003	23881	24317	24439	24535
S&P BSE SENSEX INDEX	Negative	80004.06	79708	79411	79024	80391	80779	81075
NIFTY BANK	Positive	52191.5	51943	51693	51387	52498	52805	53054
NIFTY 50 FUTURES	Negative	24205	24109	24012	23892	24326	24446	24543
NIFTY BANK FUTURES	Positive	52186	51978	51769	51558	52398	52609	52818
AARTI INDUS LTD	Positive	451.35	442	433	427	456	461	470
ABB INDIA LTD	Positive	7329.7	7256	7183	7116	7396	7463	7535
ABBOTT INDIA LTD	Negative	27503.75	27286	27068	26781	27792	28080	28298
ABCAPITAL	Neutral	191.24	189	189	187	192	193	194
ACC LTD	Neutral	2116.2	2101	2086	2061	2142	2168	2183
ADANI ENTERPRISE	Negative	2150.5	2093	2036	1936	2250	2350	2407
ADANI PORTS AND	Negative	1128.85	1108	1086	1052	1163	1196	1218
ADITYA BIRLA FAS	Positive	307.45	302	297	293	310	313	318
ALKEM LABORATORI	Neutral	5484.4	5431	5379	5325	5537	5591	5643
AMBUJA CEMENTS	Negative	493.7	488	481	471	504	515	521
APOLLO HOSPITALS	Neutral	7076.55	7042	7007	6972	7112	7147	7181
APOLLO TYRES LTD	Positive	519.95	509	498	492	526	532	543
ASHOK LEYLAND	Neutral	231.54	230	228	226	235	238	240
ASIAN PAINTS LTD	Positive	2505	2470	2434	2410	2530	2554	2591
ASTRAL LTD	Positive	1803.2	1784	1766	1749	1820	1838	1855
ATUL LTD	Neutral	7387.3	7335	7282	7205	7465	7542	7594
AU SMALL FINANCE	Negative	591.6	587	582	577	597	602	607
AUROBINDO PHARMA	Negative	1227.45	1216	1203	1188	1244	1259	1272
AXIS BANK LTD	Neutral	1144.8	1138	1132	1121	1155	1166	1172
BAJAJ AUTO LTD	Negative	9137.45	9010	8883	8646	9374	9611	9738
BAJAJ FINANCE LT	Negative	6617.95	6570	6524	6439	6702	6786	6833
BAJAJ FINSERV LT	Negative	1594.4	1579	1564	1546	1612	1630	1645
BALCHI	Positive	563.4	542	520	506	577	590	613
BALKRISHNA INDS	Neutral	2762.45	2741	2720	2693	2790	2817	2838
BANDHAN BANK LTD	Negative	170.35	170	168	166	173	174	176
BANK OF BARODA	Positive	247.5	246	243	241	251	253	255



Scrip Name	Trend	Close	S1	S2	S3	R1	R2	R3
BATA INDIA LTD	Positive	1365.95	1325	1285	1248	1402	1439	1478
BERGER PAINTS	Neutral	486.95	480	474	469	492	496	503
BHARAT ELECTRON	Positive	297.9	293	289	285	301	305	309
BHARAT FORGE CO	Neutral	1322.15	1314	1306	1296	1333	1342	1351
BHARAT HEAVY ELE	Neutral	243.97	242	241	238	247	250	251
BHARAT PETROL	Positive	293.85	291	288	283	299	304	306
BHARTI AIRTEL	Positive	1577.25	1561	1544	1522	1600	1622	1639
BIOCON LTD	Positive	352.65	341	329	321	360	367	379
BIRLASOFT LTD	Positive	592.4	576	559	548	604	615	632
BOSCHLTD	Positive	35050	34830	34610	34350	35310	35570	35790
BRITANNIA INDS	Negative	5013.6	4928	4842	4790	5065	5116	5202
CAN FIN HOMES	Positive	821.05	812	803	787	837	853	862
CANARA BANK	Positive	101.79	101	100	99	103	104	105
CHAMBAL FERTILIS	Positive	479.8	477	472	468	485	490	494
CHOLAMANDALAM IN	Positive	1265.45	1239	1212	1192	1287	1308	1335
CIPLA LTD	Positive	1492.7	1483	1474	1458	1508	1524	1533
CITY UNION BANK	Negative	179.19	174	171	168	181	183	187
COAL INDIA LTD	Neutral	411.5	408	404	398	418	424	429
COFORGE LTD	Negative	8616.55	8576	8537	8485	8667	8719	8759
COLGATE PALMOLIV	Positive	2952.6	2871	2788	2740	3001	3048	3131
CONTAINER CORP	Positive	799.3	793	788	778	808	818	824
COROMANDEL INTER	Positive	1767.6	1748	1729	1698	1798	1829	1848
CROM GREAVES CON	Negative	408.55	406	402	400	412	414	417
CUMMINS INDIA	Neutral	3463.2	3426	3387	3322	3530	3595	3634
DABUR INDIA LTD	Negative	525.35	520	515	510	531	536	541
DALMIA BHARAT LT	Negative	1826.2	1804	1781	1758	1850	1873	1895
DEEPAK NITRITE	Neutral	2714.9	2698	2681	2666	2731	2745	2763
DIVI LABS LTD	Positive	6072.5	5999	5926	5846	6152	6232	6305
DIXON TECHNOLOGI	Negative	15501.1	15363	15226	15047	15679	15858	15995
DLF LTD	Negative	827.35	820	813	807	834	841	848
DR LAL PATHLABS	Neutral	3097.95	3074	3052	3017	3132	3166	3189



		lose	S1 S	52 5	3 R1		R3
		3.65 12	02 119			R2 1225	1232
	egative 4931						5144
	eutral 3618		96 357	73 355	3638		3680
		25.8 4	23 41		433	439	443
		3.64 2	12 21	.0 20	9 215	216	219
GAIL INDIA LTD Ne	egative 193	3.97 1	92 18	39 18	35 199	203	206
GLENMARK PHARMA Po	ositive 1521	.45 14	97 147	'3 145	55 1539	1557	1581
GMR AIRPORTS INF Ne	egative 80	0.19	79 7	'8 7	77 81	82	82
GNFC Po	ositive 593	3.05 5	86 57	'8 57	'4 597	602	609
GODREJ CONSUMER Po	ositive 124	10.1 12	23 120	7 119	6 1251	1263	1279
GODREJ PROPERTIE Ne	egative 2901	95 28	69 283	88 278	35 2954	3007	3038
GRANULES INDIA Po	ositive 59	5.3 5	80 56	55 55	55 605	615	631
GRASIM INDS LTD Ne	eutral 2	610 25	94 258	30 255	57 2632	2654	2669
GUJARAT GAS LTD Po	ositive 47	'3.3 4	68 46	60 45	6 479	484	491
HAVELLS INDIA Ne	eutral 171	1.2 16	89 166	8 164	l9 1729	1748	1769
HCL TECH LTD Ne	eutral 1899).55 18	87 187	'5 186	51 1913	1927	1939
HDFC ASSET MANAG Ne	eutral 4238	3.45 41	89 413	39 404	15 4332	4426	4476
HDFC BANK LTD Po	ositive 1785	5.55 17	66 174	18 172	26 1806	1828	1846
HDFC LIFE INSURA Ne	egative 68	32.4 6	75 66	65 65	693	702	711
HERO MOTOCORP LT Ne	egative 483	88.7 47	99 476	50 471	.9 4879	4920	4959
HINDALCO INDS Po	ositive 66	66.1 6	60 65	54 64	19 671	676	682
HINDUSTAN AERONA Po	ositive 4364	1.55 43	08 425	51 420	00 4415	4465	4522
HINDUSTAN COPPER Po	ositive 27		76 27	⁷ 2 26	9 283	286	290
HINDUSTAN PETRO Po	ositive 37		74 37	70 36			398
	eutral 247	9.2 24	61 244	13 242	27 2496	2513	2530
IDFC FIRST BANK Ne	egative 65	5.14	65 6	64 6	66	66	67
INDIA CEMENTS Po	ositive 35	59.7 3	57 35	55 35	362	365	367
INDIAMART INTERM Po	ositive 2334	l.15 23	10 228	37 226	64 2356	2379	2402
INDIAN ENERGY EX Po	ositive 166	5.13 1	66 16	i5 16	3 168	170	171
INDIAN HOTELS CO Ne	egative 796	6.75 7	87 77	'6 76	57 807	816	827



Scrip Name	Trend	Close	S1	S2	S3	R1	R2	R3
INDIAN OIL CORP	Neutral	136.96	136	135	135	138	139	139
INDIAN RAILWAY C	Neutral	814.95	810	806	800	820	826	830
INDRAPRASTHA GAS	Positive	320	316	313	307	325	331	334
INDUS TOWERS LTD	Positive	340.95	334	329	318	350	361	367
INDUSIND BANK	Neutral	1009.6	998	988	979	1018	1028	1038
INFO EDGE	Positive	8247.55	8154	8059	7967	8341	8433	8528
INFOSYS LTD	Positive	1924.15	1901	1879	1860	1943	1961	1984
INTERGLOBE AVIAT	Positive	4229.6	4198	4166	4119	4277	4324	4356
IPCA LABS LTD	Negative	1566	1543	1521	1483	1602	1639	1661
ITC LTD	Positive	477	473	469	465	482	487	490
JINDAL STEEL & P	Positive	892.8	875	859	848	903	915	931
JK CEMENTS LTD	Negative	4182	4143	4103	4061	4225	4267	4307
JSW STEEL LTD	Neutral	963.6	953	944	937	969	976	986
JUBILANT FOODWOR	Positive	646.9	636	626	617	656	664	675
KOTAK MAHINDRA	Positive	1783.6	1774	1764	1753	1795	1806	1816
L&T FINANCE LTD	Negative	140.6	140	139	138	143	143	145
L&T TECHNOLOGY S	Positive	5481.9	5444	5407	5355	5533	5585	5622
LARSEN & TOUBRO	Neutral	3702.6	3677	3651	3612	3742	3781	3807
LAURUS LABS LTD	Positive	546.25	533	521	513	553	561	573
LIC HOUSING FIN	Negative	621.5	617	612	603	630	638	643
LTIMINDTREE LTD	Positive	6227.15	6146	6064	6005	6286	6346	6427
LUPIN LTD	Negative	2036	2007	1977	1924	2090	2143	2173
M&M FIN SERVICES	Neutral	270.3	269	267	264	274	277	280
MAHANAGAR GAS LT	Positive	1176.45	1167	1156	1139	1194	1210	1222
MAHINDRA & MAHIN	Negative	2985.2	2936	2886	2820	3052	3118	3167
MANAPPURAM FINAN	Positive	155.52	152	149	147	157	159	163
MARICO LTD	Positive	628.35	613	598	588	638	648	663
MARUTI SUZUKI IN	Negative	10943.95	10864	10785	10678	11051	11158	11237
MAX FINANCIAL SE	Negative	1177.9	1164	1150	1141	1187	1196	1210
MCX INDIA LTD	Negative	6033.6	5980	5927	5837	6123	6213	6266



Scrip Name	Trend	Close	S1	S2	S3	R1	R2	R3
METROPOLIS HEALT	Positive	2157.95	2119	2080	2056	2181	2204	2243
MRF LTD	Neutral	124206.5	123554	122902	121805	125304	126402	127054
MUTHOOT FINANCE	Positive	1951.8	1925	1897	1872	1978	2003	2030
SAMVARDHANA MOTH	Negative	166.32	165	163	162	168	169	170
MPHASIS LTD	Positive	2999.1	2947	2894	2857	3037	3074	3127
NATIONAL ALUMIN	Neutral	249.95	247	243	238	256	261	265
NAVIN FLUORINE I	Positive	3455	3416	3377	3352	3480	3505	3544
NESTLE INDIA LTD	Positive	2265.25	2248	2231	2211	2286	2305	2323
NMDC LTD	Positive	226.72	225	224	222	229	230	232
NTPC LTD	Negative	361.65	358	354	347	368	374	378
OBEROI REALTY	Neutral	1979.25	1935	1891	1856	2014	2049	2094
OIL & NATURAL GA	Neutral	254.25	252	249	246	257	261	263
ORACLE FINANCIAL	Neutral	11742.4	11616	11490	11301	11931	12120	12247
PAGE INDUSTRIES	Neutral	45369.8	45154	44938	44552	45756	46142	46358
PERSISTENT SYS	Positive	5968.95	5922	5877	5832	6013	6057	6103
PETRONET LNG LTD	Positive	328.9	325	321	315	334	341	344
PI INDUSTRIES	Negative	4109	4082	4056	4017	4147	4186	4212
PIDILITE INDS	Neutral	3012.05	2991	2971	2952	3030	3049	3069
PIRAMAL ENTERPRI	Positive	1198.15	1137	1077	1042	1233	1267	1328
POLYCAB INDIA LT	Positive	6872.65	6781	6688	6636	6926	6978	7071
POWER FINANCE	Neutral	484.4	480	476	470	490	496	500
POWER GRID CORP	Neutral	338.8	335	333	329	342	347	349
PUNJAB NATL BANK	Neutral	105.11	105	104	103	106	106	107
PVR INOX LTD	Negative	1478	1463	1450	1437	1490	1502	1516
RAMCO CEMENT/THE	Neutral	959.85	951	943	932	970	981	988
RBL BANK LTD	Negative	158.11	156	155	153	160	161	163
REC LTD	Negative	520.05	513	507	501	525	531	537
RELIANCE INDS	Neutral	1295.7	1288	1279	1275	1302	1307	1315
SBI CARDS & PAYM	Positive	699	692	684	676	708	716	724
SBI LIFE INSURAN	Positive	1506.75	1491	1476	1463	1519	1532	1546
SHREE CEMENT	Negative	24980.65	24744	24507	24088	25400	25819	26056



SHRIRAM FINANCE Positive 3046.35 2971 2895 2840 3101 3155 3231 SIEMENS LTD Positive 7242.5 7178 7114 6998 7358 7474 7538 STATE BANK IND Neutral 839.4 835 830 824 846 852 2858 STEEL AUTHORITY Positive 115.83 114 112 111 116 118 119 SUN TV NETWORK Neutral 751.3 747 742 733 760 768 774 SYNGENE INTERNAT Positive 910.6 896 881 872 920 929 943 TATA CHEMICALS Neutral 1095.3 1084 1073 1064 1104 1113 1123 TATA COMM Positive 4352.7 4319 4266 4263 4376 4400 4433 TATA CONSULTANCY Positive 4352.7 4319 4266 4263 4376 4400 <	Scrip Name	Trend	Close	S1	S2	S3	R1	R2	R3
SRF LTD Positive 2236 2222 2208 2193 2250 2266 2279 STATE BANK IND Neutrol 839.4 835 830 824 846 852 858 STEEL AUTHORITY Positive 115.83 114 112 111 116 118 119 SUN PHARMA INDU Negative 1761.6 1741 1720 1688 1795 1828 1848 SUN TV NETWORK Neutrol 751.3 747 742 733 760 768 774 SYNGENE INTERNAT Positive 910.6 896 881 872 920 929 943 TATA CHEMICALS Neutrol 1095.3 1084 1073 1064 1104 1113 1123 TATA COMM Positive 1765.05 1745 1726 1690 1800 1836 1855 TATA COMM Positive 4352.7 4319 4286 4263 4376 4400 4433									
STATE BANK IND Neutral 839.4 835 830 824 846 852 858 STEEL AUTHORITY Positive 115.83 114 112 111 116 118 119 SUN PHARMA INDU Negative 1761.6 1741 1720 1688 1795 1828 1848 SUN TV NETWORK Neutral 751.3 747 742 733 760 768 774 SYNGENE INTERNAT Positive 910.6 896 881 872 920 929 943 TATA CHEMICALS Neutral 1095.3 1084 1073 1064 1104 1113 1123 TATA COMM Positive 1765.05 1745 1726 1690 1800 1836 1855 TATA CONSULTANCY Positive 4352.7 4319 4286 4263 4376 4400 4433 TATA CONSULTANCY Positive 963.55 955 946 939 970 977 <t< td=""><td>SIEMENS LTD</td><td>Positive</td><td>7242.5</td><td>7178</td><td>7114</td><td>6998</td><td>7358</td><td>7474</td><td>7538</td></t<>	SIEMENS LTD	Positive	7242.5	7178	7114	6998	7358	7474	7538
STEEL AUTHORITY Positive 115.83 114 112 111 116 118 119 SUN PHARMA INDU Negative 1761.6 1741 1720 1688 1795 1828 1848 SUN TV NETWORK Neutrol 751.3 747 742 733 760 768 774 SYNGENE INTERNAT Positive 910.6 896 881 872 920 929 943 TATA CHEMICALS Neutrol 1095.3 1084 1073 1064 1104 1113 1123 TATA COMM Positive 1765.05 1745 1726 1690 1800 1836 1855 TATA COMSULTANCY Positive 4352.7 4319 4286 4263 4376 4400 4433 TATA CONSUMER PR Positive 963.55 955 946 939 970 977 986 TATA MOTORS LTD Negative 410.3 407 404 399 414 418	SRF LTD	Positive	2236	2222	2208	2193	2250	2266	2279
SUN PHARMA INDU Negative 1761.6 1741 1720 1688 1795 1828 1848 SUN TV NETWORK Neutral 751.3 747 742 733 760 768 774 SYNGENE INTERNAT Positive 910.6 896 881 872 920 929 943 TATA CHEMICALS Neutral 1095.3 1084 1073 1069 1100 1113 1123 TATA COMM Positive 1765.05 1745 1726 1690 1800 1836 1855 TATA CONSULTANCY Positive 4352.7 4319 4286 4263 4376 4400 4433 TATA CONSUMER PR Positive 963.55 955 946 939 970 977 986 TATA MOTORS LTD Negative 783 774 766 753 796 810 818 TATA POWER CO Negative 410.3 407 404 399 414 418 4	STATE BANK IND	Neutral	839.4	835	830	824	846	852	858
SUN TV NETWORK Neutral 751.3 747 742 733 760 768 774 SYNGENE INTERNAT Positive 910.6 896 881 872 920 929 943 TATA CHEMICALS Neutral 1095.3 1084 1073 1064 1104 1113 1123 TATA COMM Positive 1765.05 1745 1726 1690 1800 1836 1855 TATA COMSULTANCY Positive 4352.7 4319 4286 4263 4376 4400 4433 TATA CONSUMER PR Positive 963.55 955 946 939 970 977 986 TATA MOTORS LTD Negative 783 774 766 753 796 810 818 TATA POWER CO Negative 410.3 407 404 399 414 418 421 TECH MAHINDRA LT Neutral 1745.4 1730 1715 1699 1761 1777 17	STEEL AUTHORITY	Positive	115.83	114	112	111	116	118	119
SYNGENE INTERNAT Positive 910.6 896 881 872 920 929 943 TATA CHEMICALS Neutral 1095.3 1084 1073 1064 1104 1113 1123 TATA COMM Positive 1765.05 1745 1726 1690 1800 1836 1855 TATA CONSULTANCY Positive 4352.7 4319 4286 4263 4376 4400 4433 TATA CONSUMER PR Positive 963.55 955 946 939 970 977 986 TATA MOTORS LTD Negative 783 774 766 753 796 810 818 TATA POWER CO Negative 410.3 407 404 399 414 418 421 TATA STEEL LTD Neutral 1745.4 1730 1715 1699 1761 1777 1792 TITAN CO LTD Negative 3327.5 3300 3274 3252 3348 3370 <t< td=""><td>SUN PHARMA INDU</td><td>Negative</td><td>1761.6</td><td>1741</td><td>1720</td><td>1688</td><td>1795</td><td>1828</td><td>1848</td></t<>	SUN PHARMA INDU	Negative	1761.6	1741	1720	1688	1795	1828	1848
TATA CHEMICALS Neutral 1095.3 1084 1073 1064 1104 1113 1123 TATA COMM Positive 1765.05 1745 1726 1690 1800 1836 1855 TATA CONSULTANCY Positive 4352.7 4319 4286 4263 4376 4400 4433 TATA CONSUMER PR Positive 963.55 955 946 939 970 977 986 TATA MOTORS LTD Negative 783 774 766 753 796 810 818 TATA POWER CO Negative 410.3 407 404 399 414 418 421 TATA STEEL LTD Neutral 144.47 144 143 142 146 147 149 TECH MAHINDRA LT Neutral 1745.4 1730 1715 1699 1761 1777 1792 TITAN CO LTD Negative 3327.5 3300 3274 3252 3348 3370 <t< td=""><td>SUN TV NETWORK</td><td>Neutral</td><td>751.3</td><td>747</td><td>742</td><td>733</td><td>760</td><td>768</td><td>774</td></t<>	SUN TV NETWORK	Neutral	751.3	747	742	733	760	768	774
TATIA COMM Positive 1765.05 1745 1726 1690 1800 1836 1855 TATA CONSULTANCY Positive 4352.7 4319 4286 4263 4376 4400 4433 TATA CONSUMER PR Positive 963.55 955 946 939 970 977 986 TATA MOTORS LTD Negative 783 774 766 753 796 810 818 TATA POWER CO Negative 410.3 407 404 399 414 418 421 TATA STEEL LTD Neutral 144.47 144 143 142 146 147 149 TECH MAHINDRA LT Neutral 1745.4 1730 1715 1699 1761 1777 1792 179 177 1792 176 1777 1793 1761 1777 1793 1761 1777 1793 1761 1777 1793 1761 1772 1792 1761 1761 1	SYNGENE INTERNAT	Positive	910.6	896	881	872	920	929	943
TATA CONSULTANCY Positive 4352.7 4319 4286 4263 4376 4400 4433 TATA CONSUMER PR Positive 963.55 955 946 939 970 977 986 TATA MOTORS LTD Negative 783 774 766 753 796 810 818 TATA POWER CO Negative 410.3 407 404 399 414 418 421 TATA STEEL LTD Neutral 144.47 144 143 142 146 147 149 TECH MAHINDRA LT Neutral 1745.4 1730 1715 1699 1761 1777 1792 TITAN CO LTD Negative 3327.5 3300 3274 3252 3348 3370 3396 TORRENT PHARMA Neutral 3225.55 3203 3180 3144 3262 3298 3321 TRENT LTD Negative 6669.35 6608 6545 6444 6772 6873 <	TATA CHEMICALS	Neutral	1095.3	1084	1073	1064	1104	1113	1123
TATA CONSUMER PR Positive 963.55 955 946 939 970 977 986 TATA MOTORS LTD Negative 783 774 766 753 796 810 818 TATA POWER CO Negative 410.3 407 404 399 414 418 421 TATA STEEL LTD Neutral 144.47 144 143 142 146 147 149 TECH MAHINDRA LT Neutral 1745.4 1730 1715 1699 1761 1777 1792 TITAN CO LTD Negative 3327.5 3300 3274 3252 3348 3370 3396 TORRENT PHARMA Neutral 3225.55 3203 3180 3144 3262 3298 3321 TRENT LTD Negative 6669.35 6608 6545 6444 6772 6873 6936 TVS MOTOR CO LTD Negative 1112.05 10985 10850 10593 11376 11672	TATA COMM	Positive	1765.05	1745	1726	1690	1800	1836	1855
TATA MOTORS LTD Negative 783 774 766 753 796 810 818 TATA POWER CO Negative 410.3 407 404 399 414 418 421 TATA STEEL LTD Neutral 144.47 144 143 142 146 147 149 TECH MAHINDRA LT Neutral 1745.4 1730 1715 1699 1761 1777 1792 TITAN CO LTD Negative 3327.5 3300 3274 3252 3348 3370 3396 TORRENT PHARMA Neutral 3225.55 3203 3180 3144 3262 3298 3321 TRENT LTD Negative 6669.35 6608 6545 6444 6772 6873 6936 TVS MOTOR CO LTD Negative 2424.6 2401 2379 2346 2457 2491 2513 ULTRATECH CEMENT Negative 11121.05 10985 10850 10593 11376 11632 </td <td>TATA CONSULTANCY</td> <td>Positive</td> <td>4352.7</td> <td>4319</td> <td>4286</td> <td>4263</td> <td>4376</td> <td>4400</td> <td>4433</td>	TATA CONSULTANCY	Positive	4352.7	4319	4286	4263	4376	4400	4433
TATA POWER CO Negative 410.3 407 404 399 414 418 421 TATA STEEL LTD Neutral 144.47 144 143 142 146 147 149 TECH MAHINDRA LT Neutral 1745.4 1730 1715 1699 1761 1777 1792 TITAN CO LTD Negative 3327.5 3300 3274 3252 3348 3370 3396 TORRENT PHARMA Neutral 3225.55 3203 3180 3144 3262 3298 3321 TRENT LTD Negative 6669.35 6608 6545 6444 6772 6873 6936 TVS MOTOR CO LTD Negative 2424.6 2401 2379 2346 2457 2491 2513 ULTRATECH CEMENT Negative 11121.05 10985 10850 10593 11376 11632 11767 UNITED BREWERIES Positive 1900 1881 1863 1843 1919 <	TATA CONSUMER PR	Positive	963.55	955	946	939	970	977	986
TATA STEEL LTD Neutral 144.47 144 143 142 146 147 149 TECH MAHINDRA LT Neutral 1745.4 1730 1715 1699 1761 1777 1792 TITAN CO LTD Negative 3327.5 3300 3274 3252 3348 3370 3396 TORRENT PHARMA Neutral 3225.55 3203 3180 3144 3262 3298 3321 TRENT LTD Negative 6669.35 6608 6545 6444 6772 6873 6936 TVS MOTOR CO LTD Negative 2424.6 2401 2379 2346 2457 2491 2513 ULTRATECH CEMENT Negative 11121.05 10985 10850 10593 11376 11632 11767 UNITED BREWERIES Positive 1900 1881 1863 1843 1919 1939 1956 UPL LTD Neutral 551.75 543 533 526 561 5	TATA MOTORS LTD	Negative	783	774	766	753	796	810	818
TECH MAHINDRA LT Neutral 1745.4 1730 1715 1699 1761 1777 1792 TITAN CO LTD Negative 3327.5 3300 3274 3252 3348 3370 3396 TORRENT PHARMA Neutral 3225.55 3203 3180 3144 3262 3298 3321 TRENT LTD Negative 6669.35 6608 6545 6444 6772 6873 6936 TVS MOTOR CO LTD Negative 2424.6 2401 2379 2346 2457 2491 2513 ULTRATECH CEMENT Negative 11121.05 10985 10850 10593 11376 11632 11767 UNITED BREWERIES Positive 1900 1881 1863 1843 1919 1939 1956 UNITED SPIRITS Negative 1511.15 1475 1440 1413 1537 1564 1599 UPL LTD Neutral 448.4 443 438 433 453	TATA POWER CO	Negative	410.3	407	404	399	414	418	421
TITAN CO LTD Negative 3327.5 3300 3274 3252 3348 3370 3396 TORRENT PHARMA Neutral 3225.55 3203 3180 3144 3262 3298 3321 TRENT LTD Negative 6669.35 6608 6545 6444 6772 6873 6936 TVS MOTOR CO LTD Negative 2424.6 2401 2379 2346 2457 2491 2513 ULTRATECH CEMENT Negative 11121.05 10985 10850 10593 11376 11632 11767 UNITED BREWERIES Positive 1900 1881 1863 1843 1919 1939 1956 UNITED SPIRITS Negative 1511.15 1475 1440 1413 1537 1564 1599 UPL LTD Neutral 551.75 543 533 526 561 569 579 VEDANTA LTD Neutral 448.4 443 438 433 453 458 </td <td>TATA STEEL LTD</td> <td>Neutral</td> <td>144.47</td> <td>144</td> <td>143</td> <td>142</td> <td>146</td> <td>147</td> <td>149</td>	TATA STEEL LTD	Neutral	144.47	144	143	142	146	147	149
TORRENT PHARMA Neutral 3225.55 3203 3180 3144 3262 3298 3321 TRENT LTD Negative 6669.35 6608 6545 6444 6772 6873 6936 TVS MOTOR CO LTD Negative 2424.6 2401 2379 2346 2457 2491 2513 ULTRATECH CEMENT Negative 11121.05 10985 10850 10593 11376 11632 11767 UNITED BREWERIES Positive 1900 1881 1863 1843 1919 1939 1956 UNITED SPIRITS Negative 1511.15 1475 1440 1413 1537 1564 1599 UPL LTD Neutral 551.75 543 533 526 561 569 579 VEDANTA LTD Neutral 448.4 443 438 433 453 458 463 VODAFONE IDEA LT Positive 7.52 8 7 7 9 9 <t< td=""><td>TECH MAHINDRA LT</td><td>Neutral</td><td>1745.4</td><td>1730</td><td>1715</td><td>1699</td><td>1761</td><td>1777</td><td>1792</td></t<>	TECH MAHINDRA LT	Neutral	1745.4	1730	1715	1699	1761	1777	1792
TRENT LTD Negative 6669.35 6608 6545 6444 6772 6873 6936 TVS MOTOR CO LTD Negative 2424.6 2401 2379 2346 2457 2491 2513 ULTRATECH CEMENT Negative 11121.05 10985 10850 10593 11376 11632 11767 UNITED BREWERIES Positive 1900 1881 1863 1843 1919 1939 1956 UNITED SPIRITS Negative 1511.15 1475 1440 1413 1537 1564 1599 UPL LTD Neutral 551.75 543 533 526 561 569 579 VEDANTA LTD Neutral 448.4 443 438 433 453 458 463 VODAFONE IDEA LT Positive 7.52 8 7 7 9 9 9 VOLTAS LTD Neutral 1674.1 1649 1624 1606 1692 1710 1734 </td <td>TITAN CO LTD</td> <td>Negative</td> <td>3327.5</td> <td>3300</td> <td>3274</td> <td>3252</td> <td>3348</td> <td>3370</td> <td>3396</td>	TITAN CO LTD	Negative	3327.5	3300	3274	3252	3348	3370	3396
TVS MOTOR CO LTD Negative 2424.6 2401 2379 2346 2457 2491 2513 ULTRATECH CEMENT Negative 11121.05 10985 10850 10593 11376 11632 11767 UNITED BREWERIES Positive 1900 1881 1863 1843 1919 1939 1956 UNITED SPIRITS Negative 1511.15 1475 1440 1413 1537 1564 1599 UPL LTD Neutral 551.75 543 533 526 561 569 579 VEDANTA LTD Neutral 448.4 443 438 433 453 458 463 VODAFONE IDEA LT Positive 7.52 8 7 7 9 9 9 VOLTAS LTD Neutral 1674.1 1649 1624 1606 1692 1710 1734 WIPRO LTD Positive 589 582 575 571 593 597 604 </td <td>TORRENT PHARMA</td> <td>Neutral</td> <td>3225.55</td> <td>3203</td> <td>3180</td> <td>3144</td> <td>3262</td> <td>3298</td> <td>3321</td>	TORRENT PHARMA	Neutral	3225.55	3203	3180	3144	3262	3298	3321
ULTRATECH CEMENT Negative 11121.05 10985 10850 10593 11376 11632 11767 UNITED BREWERIES Positive 1900 1881 1863 1843 1919 1939 1956 UNITED SPIRITS Negative 1511.15 1475 1440 1413 1537 1564 1599 UPL LTD Neutral 551.75 543 533 526 561 569 579 VEDANTA LTD Neutral 448.4 443 438 433 453 458 463 VODAFONE IDEA LT Positive 7.52 8 7 7 9 9 9 VOLTAS LTD Neutral 1674.1 1649 1624 1606 1692 1710 1734 WIPRO LTD Positive 589 582 575 571 593 597 604 ZEE ENTERTAINMEN Positive 120.58 120 117 116 123 125 127 </td <td>TRENT LTD</td> <td>Negative</td> <td>6669.35</td> <td>6608</td> <td>6545</td> <td>6444</td> <td>6772</td> <td>6873</td> <td>6936</td>	TRENT LTD	Negative	6669.35	6608	6545	6444	6772	6873	6936
UNITED BREWERIES Positive 1900 1881 1863 1843 1919 1939 1956 UNITED SPIRITS Negative 1511.15 1475 1440 1413 1537 1564 1599 UPL LTD Neutral 551.75 543 533 526 561 569 579 VEDANTA LTD Neutral 448.4 443 438 433 453 458 463 VODAFONE IDEA LT Positive 7.52 8 7 7 9 9 9 VOLTAS LTD Neutral 1674.1 1649 1624 1606 1692 1710 1734 WIPRO LTD Positive 589 582 575 571 593 597 604 ZEE ENTERTAINMEN Positive 120.58 120 117 116 123 125 127	TVS MOTOR CO LTD	Negative	2424.6	2401	2379	2346	2457	2491	2513
UNITED SPIRITS Negative 1511.15 1475 1440 1413 1537 1564 1599 UPL LTD Neutral 551.75 543 533 526 561 569 579 VEDANTA LTD Neutral 448.4 443 438 433 453 458 463 VODAFONE IDEA LT Positive 7.52 8 7 7 9 9 9 VOLTAS LTD Neutral 1674.1 1649 1624 1606 1692 1710 1734 WIPRO LTD Positive 589 582 575 571 593 597 604 ZEE ENTERTAINMEN Positive 120.58 120 117 116 123 125 127	ULTRATECH CEMENT	Negative	11121.05	10985	10850	10593	11376	11632	11767
UPL LTD Neutral 551.75 543 533 526 561 569 579 VEDANTA LTD Neutral 448.4 443 438 433 453 458 463 VODAFONE IDEA LT Positive 7.52 8 7 7 9 9 9 VOLTAS LTD Neutral 1674.1 1649 1624 1606 1692 1710 1734 WIPRO LTD Positive 589 582 575 571 593 597 604 ZEE ENTERTAINMEN Positive 120.58 120 117 116 123 125 127	UNITED BREWERIES	Positive	1900	1881	1863	1843	1919	1939	1956
VEDANTA LTD Neutral 448.4 443 438 433 453 458 463 VODAFONE IDEA LT Positive 7.52 8 7 7 9 9 9 VOLTAS LTD Neutral 1674.1 1649 1624 1606 1692 1710 1734 WIPRO LTD Positive 589 582 575 571 593 597 604 ZEE ENTERTAINMEN Positive 120.58 120 117 116 123 125 127	UNITED SPIRITS	Negative	1511.15	1475	1440	1413	1537	1564	1599
VODAFONE IDEA LT Positive 7.52 8 7 7 9 9 9 VOLTAS LTD Neutral 1674.1 1649 1624 1606 1692 1710 1734 WIPRO LTD Positive 589 582 575 571 593 597 604 ZEE ENTERTAINMEN Positive 120.58 120 117 116 123 125 127	UPL LTD	Neutral	551.75	543	533	526	561	569	579
VOLTAS LTD Neutral 1674.1 1649 1624 1606 1692 1710 1734 WIPRO LTD Positive 589 582 575 571 593 597 604 ZEE ENTERTAINMEN Positive 120.58 120 117 116 123 125 127	VEDANTA LTD	Neutral	448.4	443	438	433	453	458	463
WIPRO LTD Positive 589 582 575 571 593 597 604 ZEE ENTERTAINMEN Positive 120.58 120 117 116 123 125 127	VODAFONE IDEA LT	Positive	7.52	8	7	7	9	9	9
ZEE ENTERTAINMEN Positive 120.58 120 117 116 123 125 127	VOLTAS LTD	Neutral	1674.1	1649	1624	1606	1692	1710	1734
	WIPRO LTD	Positive	589	582	575	571	593	597	604
ZYDUS LIFESCIENC Positive 953 946 939 927 965 977 984	ZEE ENTERTAINMEN	Positive	120.58	120	117	116	123	125	127
	ZYDUS LIFESCIENC	Positive	953	946	939	927	965	977	984

Gladiators Stocks: Open Recommendations



Date	Scrip Name	СМР	Strategy	Recommendations Price	Target	Stoploss	Time Frame
25-Nov-24	Ramco Cement	961	Buy	950-970	1070	895	3 Months
6-Nov-24	L&T	3706	Buy	3550-3615	4060	3340	3 Months
6-Nov-24	Sona BLW Precision Forgings	676	Buy	692-710	795	654	3 Months
24-Sep-24	Syngene International	912	Buy	860-881	980	819	3 Months

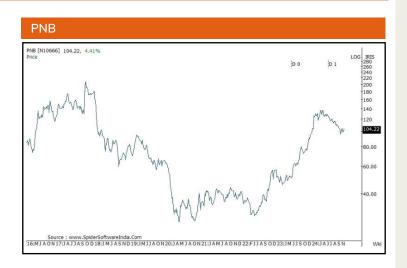
All the recommedations are in Cash segment

Back to Top

Price history of last three years









Product Guidelines...



- In case of intraday stock recommendations, execute the trade within +/- 0.25% of the recommended range provided in the report. The stock recommendation has to be execute after the first 5 minutes of trade and only up to 11:00 am. In case of Nifty future execute after the first 5 minutes of trade and up to 03:00 pm
- In case of positional recommendations, execute the recommendations in the range provided in the report
- Once the recommendation is executed, it is advisable to maintain strict stop loss as provided in the report. For positional recommendation maintain stop loss on daily closing basis
- We adapt a trading strategy of booking 50% profit when the position is in profit by 4-5% and trail stop loss on remaining position to the entry point (In case of positional stock recommendations)
- In case of intra day Nifty futures recommendation, once recommendation is activated, consider booking 50% profit near 1st Target (tolerance of 3 points) and trail stop loss to cost for remaining positions
- If the recommended intra day stock hits the target price before getting activated, then it is considered not initiated
- The Intra day recommendations are valid only for the day and should be squared off by 15:10 hrs. The positional recommendations are valid only for the prescribed period and are to be squared off at the end of mentioned period unless communicated otherwise through separate mail or on i-click to gain page
- Only stocks in derivatives segment have been considered for intra day recommendations
- Medium to long-term prospects of a stock does not have any bearing on the intra day view

Trading portfolio allocation

- It is recommended to spread out the trading corpus in a proportionate manner between the various technical research products
- Please avoid allocating the entire trading corpus to a single stock or a single product segment
- Within each product segment it is advisable to allocate equal amount to each recommendation
- For example: The 'Momentum Pick' product carries 2 to 4 intraday recommendations. It is advisable to allocate equal amount to each recommendation

Recommended product wise portfolio allocation



Product		ations Max allocation In 1 Stock	Number of Calls	Return Objective	Duration
Momentum Picks Intraday	s- 10%	30-50%	2 Stocks	1-2%	Intraday
Momentum Picks Positional	s- 25%	8-10%	8-10 Per Month	5-8%	14 Days
Gladiator Stocks	35%	10-13%	Opportunity Based	15-20%	6 Months
Yearly Technical	25%	12-15%	7-9 Per Year	20-30%	1 Year
Cash	5%				
	100%				

-

Candlesticks Glossary



Candlestick patterns describe the market sentiment for the specified period. Some of the formations suggest reversal of sentiment (trend) and, therefore, are important for a chart reader. By themselves, the patterns do not carry any price target but only an indication of change in market behaviour. More importance needs to be given to the placement of the pattern within larger trend

Morning Star: Potential bottom reversal pattern made of three candle lines. The first sizeable black candle reflects a market in which the bears are in complete charge. The next candle line--the small real body--shows a slight diminution of the bearish force. The white candle that makes up the last part of the morning star visually displays the bulls are gaining the upper hand. Lowest low amongst three candles becomes technical support

Bullish Engulfing Line: A potential bottom reversal pattern. This pattern typically appears at the culmination of a decline or downtrend. The market falls, and a black candle forms (ideally a small black candle). Next, a white real body wraps around the prior session's black body. Low of the pattern becomes short term support for prices

Piercing Line: Potential bottom reversal pattern. A black body forms in the downtrend. The market continues moving south on the next session's open but that session culminates in a white real body that closes (e.g. pierces) than half way or more into the prior black body. Lowest low between two candles is referred to as technical support for prices

Hammer: A candlestick line which, during a downtrend, has a very long lower shadow and small real body (black or white) at the top end of the session's range. There should be no, or a very small, upper shadow. Pattern suggests buying support during declines and needs confirmation in terms of sustainability of prices above head of the Hammer in following session

Evening Star: Potential Top reversal pattern made of three candle lines. Comparable with a traffic signal. First white candle reflects a market in bullish trend. The next candle line--the small real body—warns waning momentum. The black candle that completes the evening star visually exhibits that prior up trend has stopped or reversed

Bearish Engulfing Line: Potential top reversal signal. This two candlestick pattern emerges during a rally. A black candle real body wraps around a white real body (classically a small white candle) Highest high between two candles becomes resistance level for prices for future reference

Dark Cloud cover: A dark cloud cover forms a top reversal pattern. The first session should be a strong, white real body. The second session's price opens over the prior session's high (or above the prior session's close). By the end of the second session, it closes near the low of the session and should fall well into the prior session's white body. Pattern suggests that market has a poor chance of rising immediately

Shooting Star: A single candlestick line during a rally in which there is a small real body (white or black) at the bottom end of the session's range and a very long upper shadow. The candle line should also have little or no lower shadow. Pattern suggest the trouble for prices overhead

Continuation Patterns: Other than widely known Candlestick reversal patterns discussed above, there are numerous patterns mentioned in literature on Candlestick which describe the continuation of existing sentiments i.e. bullish or bearish. We have refrained from mentioning names of these patterns to avoid confusion. However, the remark Continuation Pattern refers to bullish or bearish candlestick patterns which suggest continuation of existing trend





Pankaj Pandey Head – Research pankaj.pandey@icicisecurities.com

ICICI Direct Research Desk,
ICICI Securities Limited,
Third Floor, Brillanto House,
Road No 13, MIDC,
Andheri (East)
Mumbai – 400 093
research@icicidirect.com

Disclaimer



We/l,DharmeshShah, NinadTamhanekar,VinayakParmarResearchAnalysts,authors and the names subscribed to this report,hereby certify that all of the views expressed in this research report accurately reflect our views about the subject issuer(s) or securities. We also certify that no part of our compensation was ,is ,or will be directly or indirectly related to the specific recommendation(s) or view(s) in this report. Analysts are not registered as research analysts by FINRA and are not associated persons of the ICICISecurities Inc. It is also confirmed that above mentioned Analysts of this report have not receive dany compensation from the companies mentioned in the report in the preceding twelve months and do not serve as an officer,direct or or employee of the companies mentioned in the report.

Terms & conditions and other disclosures:

ICICI Securities Limited (ICICI Securities) is a full-service, integrated investment banking and is, inter alia, engaged in the business of stock brokering and distribution of financial products.

ICICI Securities is Sebi registered stock broker, merchant banker, investment adviser, portfolio manager and Research Analyst. ICICI Securities is registered with Insurance Regulatory Development Authority of India Limited (IRDAI) as a composite corporate agent and with PFRDA as a Point of Presence. ICICI Securities Limited Research Analyst SEBI Registration Number – INH000000990. ICICI Securities Limited SEBI Registration is INZ000183631 for stock broker. Registered Office Address: ICICI Venture House, Appasaheb Marathe Marg, Prabhadevi, Mumbai - 400 025. CIN: L67120MH1995PLC086241, Tel: (91 22) 6807 7100. ICICI Securities is a subsidiary of ICICI Bank which is India's largest private sector bank and has its various subsidiaries engaged in businesses of housing finance, asset management, ife insurance, venture capital fund management, etc. ("associates"), the details in respect of which are available on www.icicibank.com. Investments in securities market are subject to market risks. Read all the related documents carefully before investing.

Registration granted by Sebi and certification from NISM in no way guarantee performance of the intermediary or provide any assurance of returns to investors. None of the research recommendations promise or guarantee any assured, minimum or risk-free return to the investors.

Name of the Compliance officer (Research Analyst): Mr. Atul Agrawal

Contact number: 022-40701000 E-mail Address: complianceofficer@icicisecurities.com

For any queries or grievances: Mr. Bhavesh Soni Email address: headservicequality@icicidirect.com Contact Number: 18601231122

Recommendation in reports based on technical and derivative analysis centre on studying charts of a stock's price movement, outstanding positions, trading volume etc as opposed to focusing on a company's fundamentals and, as such, may not match with the recommendation in fundamental reports. Investors may visit icicidirect.com to view the Fundamental and Technical Research Reports. Our proprietary trading and investment businesses may make investment decisions that are inconsistent with the recommendations expressed herein.

ICICI Securities Limited has two independent equity research groups: Institutional Research and Retail Research. This report has been prepared by the Retail Research. The views and opinions expressed in this document may or may not match or may be contrary with the views, estimates, rating, target price of the Institutional Research.

The information and opinions in this report have been prepared by ICICI Securities and are subject to change without any notice. The report and information contained herein is strictly confidential and meant solely for the selected recipient and may not be altered in any way, transmitted to, copied or distributed, in part or in whole, to any other person or to the media or reproduced in any form, without prior written consent of ICICI Securities. While we would endeavour to update the information herein on a reasonable basis, ICICI Securities is under no obligation to update or keep the information current. Also, there may be regulatory, compliance or other reasons that may prevent ICICI Securities from doing so. Non-rated securities indicate that rating on a particular security has been suspended temporarily and such suspension is in compliance with applicable regulations and/or ICICI Securities policies, in circumstances where ICICI Securities might be acting in an advisory capacity to this company, or in certain other circumstances.

This report is based on information obtained from public sources and sources believed to be reliable, but no independent verification has been made nor is its accuracy or completeness guaranteed. This report and information herein is solely for informational purpose and shall not be used or considered as an offer document or solicitation of offer to buy or sell or subscribe for securities or other financial instruments. Though disseminated to all the customers simultaneously, not all customers may receive this report at the same time. ICICI Securities will not treat recipients as customers by virtue of their receiving this report. Nothing in this report constitutes investment, legal, accounting and tax advice or a representation that any investment or strategy is suitable or appropriate to your specific circumstances. The securities discussed and opinions expressed in this report may not be suitable for all investors, who must make their own investment decisions, based on their own investment objectives, financial positions and needs of specific recipient. This may not be taken in substitution for the exercise of independent judgment by any recipient. The recipient should independently evaluate the investment risks. The value and return on investment may vary because of changes in interest rates, foreign exchange rates or any other reason. ICICI Securities accepts no liabilities whatsoever for any loss or damage of any kind arising out of the use of this report. Past performance is not necessarily a guide to future performance. Investors are advised to see Risk Disclosure Document to understand the risks associated before investing in the securities markets. Actual results may differ materially from those set forth in projections. Forward-looking statements are not predictions and may be subject to change without notice.

ICICI Securities or its associates might have managed or co-managed public offering of securities for the subject company or might have been managed by the subject company for any other assignment in the past twelve months.

ICICI Securities or its associates might have received any compensation from the companies mentioned in the report during the period preceding twelve months from the date of this report for services in respect of managing or co-managing public offerings, corporate finance, investment banking or merchant banking, brokerage services or other advisory service in a merger or specific transaction.

ICICI Securities or its associates might have received any compensation for products or services other than investment banking or merchant banking or brokerage services from the companies mentioned in the report in the past twelve months.
ICICI Securities encourages independence in research report preparation and strives to minimize conflict in preparation of research report. ICICI Securities or its associates or its analysts did not receive any compensation or other benefits from the companies mentioned in the report or third party in connection with preparation of the research report. Accordingly, neither ICICI Securities nor Research Analysts and their relatives have any material conflict of interest at the time of publication of this report.

Compensation of our Research Analysts is not based on any specific merchant banking, investment banking or brokerage service transactions. ICICI Securities or its subsidiaries collectively or Research Analysts or their relatives do not own 1% or more of the equity securities of the Company mentioned in the report as of the last day of the month preceding the publication of the research report.

Since associates of ICICI Securities and ICICI Securities as a entity are engaged in various financial service businesses, they might have financial interests or actual/ beneficial ownership of one percent or more or other material conflict of interest various companies including the subject company/companies mentioned in this report.

ICICI Securities may have issued other reports that are inconsistent with and reach different conclusion from the information presented in this report. Neither the Research Analysts nor ICICI Securities have been engaged in market making activity for the companies mentioned in the report.

We submit that no material disciplinary action has been taken on ICICI Securities by any Regulatory Authority impacting Equity Research Analysis activities.

This report is not directed or intended for distribution to, or use by, any person or entity who is a citizen or resident of or located in any locality, state, country or other jurisdiction, where such distribution, publication, availability or use would be contrary to law, regulation or which would subject ICICI Securities and affiliates to any registration or licensing requirement within such jurisdiction. The securities described herein may or may not be eligible for sale in all jurisdictions or to certain category of investors. Persons in whose possession this document may come are required to inform themselves of and to observe such restriction.