

Key Indices Update

Indices	Close	Change (%)
Nifty	19811.85	0.14 7
Sensex	66023.24	0.14 7
Midcap	42027.10	0.34 7
Smallcap	13689.95	ע 1.21

Trend Strength Indicator

Nifty 50 Stocks above	NSE Advance /
200 EMA	Decline
43	1210/1206

Key Data

Data	Current	Previous
Dow Jones	35,273.0	35,088.3
U.S. Dollar Index	103.89	103.57
Brent Crude (USD/BBL)	81.69	82.45
US 10Y Bond Yield (%)	4.41	4.40
India 10Y Bond Yield (%)	7.25	7.27

Sectoral Data

Sector	Close	Change (%)
Banking	43462.65	ע 0.52
Auto	16974.60	0.68 7
Energy	28485.55	0.46 7
Finservice	20747.65	ע 80.0
FMCG	52691.60	0.43 7
IT	32561.15	0.73 7
Media	2268.80	لا 0.82
Metal	6795.85	ע 0.85
Pharma	16073.30	0.65 7
Realty	694.00	لا 0.69 ل ا

Flls F&O Data

Sector	Buy/Sell	Change in Ol
Index Futures	368.54	1.81%
Index Options	-23736.55	-24.71%
Stock Futures	-1101.7	2.00%
Stock Options	170.03	-0.42%

Fll & Dll Cash Segment (₹ in cr)

Category	Amount	MTD	YTD
FII	-307	-7819	-59159
DII	721	10662	166882

				NOV 23, 2023
Fundamental			R	efer Page 02
Stock for Investment				
Stock Name	Sector	*CMP (₹)	TP (₹)	Upside (%)
ASIANPAINT	Paints	3,133	3,939	25.7%
			*CN	1P as on Nov 22, 2023

Top News

- + Tata Steel announced approval of allotment of 7.6 Cr shares to eligible shareholders of Tata Steel Long Products .
- Welspun Corp announced that its subsidiary Sintex BAPL has got Odisha Government's nod for its proposal to invest Rs 479.5 Cr.

Technical

Refer Page 03-04

- Nifty remained range-bound and settled almost unchanged, in line with the global peers.
- On the sectoral front, IT, pharma and auto edged higher while metal, banking and realty ended in the red.
- + Banking continued to weigh on the sentiment and buying in other heavyweights capped the damage.
- + Stock of the Day- GODREJCP.

Derivatives

Refer Page 05-06

- + FIIs **continued marginal buying** in Index futures; this time it was worth INR 368 cr. However they were **sellers** in stock futures.
- Nifty & Banknifty futures added 4.4% & 16.8% in their OI respectively.
- + IVs **declined**; Nifty @ 9.9% and Banknifty @ 12.6%.
- Nifty 19,800 PE & 20,000 CE added over 1 lakh contracts each in OI with decline in IVs; PCR-OI at 1.07.
- Banking names like KOTAKBANK, INDUSINDBK, SBIN, AUBANK & IDFCFIRSTB added Shorts.



Fundamental

Top News





Technicals

Remained range bound for yet another session. Stay stock-specific.

NIFTY	S1	S2	RI	R2
19811.85 7128.45 (0.14%)	19680	19570	19870	20000
Technical Chart : Daily	Formation	settled the glob + On the auto ed and rea + Banking sentime heavyw	almost unchang al peers. sectoral front, IT ged higher while r Ity ended in the re continued to ent and buyi eights capped th	, pharma and metal, banking ed. weigh on the ng in other e damage.
	175	w + We reit	erate our posit	

- Banking continued to weigh on the sentiment and buying in other heavyweights capped the damage.
- We reiterate our positive view and suggest preferring sectors other than banking for long trades.

BANKNIFTY	S1	S2	R1	R2
43449.60 ⊻239.55 (0.55%)	43300	43000	43650	43900

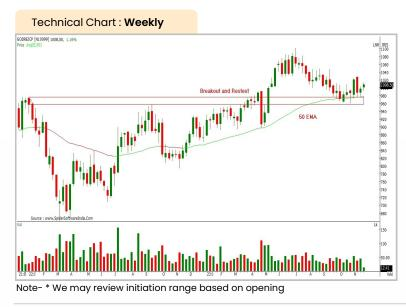


- Banking index partially recouped it early + losses in the last hour and closed lower by half a percent.
- Barring Axisbank, all other banking major ended in red. Whereas Kotak bank and Indusind bank were among the top losers.
- It has a support around 43300 zone, which coincides with its long term moving average i.e. 200 DEMA.
- ahead, sustainability below Going 43300, would further deteriorate the trend.



Technicals

Stock of the day	Recom.	СМР (₹)	Range*	SL	Target
GODREJCP	BUY	1008.50	1006-1010	980	1065



Price

469.35

417.00

177.00

1165.50

330.00

Price %

19.99 7

8.54 7

7.34 7

6.47 7

5.45 7

- + The **primary trend** of the **Godrejcp** remains **bullish**, as its has been forming series of **higher highs and lows.**
- + It has rebounded higher finding support around its **previous resistance zone** which **coincides with 50 WEMA**.
- + Stock has registered a **breakout from descending channel** adding further positivity.
- + We thus recommend creating fresh longs in the mentioned range

Name	Price	Price %	-
BALRAMCHIN	463.30	3.33 7	Rang B
BHARATFORG	1097.95	1.87 7	nge B Break
POWERGRID	211.20	1.08 7	nge Breakou Breakdown
TATACONSUM	928.60	0.10 7	vn (out
_	_	_	_

Name	Price	Price %	Тор
DALBHARAT	2152.45	لا 2.71	ហ
ABB	4235.00	2.54 🛛	F&O
NATIONALUM	91.40	2.45 🖌	
IBULHSGFIN	182.55	ע 2.25	Losers
IDEA	13.55	ע 2.17	Ľ

Name	Price	Price %	_
AMBUJACEM	414.30	ע 1.39	Bearish
CUB	148.70	لا 1.52	
IBULHSGFIN	182.55	2.25 🛛	Charts
MGL	1020.50	لا 1.60	Irts
VEDL	236.30	لا 1.66	

Momentum Stocks Midcap Name

VTL

NIACL

CGPOWER

CARBORUNIV

AEGISCHEM

Top 5 F&O Gainers 7 Name **Price** Price % BPCL 402.35 3.70 7 BALRAMCHIN 463.30 3.33 7 AUROPHARMA 1053.25 2.53 7 JUBLFOOD 530.15 2.26 7 BHARATFORG 1097.95 1.87 7

me	Price	Price %
BALRAMCHIN	463.30	3.33 7
CIPLA	1272.90	1.57 7
HEROMOTOCO	3422.90	1.37 7
NTPC	253.45	1.38 7
POWERGRID	211.20	1.08 7

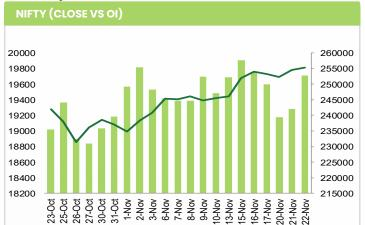


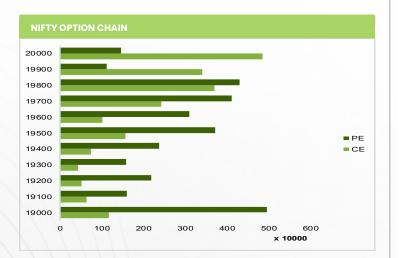
Derivatives

Substantial OI added in Banknifty futures and its frontline components. Keep an eye.

Nifty	
Nifty	19811.85
OI (In contracts)	252774
CHANGE IN OI (%)	4.40
PRICE CHANGE (%)	0.14
IMPLICATION	LONG BUILDUP

- Nifty futures closed above VWAP of 19,843 with an addition of 4.4% OI. 19,800 PE added meaningful OI with a decline in IVs.
- Index tested 19,700, witnessed a decent bounce thereafter and managed to end with marginal gains. A mixed trend was visible on the sectoral front wherein IT, AUTO & PHARMA edged higher. With support at 19,600-700 holding well with strong put base around those levels, we anticipate index to cross it's hurdle at 19,850 in the near term. It's Prudent to Continue Buying the Dips with 19,550 as Stop.

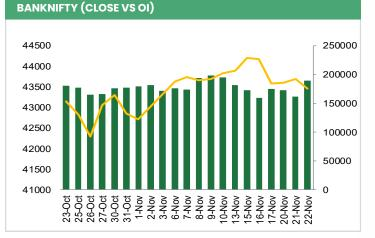


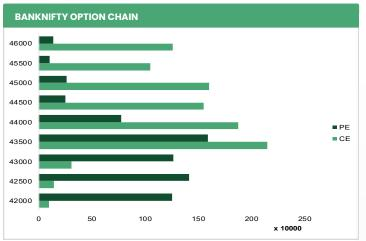


Banknifty

Banknifty	43449.60
OI (In lakhs)	188742
CHANGE IN OI (%)	16.76
PRICE CHANGE (%)	-0.55
IMPLICATION	SHORT BUILDUP

- Banknifty futures closed above VWAP of 43,560 with 16.8% OI addition. 43,500 & above calls added noticeable OI with decline in IVs.
- Tested its major support around 43,200, Banknifty ended losing half a percent on weekly expiry day. Substantial OI added in its futures. Barring AXISBANK, all majors ended in red with INDUSINDBK being the top loser. With 43,800 hurdles still in place, Avoid Fresh Positional Longs. Meanwhile Stay Stock Specific & Continue Playing the Range: 43,300-44,000 with Negative Bias.





Religare Broking Ltd.



Derivatives

dn	Symbol	Price	Price %	OI	OI %
	BPCL	402.15	3.5	17400	13.3
Buildup	BATAINDIA	1618.7	1.2	6540	13.1
	IEX	144.05	1.1	17249	10.0
Long	BAJAJ-AUTO	5775.1	1.4	23024	8.5
	ICICIPRULI	559.45	0.4	6384	8.5

Nifty 50

Symbol	Price	Price %	OI	OI %
INDUSINDBK	1469.7	-2.2	51143	7.4
ΚΟΤΑΚΒΑΝΚ	1751.2	-1.1	67207	7.3
SBIN	560.55	-0.6	86411	6.8
AUBANK	718.25	-0.6	15198	6.2
ICICIBANK	924.6	-0.3	147271	5.5

Symbol	Price	Price %	OI	OI %
ADANIENT	2181.0	-1.1	35604	2.4
ADANIPORTS	794.8	-1.1	71068	-0.3
APOLLOHOSP	5549.5	1.2	17892	1.7
ASIANPAINT	3141.0	-0.1	27765	-0.5
AXISBANK	1001.2	0.6	80898	3.6
BAJAJ-AUTO	5775.1	1.4	23024	8.5
BAJAJFINSV	1629.7	0.9	17297	2.2
BAJFINANCE	7151.5	0.3	58383	1.8
BHARTIARTL	973.2	0.1	39841	2.0
BPCL	402.2	3.5	17400	13.3
BRITANNIA	4699.6	-0.2	10430	0.2
CIPLA	1276.0	1.4	15910	7.2
COALINDIA	333.2	-0.5	30814	0.2
DIVISLAB	3717.6	-0.3	13649	1.6
DRREDDY	5685.3	0.3	26625	4.1
EICHERMOT	3846.6	-0.1	17655	-0.1
GRASIM	1976.1	-0.4	22103	1.2
HCLTECH	1333.7	0.4	19463	1.5
HDFCBANK	1516.7	-0.2	298033	2.1
HDFCLIFE	670.4	0.3	15082	1.9
HEROMOTOCO	3419.2	1.0	12626	-0.1
HINDALCO	502.2	-1.1	25404	3.7
HINDUNILVR	2528.2	0.5	29490	1.9
ICICIBANK	924.6	-0.3	147271	5.5
INDUSINDBK	1469.7	-2.2	51143	7.4

Stock Dynamics

- BPCL found support near previous resistance of 390 levels and saw a sharp rise in price supported by rising OI. Maintain a positive stance with stop at 388.
- BATAINDIA holding above the 1580 mark traded on a positive note with substantial OI addition. Continue holding longs with a stop at 1578.
- + IEX continued to add OI for the 3rd consecutive day. Use dips towards 135 to go long for a target near 150.
- BAJAJ-AUTO extended its gains rising for the 6th straight day, currently trading at all-time highs, avoid chasing the price and use dips towards 5500 for creating fresh longs.
- INDUSINDBK after breaking down from its previous range near 1500 added significant OI with fall in price. Avoid fresh longs until 1480 is reclaimed.
- KOTAKBANK saw a fall in price with addition of OI after rejecting from 1760 levels. Prudent to avoid longs and maintain a Sell on rise view.
- + SBIN continues to add massive OI while trading on a negative note, Use bounce to Go short in with stop above 568.

Symbol	Price	Price %	OI	OI %
INFY	1463.3	1.3	67956	4.7
ITC	441.3	0.8	36265	2.1
JSWSTEEL	771.6	-0.8	27059	1.7
KOTAKBANK	1751.2	-1.1	67207	7.3
LT	3094.3	0.3	31032	4.2
LTIM	5576.9	0.7	9865	1.5
M&M	1548.9	-1.1	42771	3.5
MARUTI	10515.2	-0.3	49386	-6.7
NESTLEIND	24446.7	-0.1	9048	3.5
NTPC	254.0	1.5	32220	2.4
ONGC	191.6	-0.1	14639	-1.5
POWERGRID	212.4	1.3	17841	-0.1
RELIANCE	2391.2	0.4	176829	-0.6
SBILIFE	1432.4	0.5	9728	3.0
SBIN	560.6	-0.6	86411	6.8
SUNPHARMA	1206.8	0.2	32304	-1.4
TATACONSUM	932.1	0.1	11893	1.6
TATAMOTORS	683.6	0.2	49490	1.9
TATASTEEL	126.3	-0.3	36762	1.6
TCS	3530.6	0.5	71741	0.8
TECHM	1218.2	0.8	25692	1.6
TITAN	3434.1	0.9	15529	0.9
ULTRACEMCO	8769.2	0.5	12001	2.7
UPL	566.4	0.5	24558	-1.2
WIPRO	401.9	0.2	29323	0.6



Research Team

Name	Email ID
Siddarth Bhamre	siddarth.bhamre@religare.com
Ajit Mishra	ajit.mishra@religare.com
Manoj M Vayalar	manoj.vayalar@religare.com
Nirvi Ashar	nirvi.ashar@religare.com
Gaurav Arora	gaurav.arora3@religare.com
Akshay Tiwari	akshay.tiwari@religare.com
Abhijeet Banerjee	abhijeet.banerjee@religare.com
Gaurav Sharma	gauravsharma2@religare.com
Rohan Shah	rohan.shah@religare.com
Riddhika Mirajkar	riddhika.mirajkar@religare.com
Ashwani Harit	ashwani.harit@religare.com



Disclaimer

Before you use this research report, please ensure to go through the disclosure inter-alia as required under Securities and Exchange Board of India (Research Analysts) Regulations, 2014 and Research Disclaimer at the following link: <u>https://www.religareonline.com/disclaimer</u>

Specific analyst(s) specific disclosure(s) inter-alia as required under Securities and Exchange Board of India (Research Analysts) Regulations, 2014 is/ are as under:

Statements on ownership and material conflicts of interest, compensation- Research Analyst (RA) [Please note that only in case of multiple RAs, if in the event answers differ inter-se between the RAs, then RA specific answer with respect to questions under F(a) to F(j) below, are given separately]:

S. No.	Statement		wer
		Yes	No
	I/we or any of my/our relative has any financial interest in the subject company? [If answer is yes, nature of Interest is given below this table]		No
	I/we or any of my/our relatives, have actual/beneficial ownership of one percent. or more securities of the subject company, at the end of the month immediately preceding the date of publication of the research report or date of the public appearance?		No
	I/we or any of my/our relative, has any other material conflict of interest at the time of publication of the research report or at the time of public appearance?		No
	I/we have received any compensation from the subject company in the past twelve months?		No
	I/we have managed or co-managed public offering of securities for the subject company in the past twelve months?		No
	I/we have received any compensation for brokerage services from the subject company in the past twelve months?		No
	I/we have received any compensation for products or services other than brokerage services from the subject company in the past twelve months?		No
	I/we have received any compensation or other benefits from the subject company or third party in connection with the research report?		No
	I/we have served as an officer, director or employee of the subject company?		No
	I/we have been engaged in market making activity for the subject company?		No

Nature of Interest if answer to F(a) above is Yes:

[Please note that only in case of multiple RAs and if the answers differ inter-se between the RAs, then RA specific answer with respect to questions under F(a) to F(j) above, are given below]

SS. No.	Name(s) of RA.	Signatures of RA	Serial Question of question which the signing RA needs to make a separate declaration / answer	Yes	No

Copyright in this document vests exclusively with RBL. This information should not be reproduced or redistributed or passed on directly or indirectly in any form to any other person or published, copied, in whole or in part, for any purpose, without prior written permission from RBL. We do not guarantee the integrity of any emails or attached files and are not responsible for any changes made to them by any other person.

No representations are being made about the performance or activities unless accompanied by data regarding performance, disclosures of all the risk factors, etc. and disclaimer that "Such representations are not indicative of future results