

Key Indices Update

Indices	Close	Change (%)
Nifty	22123.65	0.54 7
Sensex	72996.31	0.73 7
Midcap	47837.35	0.06 7
Smallcap	15263.90	0.96 7

Trend Strength Indicator

Nifty 50 Stocks above	NSE Advance /
200 EMA	Decline
42	1124/ <mark>1465</mark>

Key Data

Data	Current	Previous
Dow Jones	39,760.1	39,282.3
U.S. Dollar Index	104.43	104.30
Brent Crude (USD/BBL)	85.70	86.25
US 10Y Bond Yield (%)	4.19	4.24
India 10Y Bond Yield (%)	7.07	7.09

Sectoral Data

Sector	Close	Change (%)
Banking	46850.90	0.54 7
Auto	21180.60	0.68 7
Energy	38717.40	0.75 7
Finservice	22502.50	0.12 7
FMCG	53597.65	ע 0.17
IT	34794.80	لا 0.50
Media	1804.85	ע 0.78
Metal	8154.95	لا 80.0
Pharma	18814.90	0.03 7
Realty	893.20	0.56 7

Flls F&O Data

Sector	Buy/Sell	Change in OI
Index Futures	-1115.89	9.62%
Index Options	-14661.51	-13.97%
Stock Futures	-2541.17	2.68%
Stock Options	606.18	-17.08%

Fll & Dll Cash Segment (₹ in cr)

Category	Amount	MTD	YTD
FII	2170	5589	-46870
DII	1198	50781	104091

				MAR 28, 202	24
Fundamental			Refe	er Page 02	
Stock for Investr	nent				
Stock Name	Sector	*CMP (₹)	^TP (₹)	Upside	
JYOTHYLAB	FMCG	446	596	33.6%	
^Time horizon - 9-12 Months			*CMF	as on Mar 27, 2024	

Top News

- Bharat Heavy Electricals has received an order from Adani
 Power for setting up the Thermal Power Plant at Raigarh,
 Chhattisgarh.
- + Dr. Reddy's Laboratories enters into exclusive distribution partnership with Sanofi Healthcare India Private Company.

Technical

Refer Page 03-04

Market Radiance

- Nifty showed strength amid mixed cues and gained over half a percent.
- Mixed trend continued on the sectoral front wherein energy and auto performed well while IT and FMCG closed in the red.
- Nifty has finally surpassed the hurdle of short term moving average i.e. 20 DEMA but we need sustainability above 22,200 to extend the rebound.
- + Stock of the Day MFSL.

Derivatives

Refer Page 05-06

- + FIIs selling continues, they sold Index and Stock futures worth INR 1116 cr & 2541cr respectively.
- + Nifty futures added 4.1% in its OI with Positive price movement.
- Banknifty futures starting new series with 3,32,191 contracts in OI;
 Rollovers were on the higher side; at 87%.
- Nifty 22,100 PE added 1.4 lakh contracts in OI with other strikes also seen addition in good quantum; PCR-OI at 1.16.
- + Longs formed in ZEEL, TATACHEM, TITAN, IGL & HINDCOPPER.





Market Radiance

Fundamental

Top News







Technicals

Surpassed hurdle of 20 EMA. Continue with stock-specific approach.

NIFTY	S1	S2	RI	R2
22123.65 7 118.95 (0.54%)	22050	21950	22200	22350



- + Nifty showed strength amid mixed cues and gained over half a percent.
- + Mixed trend continued on the sectoral front wherein energy and auto performed well while IT and FMCG closed in the red.
- Nifty has finally surpassed the hurdle of short term moving average i.e. 20 DEMA but we need sustainability above 22,200 to extend the rebound.
- + Traders should remain focused on stock selection and risk management.

BANKNIFTY	S1	S2	RI	R2
46785.95 7 185.75 (0.40%)	46550	46300	47000	47400



- + Banking index remained volatile throughout the day and finally closed marginally higher.
- Private banks outshined the PSU Banks, wherein HDFC Bank and Axis Bank contributed the maximum. Whereas SBIN and BankBaroda remained under pressure.
- Banking index continues to oscillate in a range for forth session in a row, around its short term moving average i.e. 20 DEMA.

 Going ahead, sustainability above 47000 would be crucial to extend the recovery towards 47400 zones.



Market Radiance

Technicals

Stock of the day	Recom.	СМР (₹)	Range*	SL	Target
MFSL	BUY	1015.80	1013-1017	988	1070



- MFSL has registered a breakout from the brief consolidation with strong volumes, offering fresh buying opportunity.
- + At the similar juncture, it has **recorded a breakout** from the **intermediate falling resistance trendline**.
- Following price action and formation of bullish gap pattern, suggests price to gradually inch higher to challenge its previous swing high.
- + We thus recommend creating fresh longs in the mentioned range.

(0	Name	Price	Price %
	IIFL	351.95	9.51 7
n St ap	JMFINANCIL	78.60	9.24 7
Momentum Midca	NLCINDIA	233.10	8.42 7
ame	BSE	2463.60	6.64 7
ž	JAMNAAUTO	132.80	5.40 7

Name	Price	Price %	-
ABB	6279.35	5.89 7	Rang B
NAUKRI	5475.55	4.96 7	nge B Break
METROPOLIS	1728.90	4.52 7	nge Breakou Breakdown
MFSL	1015.80	2.84 7	/n /n
BAJAJ-AUTO	9162.50	2.25 7	

Name	Price	Price %	_
Itallio	11100	11100 //	Төр
RECLTD	445.60	3.42 🛛	σ
COLPAL	2658.80	لا 3.16	F&O
PFC	384.50	ע 2.65	
JUBLFOOD	454.85	ע 2.35	Losers
SRF	2522.75	لا 2.22	Ľ

Name	Price	Price %	_
BHARATFORG	1111.20	لا 1.68	Bearish
CROMPTON	265.60	ע 1.99	
JUBLFOOD	454.85	ע 2.35	Charts
LAURUSLABS	392.20	וא 1.37	rts
UPL	455.50	ע 2.13	

Γ
lers
Gair
SO SO
051
To

Bullish Charts

Name	Price	Price %
ABB	6279.35	5.89 7
NAUKRI	5475.55	4.96 7
METROPOLIS	1728.90	4.52 7
SIEMENS	5288.65	3.73 7
RELIANCE	2985.70	3.56 7

Name	Price	Price %
INDHOTEL	585.85	2.97 7
METROPOLIS	1728.90	4.52 7
MFSL	1015.80	2.84 7
RELIANCE	2985.70	3.56 7
SAIL	133.65	2.34 7

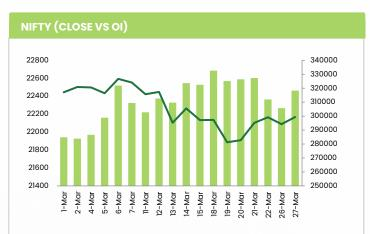


Derivatives

Banknifty starting Apr series being Heavier with FIIs Maintaining their Negative Bias.

Nifty	
Nifty	22167.05
OI (In contracts)	318235
CHANGE IN OI (%)	4.10
PRICE CHANGE (%)	0.40
IMPLICATION	LONG BUILDUP

- Nifty futures closed around VWAP of 22,172 with 4.1% OI addition. 22,100 PE added substantial OI with a decline in IVs
- Index displayed strength on the penultimate day of expiry and settled gaining half a percent. A mixed participation from the sectoral front wherein ENERGY & AUTO edged higher. With FIIs maintaining their Negative stance and a mixed trend among the giants, we believe it's Prudent to Continue with Wait & Watch Approach.

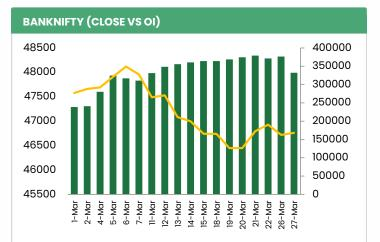


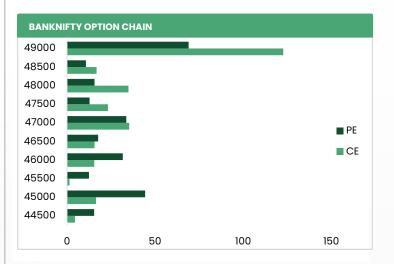
22700 22600 22500 22400 22300 PE 22200 22100 CF 22000 21900 21800 21700 0 5000000 1000000 15000000 20000000

Banknifty

Banknifty	47224.25
OI (In lakhs)	332191
CHANGE IN OI (%)	-11.70
PRICE CHANGE (%)	0.20
IMPLICATION	SHORT COVERING

- Banknifty futures closed below VWAP of 46,789 & starting the new series with 3,32,191 contracts in Ol.
- Amid volatility, Banking Index gained nearly half a percent. The index starts the new series being heavier. Barring SBIN, all majors ended in green gaining nearly a percent each. With the hurdle at 46,800-47,000 still in place, it's Prudent to Hold on for Fresh Longs and Keep 45,800 as a Stop for existing Longs









Derivatives

	Symbol	Price	Price %	OI	OI %
dn	ZEEL	141.8	1.6	50935	36.4
Buildup	ТАТАСНЕМ	1114.7	2.2	24816	28.6
	TITAN	3747.95	1.0	31113	10.0
Long	IGL	426.85	1.4	14017	8.0
	HINDCOPPER	286.1	0.8	7038	7.9

Price	Price %	OI	OI %
270.65	-0.2	20765	13.4
457.45	-2.1	32904	11.9
1252.95	-0.6	23809	9.7
429.7	-1.8	33403	8.4
2242	-0.3	66952	7.4
	270.65 457.45 1252.95 429.7	270.65 -0.2 457.45 -2.1 1252.95 -0.6 429.7 -1.8	270.65 -0.2 20765 457.45 -2.1 32904 1252.95 -0.6 23809 429.7 -1.8 33403

Short Buildup

Symbol	Price	Price %	OI	01%
ADANIENT	3119.8	-0.1	65279	-0.5
ADANIPORTS	1323.4	1.1	63361	-1.3
APOLLOHOSP	6239.3	-1.7	16701	-4.3
ASIANPAINT	2831.2	0.0	48871	7.3
AXISBANK	1052.0	0.9	83196	-7.7
BAJAJ-AUTO	9151.2	2.1	22664	5.8
BAJAJFINSV	1582.6	-1.0	21043	3.5
BAJFINANCE	7007.7	1.3	54580	-2.5
BHARTIARTL	1222.8	0.4	37177	-3.4
BPCL	596.5	-0.9	14498	-1.0
BRITANNIA	4923.8	-1.1	10122	-3.0
CIPLA	1465.5	-0.7	15104	0.1
COALINDIA	429.7	-1.8	33403	8.4
DIVISLAB	3370.0	-1.0	20380	7.2
DRREDDY	6062.4	-1.3	17137	1.9
EICHERMOT	3917.5	-0.3	23297	4.5
GRASIM	2213.9	-1.0	14696	-3.8
HCLTECH	1546.8	-1.3	24370	6.8
HDFCBANK	1440.8	0.6	382321	2.2
HDFCLIFE	627.8	-0.1	25584	-0.6
HEROMOTOCO	4582.0	-1.9	14927	0.8
HINDALCO	556.8	-0.6	26618	-2.3
HINDUNILVR	2242.0	-0.3	66952	7.4
ICICIBANK	1086.8	0.3	122137	-1.3
INDUSINDBK	1532.1	0.8	46278	-4.8

Stock Dynamics

- + ZEEL traded on a volatile note but failed to hold above the 146 levels. Wait for the stock to stabilize.
- + **TATACHEM** traded on a positive note with the addition of fresh longs. Maintain a positive bias with 1060 as a stop.
- + Substantial OI addition in **TITAN** with one percent price movement. Hold longs with a stop at 3960.
- + IGL continued inching higher with massive OI addition. Ride the trend with a stop at 431.
- + **HINDCOPPER** traded volatile with 7.9% OI addition. Wait for stock to hold above 292 for fresh longs.
- + **POWERGRID** traded sideways while adding 13.4% OI. Wait for a clear trend to emerge.
- Substantial OI added in UPL with downtick in price. Currently trading near its support level. Do Wait & Watch.

Symbol	Price	Price %	OI	01 %
INFY	1485.0	-0.7	101888	0.3
ITC	451.8	-0.2	79536	-3.6
JSWSTEEL	844.1	-0.7	30317	1.5
KOTAKBANK	1846.5	0.8	85964	-0.5
LT	3397.2	0.8	51365	-3.3
LTIM	5726.9	-1.3	21563	6.4
M&M	1675.6	0.4	41338	-5.0
MARUTI	10655.9	1.5	60204	-2.2
NESTLEIND	24935.7	-1.3	13633	1.0
NTPC	286.4	0.3	35585	-4.8
ONGC	196.9	-1.3	25602	4.4
POWERGRID	229.8	-0.2	20765	13.4
RELIANCE	2465.1	3.2	168159	-1.0
SBILIFE	1470.1	-0.5	11661	-3.9
SBIN	616.8	-1.0	68327	2.1
SUNPHARMA	1239.6	0.2	20891	-2.1
TATACONSUM	952.7	-2.1	12843	6.2
TATAMOTORS	718.8	-1.0	48988	0.8
TATASTEEL	130.0	0.0	58806	0.3
TCS	3644.5	-1.2	105238	3.8
TECHM	1232.2	-0.6	23809	9.7
TITAN	3645.2	1.0	31113	10.0
ULTRACEMCO	9422.7	-0.1	20662	-1.3
UPL	587.1	-2.1	32904	11.9
WIPRO	425.0	-1.7	38328	-0.2



Market Radiance

Research Team

Name	Email ID
Siddarth Bhamre	siddarth.bhamre@religare.com
Ajit Mishra	ajit.mishra@religare.com
Dr. Ravi Singh	drravi.singh@religare.com
Nirvi Ashar	nirvi.ashar@religare.com
Gaurav Arora	gaurav.arora3@religare.com
Akshay Tiwari	akshay.tiwari@religare.com
Abhijeet Banerjee	abhijeet.banerjee@religare.com
Gaurav Sharma	gauravsharma2@religare.com
Rohan Shah	rohan.shah@religare.com
Riddhika Mirajkar	riddhika.mirajkar@religare.com
Ashwani Harit	ashwani.harit@religare.com



Market Radiance Click : Read : Repeat

Disclaimer

Before you use this research report, please ensure to go through the disclosure inter-alia as required under Securities and Exchange Board of India (Research Analysts) Regulations, 2014 and Research Disclaimer at the following link: <u>https://www.religareonline.com/disclaimer</u>

Specific analyst(s) specific disclosure(s) inter-alia as required under Securities and Exchange Board of India (Research Analysts) Regulations, 2014 is/ are as under:

Statements on ownership and material conflicts of interest, compensation- Research Analyst (RA) [Please note that only in case of multiple RAs, if in the event answers differ inter-se between the RAs, then RA specific answer with respect to questions under F(a) to F(j) below, are given separately]:

S. No.	Statement	Answer	
		Yes	No
	I/we or any of my/our relative has any financial interest in the subject company? [If answer is yes, nature of Interest is given below this table]		No
	I/we or any of my/our relatives, have actual/beneficial ownership of one percent. or more securities of the subject company, at the end of the month immediately preceding the date of publication of the research report or date of the public appearance?		No
	I/we or any of my/our relative, has any other material conflict of interest at the time of publication of the research report or at the time of public appearance?		No
	I/we have received any compensation from the subject company in the past twelve months?		No
	I/we have managed or co-managed public offering of securities for the subject company in the past twelve months?		No
	I/we have received any compensation for brokerage services from the subject company in the past twelve months?		No
	I/we have received any compensation for products or services other than brokerage services from the subject company in the past twelve months?		No
	I/we have received any compensation or other benefits from the subject company or third party in connection with the research report?		No
	I/we have served as an officer, director or employee of the subject company?		No
	I/we have been engaged in market making activity for the subject company?		No

Nature of Interest if answer to F(a) above is Yes:

[Please note that only in case of multiple RAs and if the answers differ inter-se between the RAs, then RA specific answer with respect to questions under F(a) to F(j) above, are given below]

SS. No.	Name(s) of RA.	Signatures of RA	Serial Question of question which the signing RA needs to make a separate declaration / answer	Yes	No

Copyright in this document vests exclusively with RBL. This information should not be reproduced or redistributed or passed on directly or indirectly in any form to any other person or published, copied, in whole or in part, for any purpose, without prior written permission from RBL. We do not guarantee the integrity of any emails or attached files and are not responsible for any changes made to them by any other person.

No representations are being made about the performance or activities unless accompanied by data regarding performance, disclosures of all the risk factors, etc. and disclaimer that "Such representations are not indicative of future results