



Key Indices Update

Indices	Close	Change (%)
Nifty	22200.55	∠ 80.0
Sensex	72987.03	0.16 🗵
Midcap	50707.75	0.96 🗷
Smallcap	16457.45	0.58 🗷

Trend Strength Indicator

Nifty 50 Stocks above 200 EMA	NSE Advance / Decline
37	1529/ <mark>991</mark>

Key Data

Data	Current	Previous
Dow Jones	39,908.0	39,558.1
U.S. Dollar Index	104.21	105.06
Brent Crude (USD/BBL)	82.91	82.78
US 10Y Bond Yield (%)	4.34	4.45
India 10Y Bond Yield (%)	7.09	7.11

Sectoral Data

Sector	Close	Change (%)
BANKNIFTY	47709.30	لا 0.31
NIFTYAUTO	22739.10	لا 0.59
NIFTYENERG	39936.65	1.12 7
NIFTYFINSR	22988.85	ע 0.13
NIFTYFMCG	54595.90	0.83 Z
NIFTYIT	33130.45	0.02 7
NIFTYMEDIA	1770.80	0.60 🗵
NIFTYMETAL	9383.15	0.39 🗷
NIFTYPHARM	18882.35	0.11 7
NIFTYREALT	965.05	1.03 🗷

Flls F&O Data

Sector	Buy/Sell	Change in OI
Index Futures	-1967.14	0.27%
Index Options	-33118.09	-12.79%
Stock Futures	-2792.83	0.26%
Stock Options	-721.39	2.15%

FII & DII Cash Segment (₹ in cr)

Category	Amount	MTD	YTD
FII	-2833	-36373	-113040
DII	3788	30288	181312

Fundamental

Refer Page 02

MAY 16, 2024

Stock for Investment

Stock Name	Sector	*CMP (₹)	^TP (₹)	Upside
TCS	IT	3,880	4,615	18.9%

^Time horizon - 9-12 Months

*CMP as on May 15, 2024

Top News

- + Berger Paints announced that during Q4FY24 its consolidated revenue from operations was Rs 2,520cr declining by 12.5% QoQ.
- + LIC Housing Finance announced that during Q4FY24 its revenue from operations was Rs 6,936cr, up by 2.1% QoQ/8.1% YoY.

Technical

Refer Page 03-04

- Nifty took a breather after three days of rebound and ended almost unchanged.
- + Mixed trend on the sectoral front kept the traders occupied wherein energy and realty edged higher while FMCG and auto closed in the red.
- + We reiterate our cautious view on the Nifty index citing the hurdle at the 22,300-22,400 zone.
- ★ Stock of the Day PFC.

Derivatives

Refer Page 05-06

- + Fils selling continues, with cash selling of 2833 cr, they sold stock futures worth INR 2793 cr.
- + Banknifty futures **added** 5.3% in its OI as probable Shorts whereas Nifty futures **reduced** some.
- → Nifty 22,200 & 22,300 CE added over 1 Lakh contracts in OI each, reducing PCR-OI to 0.92.
- **→** Shorts formed in **GRANULES**, **COLPAL**, **BERGEPAINT & PNB**.
- Long formations seen in names like METROPOLIS, CUMMINSIND, BPCL & INDIGO.





Fundamental

Top **News**

01

Berger Paints announced that during Q4FY24 its consolidated revenue from operations was Rs 2,520cr declining by 12.5% QoQ, however, increased by 3.1% YoY. EBITDA in Q4FY24 was Rs 351cr with a de-growth of 27% QoQ/4.8% YoY while PAT was Rs 223cr declining sequentially by 25.8%, however, increased on YoY basis by 19.7%. The board approved the recommendation of payment of dividend of Rs 3.5/share.

- 02
- LIC Housing Finance announced that during Q4FY24 its revenue from operations was Rs 6,936cr, up by 2.1% QoQ/8.1% YoY. PAT during the quarter was Rs 1,091cr, declining by 6.2% QoQ/7.6% YoY. GNPA/NNPA stood at 3.31%/1.63%. The board recommended dividend of Rs 9/share subject to approval of shareholders.
- 03

Redington announced that its consolidated revenue from operations during Q4FY24 was Rs 22,433cr declining by 4.6% QoQ, however, increased by 2.7% YoY while EBITDA declined by 11.2% QoQ/15.4% YoY to Rs 459cr. PAT during the quarter declined by 6.9% QoQ/1.4% YoY to Rs 324cr. Its key geographies such as India increased by 9% YoY while Kingdom of Saudi Arabia grew by 15% YoY.

04

Mankind Pharma announced that during Q4FY24 its consolidated revenue from operations was Rs 2,441cr declining by 6.4% QoQ, however, increased by 18.9% YoY. EBITDA during the quarter was Rs 594cr, declining by 2.9% QoQ while it increased by 41.5% YoY. PAT increased by 3.6% QoQ/62.3% YoY to Rs 477cr. During FY24, the company incurred capex of Rs 389cr.

05

Dixon Technologies announced that during Q4FY24 its consolidated revenue from operations was Rs 4,658cr declining by 3.3% QoQ while it increased by 52% YoY. EBITDA declined sequentially by 1.1%, however, it increased by 16.7% YoY to Rs 182cr. PAT during the quarter increased by 0.2% QoQ/20.7% YoY to Rs 97cr. The board recommended final dividend of Rs 5/share.

Stock for Investment

Tata Consultancy Services Ltd.

Stock Symbol	TCS
Sector	ΙΤ
*CMP (₹)	3,880
^Target Price (₹)	4,615
Upside	18.9%
CMP as on May 15, 2024	

- TCS is an IT services, consulting and business solutions company offering cognitive powered, integrated portfolio of business, technology and engineering services and solutions.
- + TCS reported a **healthy set of numbers** for Q4FY24 with **constant currency** revenue growth of **2.2% YoY**, robust **margin improvement** to 150bps YoY and 98bps QoQ **to 26%.** Also, it won multi-year order win of USD 13.2bn in Q4FY24 (42.7bn for FY24) and this signals improving performance ahead.
- + Management commentary suggested that the situation is seeing gradual improvement and expects revival for FY25 to be better as compared to FY24. For margins, the plan is to scale it in between 26-28% in the next 2-3 years
- + We continue to **remain optimistic** on the growth of TCS given its **leadership position**, **healthy portfolio** and investment towards **newer technologies** and platform.
- + Financially, we have estimated its **revenue/EBIT** to **grow** at **11%/14.7% CAGR** over FY24-26E and maintain our **Buy** rating on the stock with the revised target price upwards to **Rs 4,615.**

^Time horizon - 9-12 Months

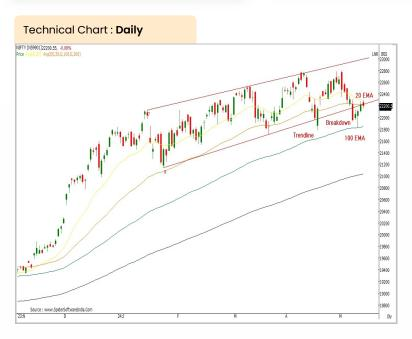




Technicals

Breather on the expected line. Continue with stock-specific approach.

NIFTY	S1	\$2	R1	R2
22200.55 🗵 17.30 (0.08%)	21950	22100	22310	22400



- + Nifty took a breather after three days of rebound and ended almost unchanged.
- Mixed trend on the sectoral front kept the traders occupied wherein energy and realty edged higher while FMCG and auto closed in the red.
- We reiterate our cautious view on the Nifty index citing the hurdle at the 22,300 -22,400 zone.
- Apart from the domestic factors, we suggest keeping a close watch on the US markets for cues.

BANKNIFTY	\$1	\$2	R1	R2
47687.45 🗵 172.00 (0.36%)	47500	47200	48100	48400



- Banking index took a breather after two days of recovery and closed the session lower by 170 points.
- Mixed trend continued among the banking majors. Wherein HDFC Bank and Indusind Bank closed in red. While ICICI Bank and Axisbank inched higher.
- + It has an intermediate hurdle around 48100 which coincides with short term moving average i.e. 20 DEMA.
- + Stay stock specific and focus on the stocks which are showing higher relative strength.





Technicals

Stock of the day	Recom.	СМР (₹)	Range*	SL	Target
PFC	BUY	436.80	435-438	423	465



- + We are seeing decent traction in the power related stocks and technically PFC is offering fresh buying opportunity.
- The stock has rebounded swiftly finding support around the neckline of the inverse head and shoulder pattern.
- + Also, which coincides with **moving** averages ribbon highlights strong support zone for the stock.
- Traders can consider fresh longs in the mentioned range.

"	Name	Price	Price %
ocks	BRIGADE	1081.15	7.89 🗷
Momentum Stocks Midcap	JUBLINGREA	548.50	7.21 🗷
ntur Aido	BSE	2840.90	5.90 🗷
ome _	KEC	760.75	5.67 🗷
ž	CGPOWER	641.50	5.39 7

Name	Price	Price %	_
OBEROIRLTY	1574.15	3.61 7	Kang Br
INDIGO	4295.50	3.57 🗷	မ ဗ
TATACONSUM	1068.90	וא 1.52	Break
-	-	-) (c
-	-	-	

Name	Price	Price %
SIEMENS	7119.30	6.89 7
COALINDIA	467.85	4.27 7
CIPLA	1406.70	3.64 7
OBEROIRLTY	1574.15	3.61 7
INDIGO	4295.50	3.57 🗷
	SIEMENS COALINDIA CIPLA OBEROIRLTY	SIEMENS 7119.30 COALINDIA 467.85 CIPLA 1406.70 OBEROIRLTY 1574.15

Name	Price	Price %	10
COLPAL	2672.55	لا 5.23	Top 5
AARTIIND	621.90	4.76 ₪	F&O
ICICIPRULI	577.05	3.37 ڬ	0 [08
MGL	1285.10	2.49 🗵	Losers
AUBANK	622.95	2.47 凶	Ľ

	Name	Price	Price %
ırts	BPCL	625.05	3.15 🗷
Charts	COALINDIA	467.85	4.27 🗷
Bullish	INDIGO	4295.50	3.57 🗷
Bu	MFSL	1000.50	2.49 🗷
	PFC	436.55	3.55 🗷

Name	Price	Price %	
AARTIIND	621.90	4.76 \	Bearish
AUBANK	622.95	2.47 🛭	
BERGEPAINT	485.10	וב 1.91	Charts
TATAMOTORS	947.30	וע 1.80	rts
UBL	1887.20	1.46 🛭	





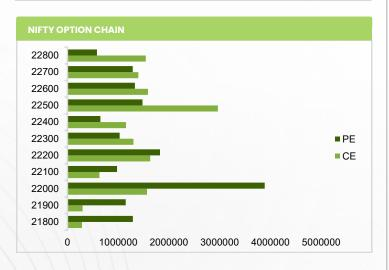
Derivatives

Bank nifty futures added 5% OI as FIIs Shorting Continues.

Nifty	
Nifty	22287.05
OI (In contracts)	600553
CHANGE IN OI (%)	-1.00
PRICE CHANGE (%)	-0.10
IMPLICATION	LONGTINMINDING

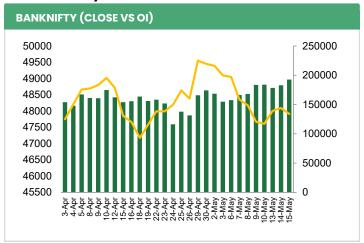
- Nifty futures closed above VWAP of 22,282 with marginal OI reduction. 22,200-300 strike calls added substantial OI.
- Trading in a range, Index ended the session on a flattish note. No major change in OI was seen. A mixed trend from the sectoral front was seen wherein ENERGY & REALTY edged higher whereas FMCG & AUTO were among the top losers. With substantial Shorting by FIIs, Index is facing the supply at higher levels however we believe the downside is also protected. It's reasonable to Be Positively Biased with a Stock Specific Approach.

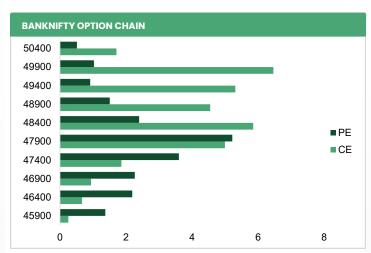




Banknifty	
Banknifty	47908.55
OI (In lakhs)	192681
CHANGE IN OI (%)	5.30
PRICE CHANGE (%)	-0.40
IMPLICATION	SHORT BUILDUP

- → Bank nifty futures closed around VWAP of 47,950 with an OI addition of 5.3%. No major change in IVs & PCR- OI seen.
- 48,000 zone acting as a resistance as the Index ended the session losing one third of a percent. Meanwhile some OI was also added in its futures. Mixed participation from the majors continuing with HDFCBANK losing over one and half a percent. With the index trading in a range, one should be Playing with the Levels. However we reiterate our view to expect Positivity to resume above 48,350.









Derivatives

ong Buildup

Symbol	Price	Price %	OI	OI %
BPCL	628.35	3.1	31240	10.6
ALKEM	5272.1	1.1	12270	7.5
DIXON	8138.1	0.3	12442	7.1
CUMMINSIND	3670.15	3.0	13923	6.5
INDIGO	4301.4	3.3	15716	5.9

Q
\supseteq
$\boldsymbol{\sigma}$
=
⋾
$\mathbf{\omega}$
ų
ĕ
i
•

Symbol	Price	Price %	OI	OI %
GRANULES	398.8	-0.7	7230	33.0
PIIND	3667.95	-0.6	8259	13.7
COLPAL	2642.85	-5.8	10466	13.5
BERGEPAINT	483.55	-1.9	18961	11.4
BIOCON	312.85	-0.1	24055	8.1

Stock Dynamics

- → **BPCL** saw an uptick in price with rise in OI of 10.6%. The stock is trading in a range for past one week, So keep a close eye on for Positive trend to resume.
- ★ After opening gap up PIIND witnessed profit taking with OI addition of 13.7%. Wait for the stock to close above 3700 for fresh longs addition.
- ◆ ALKEM continued to inch higher with 7.5% OI addition, Continue to hold longs with a stop at 5180.
- → Reacting to its numbers **BERGEPAINT** saw a downtick in price with OI addition of 11.4%. The immediate support for the stock lies at 470.
- + INDIGO saw fresh breakout from consolidation range with OI addition of 5.9%. Look for BUYING THE DIPS with 4150 as a stop.
- → **GRANULES** traded volatile due to its results announcement with huge OI addition of 33%. For existing positions one should keep a strict stop at 390.

Nifty 50

Symbol	Price	Price %	OI	01%
ADANIENT	3059.8	0.1	47436	-0.6
ADANIPORTS	1340.7	0.2	91572	-0.5
APOLLOHOSP	5859.2	-0.3	16350	-1.4
ASIANPAINT	2820.8	-2.0	67254	1.1
AXISBANK	1132.6	0.4	85969	-0.4
BAJAJ-AUTO	8947.6	-1.9	19375	5.5
BAJAJFINSV	1576.9	-0.5	20341	0.2
BAJFINANCE	6695.9	-0.3	72859	0.4
BHARTIARTL	1315.7	1.9	74708	0.6
BPCL	628.4	3.1	31240	10.6
BRITANNIA	5082.1	-1.4	12767	-3.3
CIPLA	1411.5	3.7	18701	0.3
COALINDIA	468.9	3.9	25630	-4.8
DIVISLAB	3909.7	-0.2	14935	1.8
DRREDDY	5877.3	-0.4	22022	2.9
EICHERMOT	4665.3	-1.9	19979	-0.1
GRASIM	2381.7	-0.2	15518	0.0
HCLTECH	1337.5	0.8	70754	-2.7
HDFCBANK	1448.1	-1.6	376448	4.8
HDFCLIFE	558.1	-1.1	40845	0.3
HEROMOTOCO	5067.2	0.2	29417	-4.7
HINDALCO	657.2	1.3	37410	-1.4
HINDUNILVR	2333.0	-1.0	59030	-1.2
ICICIBANK	1129.1	0.5	117291	-1.8
INDUSINDBK	1422.8	-0.4	55250	0.3

Symbol	Price	Price %	OI	OI %
INFY	1426.6	-0.4	129026	1.3
ITC	429.5	-0.6	82059	1.8
JSWSTEEL	874.8	-1.0	25305	2.8
KOTAKBANK	1654.5	0.2	131018	-1.9
LT	3421.3	0.9	114245	-4.8
LTIM	4661.3	0.1	25698	1.9
M&M	2307.7	1.2	38619	-2.0
MARUTI	12827.5	-0.2	49061	-1.9
NESTLEIND	2474.5	-1.1	28805	2.9
NTPC	362.4	1.3	62041	-0.9
ONGC	274.9	0.0	39589	0.7
POWERGRID	315.8	1.6	16880	-0.2
RELIANCE	2845.1	-0.1	164096	-0.5
SBILIFE	1436.7	-0.1	25123	-0.5
SBIN	810.6	0.3	140846	-0.8
SUNPHARMA	1533.5	-1.0	40966	-1.2
TATACONSUM	1067.3	-1.5	27728	4.1
TATAMOTORS	951.4	-1.5	62544	4.9
TATASTEEL	166.4	0.3	48631	1.1
TCS	3871.8	-0.6	77689	0.3
TECHM	1278.1	-0.3	28491	-0.3
TITAN	3285.0	-0.7	47265	0.3
ULTRACEMCO	9647.2	-0.6	21137	-0.3
UPL	516.4	0.9	29019	-5.5
WIPRO	459.3	0.1	40649	0.3





Research Team

Name	Email ID
Ajit Mishra	ajit.mishra@religare.com
Dr. Ravi Singh	drravi.singh@religare.com
Nirvi Ashar	nirvi.ashar@religare.com
Gaurav Arora	gaurav.arora3@religare.com
Akshay Tiwari	akshay.tiwari@religare.com
Abhijeet Banerjee	abhijeet.banerjee@religare.com
Gaurav Sharma	gauravsharma2@religare.com
Rohan Shah	rohan.shah@religare.com
Ashwani Harit	ashwani.harit@religare.com





Disclaimer

Before you use this research report, please ensure to go through the disclosure inter-alia as required under Securities and Exchange Board of India (Research Analysts) Regulations, 2014 and Research Disclaimer at the following link: https://www.religareonline.com/disclaimer

Specific analyst(s) specific disclosure(s) inter-alia as required under Securities and Exchange Board of India (Research Analysts) Regulations, 2014 is/are as under:

Statements on ownership and material conflicts of interest, compensation—Research Analyst (RA) [Please note that only in case of multiple RAs, if in the event answers differ inter-se between the RAs, then RA specific answer with respect to questions under F(a) to F(j) below, are given separately]:

S. No.	Statement		Answer	
		Yes	No	
	I/we or any of my/our relative has any financial interest in the subject company? [If answer is yes, nature of Interest is given below this table]		No	
	I/we or any of my/our relatives, have actual/beneficial ownership of one percent. or more securities of the subject company, at the end of the month immediately preceding the date of publication of the research report or date of the public appearance?		No	
	I/we or any of my/our relative, has any other material conflict of interest at the time of publication of the research report or at the time of public appearance?		No	
	I/we have received any compensation from the subject company in the past twelve months?		No	
	I/we have managed or co-managed public offering of securities for the subject company in the past twelve months?		No	
	I/we have received any compensation for brokerage services from the subject company in the past twelve months?		No	
	I/we have received any compensation for products or services other than brokerage services from the subject company in the past twelve months?		No	
	I/we have received any compensation or other benefits from the subject company or third party in connection with the research report?		No	
	I/we have served as an officer, director or employee of the subject company?		No	
	I/we have been engaged in market making activity for the subject company?		No	

Nature of Interest if answer to F(a) above is Yes:	Name(s) v	with Sianature(s	s) of RA(s)	

[Please note that only in case of multiple RAs and if the answers differ inter-se between the RAs, then RA specific answer with respect to questions under F(a) to F(j) above, are given below]

SS. No.	Name(s) of RA.	Signatures of RA	Serial Question of question which the signing RA needs to make a separate declaration / answer	Yes	No

Copyright in this document vests exclusively with RBL. This information should not be reproduced or redistributed or passed on directly or indirectly in any form to any other person or published, copied, in whole or in part, for any purpose, without prior written permission from RBL. We do not guarantee the integrity of any emails or attached files and are not responsible for any changes made to them by any other person.

No representations are being made about the performance or activities unless accompanied by data regarding performance, disclosures of all the risk factors, etc. and disclaimer that "Such representations are not indicative of future results