

February 28, 2024

Daily Currency & Commodities Outlook

		Daily Rec	ommendati	ons		
Commodity/Index	Expiry	Action	Entry	Target	Stop Loss	Time Frame
Natural gas	March	Buy	145-146	155	140	Intraday
USDINR	March	Sell	82.96-82.97	82.82	83.05	Intraday

Research Analysts

Jay Thakkar jay.thakkar@icicisecurities.com Raj Deepak Singh rajdeepak.singh@icicisecurities.com

Saif Mukadam
saif.mukadam@icicisecurities.com

Anup Sahu
anup.sahu@icicisecurities.com

Daily Snapshot



News and Developments

- Gold prices moved in a tight range as investors await key inflation data and comments from the Fed members to get more clarity on the timing of the first interest rate cut. Meanwhile, weaker than expected economic numbers from US supported the yellow metal to stay above the \$2030 mark.
- The US dollar index recovered its earlier losses amid hawkish comments from the fed members. Meanwhile, weaker than expected US durable goods order and CB consumer confidence data capped its upside.
- US 10-year treasury yields remained steady at 4.30% and the 2-year treasury yield, which typically moves in step with interest rate dipped to 4.69%.
- Crude oil rebounded from its days lows and hit the \$79 mark amid uncertainty over cease fire in Gaza. Further, increasing bets of extension in production cut by OPEC+ members in March also supported the oil prices to hold firm. Moreover, attacks on the vessels in the Red Se by the Houthi militants increased premium to oil prices.
- Copper prices edged higher amid hopes of fresh round of stimulus from China ahead of the next week's annual parliamentary meeting. Meanwhile, weaker than expected economic numbers from US and sluggish growth in the China's housing industry restricted its upside.
- NYMEX natural gas prices rose yesterday despite mild weather forecast. However, efforts from major producers to curb output has helped the gas prices to end the session on a positive note.

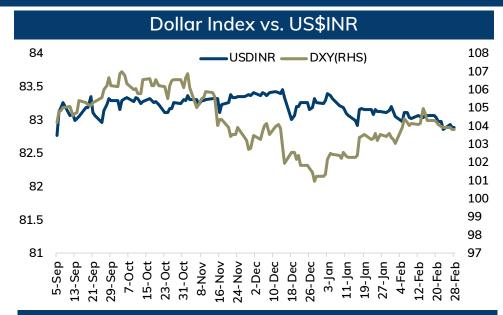
	Price Performance				
Commodity	LTP (₹)	Change	LTP (\$)	Change	
Gold	62301	0.24%	2030.48	-0.04%	
Silver	69085	-0.50%	22.46	-0.26%	
Copper	723.5	0.00%	8474.00	0.09%	
Aluminium	198.6	0.00%	2191.50	0.53%	
Zinc	217.1	0.16%	2422.00	-0.10%	
Lead	176.3	0.00%	2090.50	-0.31%	
WTI Crude Oil	6514	0.74%	78.87	1.66%	
US Nat Gas	164.0	12.48%	1.62	-2.65%	

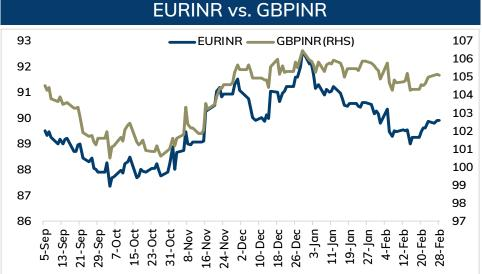
	D	omesti	c Curren	icies		
Futures	Close	% Change	Open Interest	Change in OI	Volume	Change in Vol
USDINR (27th Feb)	82.89	0.01%	1097343	-497894	1285627	-792606
EURINR (27th Feb)	89.94	0.02%	26533	-32265	52074	-65197
GBPINR (27th Feb)	105.10	-0.06%	108173	-30070	78629	-78850

		Daily Str	rategy Fol	llow-up)	
Commodity/Index	Expiry	Action	Entry	Target	Stoploss	Comment
Copper	March	Sell	728-728.5	721	732	Profit Booked
EURINR	March	Buy	89.98-90.0	90.40	89.80	Not Initiated

Currency Outlook







Rupee Outlook

- Rupee ended flat yesterday after moving in a tight range amid rise in dollar demand from importers. Further, investors remained cautious ahead of US Durable goods orders and consumer confidence data to get cues on timing of US Fed interest rate cut
- Rupee is likely to appreciate today amid expectation of correction in dollar and US treasury yields. Dollar may slid as Conference Board's US consumer confidence index unexpectedly declined and Durable goods order tumbled more than expected in January. Moreover, rise in risk appetite in the domestic markets along with sustained inflows would be supportive for domestic pair. However, sharp gains may be prevented amid month end dollar demand. USDINR March likely to slip towards 82.82 levels as long as it sustains below 83.05 levels

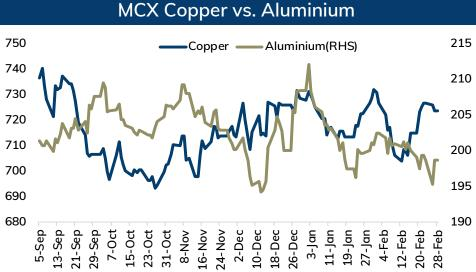
Euro and Pound Outlook

- Euro edged lower by 0.06% yesterday due to steady dollar and mixed economic data from euro zone. For today, EURUSD is likely to hold the support near 1.0810 level and rise towards 1.0870 level amid expectation of correction in dollar ahead of slew of economic data from US, which may give clues on timing and size of Federal Reserve rate cut this year. EURINR March may rise towards 90.30 level as long as it trades above 89.70 levels
- Pound is expected to rise further towards 1.2710 level amid expectation of correction in dollar and optimistic global market sentiments. Further, pound may move up on assumption that BOE will move later than US Fed and ECB in cutting rates. Meanwhile, investors will remain cautious ahead of statements from BOE officials to get fresh cues on interest rate outlook. GBPINR March is likely to move north towards 105.40 level as long as it stays above 104.80 levels

Metal's Outlook







Bullion Outlook

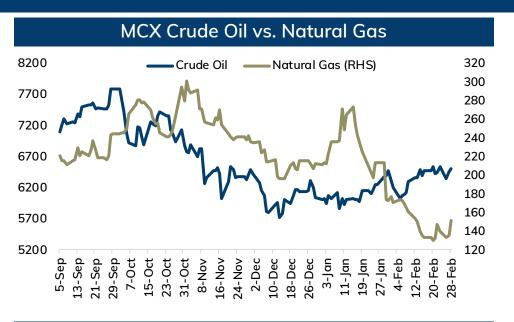
- Spot gold is expected to rise towards the immediate resistance near \$2045, as long as it holds above \$2020 amid softness in the dollar and decline in US treasury yields. Further, safe haven buying due to the unrest in Mideast and Ukraine would also provide support to the bullions. Now focus will remain on key US core PCE price index and GDP numbers which might give more clarity on future interest rate path.
- MCX Gold April price is expected to consolidate in the band of 62,000 and 62,500. Only a move outside of the range would bring further clarity in its direction.
- MCX Silver May hold strong support near 70,500, if holds then it would rebound towards 71,500.

Base Metal Outlook

- Copper prices are expected to find support and move higher on expectation of fresh round of stimulus from the top metal consumer China. Further, depleting LME inventories could also provide some support to the red metal. Meanwhile, forecast of contraction in the manufacturing activity in China for the third month in a row would check its upside. Meanwhile, investor will eye on key economic numbers from US to get more clarity on the timing of interest rate cut.
- MCX Copper March is expected to move in the band of 723 and 730.
 Only close below 723 it would turn weaker
- Aluminum March future is expected to hold the support near 197 and rebound towards 201. Only close below 197 it would slip towards 195.

Energy Outlook





	Daily Commodity Pivot Levels				
Commodity	S2	S1	Pivot	R1	R2
Gold	62084	62192	62289	62397	62494
Silver	68380	68733	69206	69559	70032
Copper	722.3	722.9	723.8	724.4	725.2
Aluminium	198.6	198.6	198.6	198.6	198.6
Zinc	216.1	216.6	217.2	217.7	218.4
Lead	176.3	176.3	176.3	176.3	176.3
Crude Oil	6359	6436	6486	6563	6613
Nat Gas	153	158	162	168	172

Energy Outlook

- NYMEX Crude oil is expected to hold the support near \$77 and move higher towards \$79.50 amid strong physical demand. Further, expectation of extension in production cuts by the OPEC+ to next quarter would also support it to trade higher. Moreover, supply disruption due to unrest in the Mideast and tension in the Red Sea would also support the oil prices to stay above the \$77 mark. Meanwhile, investors will eye on weekly EIA inventory data to get further clarity.
- MCX Crude oil March is expected to hold the support near 6380 and move towards 6550. Above 6550 it would extend its rally towards 6620.
- MCX Natural gas March futures is expected to find support near 145 and move higher towards 155 on the prospects of production cut by major producers in US.

	Daily Currency Pivot Levels				
Futures	S2	S1	Pivot	R1	R2
US\$INR (Feb)	82.80	82.84	82.87	82.92	82.95
US\$INR (Mar)	82.93	82.94	82.96	82.97	82.99
EURINR (Feb)	89.86	89.90	89.94	89.98	90.02
EURINR (Mar)	89.92	90.01	90.10	90.19	90.29
GBPINR (Feb)	105.03	105.06	105.11	105.15	105.20
GBPINR (Mar)	105.02	105.11	105.20	105.29	105.39
JPYINR (Feb)	54.99	55.03	55.09	55.13	55.19
JPYINR (Mar)	55.35	55.42	55.49	55.56	55.64

Key Parameters



	Major Currency Pairs				
Currencies	Close	Pvs. Close	% Change		
DXY	103.83	103.83	0.00%		
US\$INR	82.90	82.90	0.00%		
EURUSD	1.0844	1.0851	-0.06%		
EURINR	89.98	89.86	0.13%		
GBPUSD	1.2685	1.2685	0.00%		
GBPINR	105.20	105.11	0.08%		

	10 year government - (Blobal Bonds	Yields
Country	Close	Pvs. Close	Change
India	7.071	7.064	0.007
US	4.303	4.280	0.0237
Germany	2.464	2.440	0.024
UK	4.196	4.162	0.034
Japan	0.693	0.686	0.007

	US Crude Stocks Ch	nange (Barrel	s)
Release Date	Time (IST)	Actual	Forecast
2/22/2024	9:30 PM	3.5M	3.9M
2/14/2024	9:00 PM	12.0M	3.3M
2/7/2024	9:00 PM	5.5M	1.7M
1/31/2024	9:00 PM	1.2M	-0.8M
1/24/2024	9:00 PM	-9.2M	-1.2M
1/18/2024	9:30 PM	-2.5M	-0.6M
1/10/2024	9:00 PM	1.3M	-0.2M

	LME Warehouse St	ocks (Tonne	s)
Commodity	Current Stock	Change in Stock	% Change
Copper	126525	-1300	-1.02%
Aluminium	582675	875	0.15%
Zinc	268475	-125	-0.05%
Lead	171025	-1225	-0.71%
Nickel	69786	-186	-0.27%

Economic Calendar



Date & Time (IST)	Country	Data & Events	Actual	Expected	Previous	Impact
Monday, February 26, 2024						
8:30 PM	US	New Home Sales	661K	680K	664K	Medium
Tuesday, February 27, 2024						
12:30 PM	Europe	German GfK Consumer Climate	-29	-29	-29.7	Medium
7:00 PM	US	Durable Goods Orders m/m	-6.10%	-4.70%	0.00%	Medium
7:30 PM	US	S&P/CS Composite-20 HPI y/y	6.10%	6%	5.40%	Medium
8:30 PM	US	CB Consumer Confidence	106.7	114.8	114.8	High
8:30 PM	US	Richmond Manufacturing Index	-5	-4	-15	Medium
Wednesday, February 28, 2024						
7:00 PM	US	Prelim GDP q/q	-	3.30%	3.30%	High
7:00 PM	US	Prelim GDP Price Index q/q	-	1.50%	1.50%	High
9:00 PM	US	Crude Oil Inventories	-	-	3.5M	Medium
Thursday, February 29, 2024						
12:30 PM	Europe	German Retail Sales m/m	-	0.50%	-1.60%	Medium
12:30 PM	Europe	German Prelim CPI m/m	-	0.50%	0.20%	High
1:30 PM	Europe	Spanish Flash CPI y/y	-	2.80%	3.40%	Medium
3:30 PM	India	GDP Annual Estimate YoY	-	6.90%	7.30%	High
3:30 PM	India	GDP YoY	-	6.50%	7.60%	High
7:00 PM	US	Core PCE Price Index m/m	-	0.40%	0.20%	High
7:00 PM	US	Unemployment Claims	-	209K	201K	High
7:00 PM	US	Personal Spending m/m	-	0.20%	0.70%	Medium
8:15 PM	US	Chicago PMI	-	47.9	46	Medium
8:30 PM	US	Pending Home Sales m/m	-	1.50%	8.30%	Medium
9:00 PM	US	Natural Gas Storage	-	-	-60B	Medium
Friday, March 01, 2024						
7:00 AM	China	Manufacturing PMI	-	49.1	49.2	High
7:00 AM	China	Non-Manufacturing PMI	-	50.8	50.7	High
7:15 AM	China	Caixin Manufacturing PMI	-	50.7	50.8	High
3:30 PM	Europe	CPI Flash Estimate y/y	-	2.50%	2.80%	Medium
8:30 PM	US	ISM Manufacturing PMI	-	49.5	49.1	High
8:30 PM	US	Revised UoM Consumer Sentiment	-	79.6	79.6	High

Source: Bloomberg, Reuters, ICICI Direct Research





Pankaj Pandey Head – Research pankaj.pandey@icicisecurities.com

ICICI Direct Research Desk,

ICICI Securities Limited,

Third Floor, Brillanto House,

Road No 13, MIDC,

Andheri (East)

Mumbai – 400 093

research@icicidirect.com

Disclaimer



I/We, Jay Thakkar MBA (Finance), Raj Deepak Singh BE, MBA (Finance), Saif Mukadam BSc, MMS (Finance), Anup Sahu BSc, MBA (Finance) Research Analysts, authors and the names subscribed to this report, hereby certify that all of the views expressed in this research report accurately reflect our views about the subject issuer(s) or view(s) in this report, the also certify that no part of our compensation was, is, or will be directly or indirectly related to the specific recommendation(s) or view(s) in this report have above mentioned and view of the componies mentioned in the report in the preceding twelve months and do not serve a on officer, director or employee of the componies mentioned in the report in the

Terms & conditions and other disclosures:

ICICI Securities Limited (ICICI Securities) is a full-service, integrated investment banking and is, inter alia, engaged in the business of stock brokering and distribution of financial products.

ICICI Securities is Sebi registered stock broker, merchant banker, investment adviser, portfolio manager and Research Analyst. ICICI Securities is registered with Insurance Regulatory Development Authority of India Limited (IRDAI) as a composite corporate agent and with PFRDA as a Point of Presence. ICICI Securities Limited Research Analyst SEBI Registration Number – INH00000990. ICICI Securities Limited SEBI Registration is INZ000183631 for stock broker. Registered Office Address: ICICI Venture House, Appasaheb Marathe Marg, Prabhadevi, Mumbai – 400 025. CIN: L67120MH1995PLC086241, Tel: (91 22) 6807 7100. ICICI Securities is a subsidiary of ICICI Bank which is India's largest private sector bank and has its various subsidiaries engaged in businesses of housing finance, asset management, life insurance, general insurance, yentrue capital fund management, etc. ("associates"), the details in respect of which are available on www.icicibank.com.

Investments in securities market are subject to market risks. Read all the related documents carefully before investing.

Registration granted by Sebi and certification from NISM in no way guarantee performance of the intermediary or provide any assurance of returns to investors. None of the research recommendations promise or guarantee any assured, minimum or risk-free return to the investors.

Name of the Compliance officer (Research Analyst): Mr. Atul Agrawal
Contact number: 022-40701000 E-mail Address: complianceofficer@icicisecurities.com

For any queries or grievances: Mr. Prabodh Avadhoot Email address: headservicequality@icicidirect.com Contact Number: 18601231122

ICICI Securities is one of the leading merchant bankers/ underwriters of securities and participate in virtually all securities trading markets in India. We and our associates might have investment banking and other business relationship with a significant percentage of companies covered by our Investment Research Department. ICICI Securities and its analysts, persons reporting to analysts and their relatives are generally prohibited from maintaining a financial interest in the securities or derivatives of any companies that the analysts cover.

Recommendation in reports based on technical and derivative analysis centre on studying charts of a stock's price movement, outstanding positions, trading volume etc as opposed to focusing on a company's fundamentals and, as such, may not match with the recommendation in fundamental reports. Investors may visit icicidirect.com to view the Fundamental and Technical Research Reports.

Our proprietary trading and investment businesses may make investment decisions that are inconsistent with the recommendations expressed herein.

The information and opinions in this report have been prepared by ICICI Securities and are subject to change without any notice. The report and information contained herein is strictly confidential and meant solely for the selected recipient and may not be altered in any way, transmitted to, copied or distributed, in part or in whole, to any other person or to the media or reproduced in any form, without prior written consent of ICICI Securities. While we would endeavour to update the information herein on a reasonable basis, ICICI Securities is under no obligation to update or keep the information current. Also, there may be regulatory, compliance or other reasons that may prevent ICICI Securities from doing so. Non-rated securities indicate that rating on a particular security has been suspended temporarily and such suspension is in compliance with applicable regulations and/or ICICI Securities policies, in circumstances where ICICI Securities might be acting in an advisory capacity to this company, or in certain other circumstances.

This report is based on information obtained from public sources and sources believed to be reliable, but no independent verification has been made nor is its accuracy or completeness guaranteed. This report and information herein is solely for informational purpose and shall not be used or considered as an offer document or solicitation of offer to buy or sell or subscribe for securities or other financial instruments. Though disseminated to all the customers simultaneously, not all customers may receive this report as a seme time. ICICI Securities will not treat recipients as customers by virtue of their receiving this report. Nothing in this report constitutes investment, legal, accounting and tax advice or a representation that any investments or strategy is suitable or propriate to your specific circumstances. The securities discussed and opinions expressed in this report may not be suitable for all investors, who must make their own investment deicisions, based on their own investment objectives, financial positions and needs of specific recipient. This may not be taken in substitution for the exercise of independent judgment by any recipient. The recipient should independently evaluate the investment risks. The value and return on investment may vary because of changes in interest rates, foreign exchange rates or any other reason. ICICI Securities accepts no liabilities whatsoever for any loss or damage of any kind arising out of the use of this report. Past performance is not necessarily a guide to future performance. Investors are advised to see Risk Disclosure Document to understand the risks associated before investing in the securities markets. Actual results may differ materially from those set forth in projections. Forward-looking statements are not predictions and may be subject to change without notice.

ICICI Securities or its associates might have managed or co-managed public offering of securities for the subject company or might have been mandated by the subject company for any other assignment in the past twelve months.

ICICI Securities or its associates might have received any compensation from the companies mentioned in the report during the period preceding twelve months from the date of this report for services in respect of managing or co-managing public offerings, corporate finance, investment banking or merchant banking, brokerage services or other advisory service in a merger or specific transaction.

ICICI Securities or its associates might have received any compensation for products or services other than investment banking or merchant banking or brokerage services from the companies mentioned in the report in the past twelve months.

ICICI Securities encourages independence in research report preparation and strives to minimize conflict in preparation of research report. ICICI Securities or its analysts did not receive any compensation or other benefits from the companies mentioned in the report or third party in connection with preparation of the research report. Accordingly, neither ICICI Securities nor Research Analysts and their relatives have any material conflict of interest at the time of publication of this report.

Compensation of our Research Analysts is not based on any specific merchant banking, investment banking or brokerage service transactions.

ICICI Securities or its subsidiaries collectively or Research Analysts or their relatives do not own 1% or more of the equity securities of the Company mentioned in the report as of the last day of the month preceding the publication of the research report.

Disclaimer



Since associates of ICICI Securities and ICICI Securities as an entity are engaged in various financial service businesses, they might have financial interests or actual/ beneficial ownership of one percent or more or other material conflict of interest in various companies including the subject company/companies mentioned in this report.

ICICI Securities may have issued other reports that are inconsistent with and reach different conclusion from the information presented in this report.

Neither the Research Analysts nor ICICI Securities have been engaged in market making activity for the companies mentioned in the report.

We submit that no material disciplinary action has been taken on ICICI Securities by any Regulatory Authority impacting Equity Research Analysis activities.

This report is not directed or intended for distribution to, or use by, any person or entity who is a citizen or resident of or located in any locality, state, country or other jurisdiction, where such distribution, publication, availability or use would be contrary to law, regulation or which would subject ICICI Securities and affiliates to any registration or licensing requirement within such jurisdiction. The securities described herein may or may not be eligible for sale in all jurisdictions or to certain category of investors. Persons in whose possession this document may come are required to inform themselves of and to observe such restriction.